

Report Date: November 2017

Data Source: National Bureau of Statistics



Contents

Executive Summary	1
Average Transport Fare Across States	
-States Bus Journey Within City, Per Drop Constant Route	2
-States Bus Journey Intercity, State Route, Charge per person	3
-Air Fare Charge for Specified Routes Single Journey	4
-Journey by Motorcycle (Okada) Per Drop	5
-Waterway Passenger Transport	
Average Transport Fare by Categories - All States	
Abia	7
Abuja	
Adamawa	
Akwa Ibom	10
Anambra	
Bauchi	12
Bayelsa	13
Benue	
Borno	
Cross River	
Delta	
Ebonyi	
Edo	
Ekiti	20
Enugu	
Gombe	
lmo	23
Jigawa	
Kaduna	
Kano	
Katsina	
Kebbi	28
Kogi	29
Kwara	
Lagos	
Nassarawa Nigor	
Niger	
Ogun	
Ondo Osun	
Oyo	
Plateau	
Rivers	
Sokoto	
Taraba	
Yobe	
Zamfara	
Methodology	4.4
Methodology	44
Acknowledgment and Contact	45

Executive Summary

The transport fare watch report for October 2017 covers the following categories namely bus journey within the city per drop constant route; bus journey intercity, state route, charge per person; air fare charge for specified routes single journey; journey by motorcycle (okada) per drop; and water way passenger transport.

Average fare paid by commuters for bus journey within the city decreased by 1.41% month-on-month and increased by 27.08% year-on-year to N128.54 in October 2017 from N130.38 in September 2017.

States with highest bus journey fare within city in October 2017 were Cross River (N246.43), Abuja FCT (N235.86) & Ekiti (N202.50) while States with lowest bus journey fare within city in October 2017 were Ogun (N64.55), Borno (N70.00) & Katsina (N68.50).

Average fare paid by commuters for bus journey intercity decreased by 2.97% month-on-month and increased by 13.00% year-on-year to N1,474.90 in October 2017 from N1,520.12 in September 2017.

States with highest bus journey fare intercity in October 2017 were Abuja (N4,650.00), Adamawa (N2,500.00) & Lagos (N2,304.87) while States with lowest bus journey fare within city in October 2017 were Bayelsa (N1,000.00), Kano (N881.82) & Katsina (N911.11).

Average fare paid by air passengers for specified routes single journey increased by 0.42% month-on-month and by 27.61% year-on-year to N32,520.66 in October 2017 from N32,384.40 in September 2017.

States with highest air fare in October 2017 were Abuja FCT (N45,000.00), Jigawa (N40,550.00) & Edo (N39,500.00) while States with lowest air fare in October 2017 were Katsina (N24,000.00), Kogi (N25,078.57) & Osun (N27,500.00).

Average fare paid by commuters for journey by motorcycle per drop decreased by 4.56% month-on-month and increased by 4.52% year-on-year to N95.50 in October 2017 from N100.06 in September 2017.

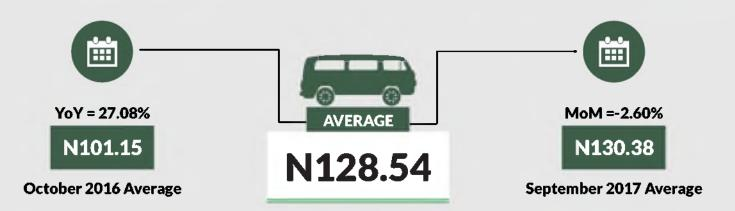
States with highest journey fare by motorcycle per drop in October 2017 were Rivers (N170.25), Edo (N160.00) & Bayelsa (N160.40) while states with lowest journey fare by motorcycle per drop in October 2017 were Ekiti (N50.74), Katsina (N51.55) & Niger (N50.11).

Average fare paid by passengers for water way passenger transport decreased by 3.72% month-on-month and 5.40% year-on-year to N582.20 in October 2017 from N604.72 in September 2017.

States with highest fare by water way passenger transport in October 2017 were Bayelsa (N2,000.00), Rivers (N1,750.00) & Delta (N1,425.00) while states with lowest fare by water way passenger transport in October 2017 were Kebbi (N245.00), Gombe (N175.55) & Borno (N150.00).

Average Transport Fare Across States
-Bus Journey Within City, Per Drop Constant Route



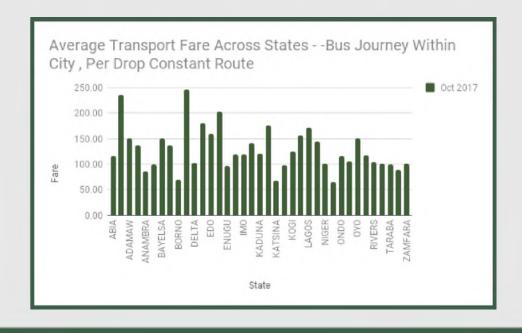


STATES WITH THE HIGHEST AVERAGE PRICES IN OCTOBER 2017

	Oct-17	YoY	МоМ
CROSS RIVER	N246.43	17.46%	-3.57%
ABUJA FCT	N235.86	26.99%	-1.72%
EKITI	N202.50	96.57%	-0.56%

PRICES IN OCTOBER 2017

	Oct-17	YoY	МоМ
BORNO	N70.00	35.43%	2.27%
KATSINA	N68.50	-39.49%	-1.86%
OGUN	64.55	-52.19%	-0.31%



Average Transport Fare Across States
-Bus Journey Intercity, State Route, Charge Per Person

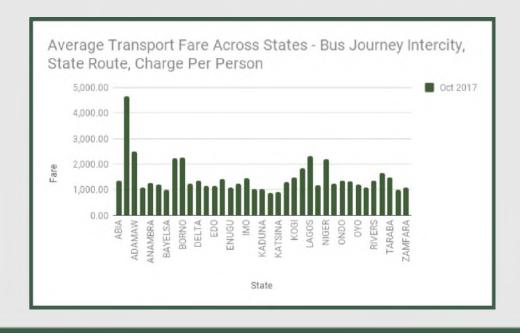




STATES WITH THE HIGHEST AVERAGE PRICES IN OCTOBER 2017

	Oct-17	YoY	МоМ
ABUJA FCT	N4,650.00	1.80%	-4.12%
ADAMAWA	N2,500.00	72.41%	-9.10%
LAGOS	N2,304.87	26.68%	-0.12%

	Oct-17	YoY	MoM
BAYELSA	N1,000.00	24.67%	-9.09%
KATSINA	N911.11	14.30%	-7.70%
KANO	N881.82	12.54%	-11.60%



Average Transport Fare Across States
-Air Fare Charge For Specified Routes Single Journey





STATES WITH THE HIGHEST AVERAGE PRICES IN OCTOBER 2017

Oct-17 YoY MoM

ABUJA FCT N45000.00 77.41% 0.00%

JIGAWA N40550.00 ---- 0.12%


EDO N39500.00 57.67% 1.28%

	Oct-17	YoY	МоМ
OSUN	N27500.00		1.40%
KOGI	N25078.57		1.12%
KATSINA	N24000.00	28.20%	-2.04%



Average Transport Fare Across States -Journey by Motorcycle (Okada) Per Drop





STATES WITH THE HIGHEST AVERAGE PRICES IN OCTOBER 2017

Oct-17 YoY MoM

RIVERS N170.25 13.26% -2.01%

BAYELSA N160.40 184.82% -1.29%


EDO N160.00 23.08% -5.26%

	Oct-17	YoY	MoM
KATSINA	N51.55	-13.61%	-2.88%
EKITI	N50.74	-22.38%	-8.30%
NIGER	N50.11	-25.78%	1.97%



Average Transport Fare Across States - Waterway Passenger Transport

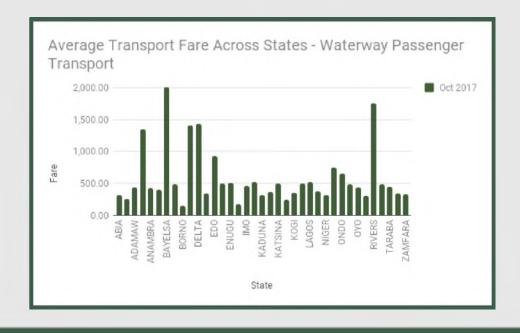




STATES WITH THE HIGHEST AVERAGE PRICES IN OCTOBER 2017

	Oct-17	YoY	MoM
BAYELSA	N2000.00	315.48%	-8.57%
RIVERS	N1750.00	1.31%	-2.78%
DELTA	N1425.00	-5.83%	-2.21%

	Oct-17	YoY	МоМ
KEBBI	N245.00	5.44%	-2.00%
GOMBE	N175.55	17.03%	-2.47%
BORNO	N150.00	35.94%	-0.87%



Average Transport Fare by Categories -Abia State



OCTOBER 2017



BUS JOURNEY WITHIN CITY, PER DROP CONSTANT ROUTE

N116.25



BUS JOURNEY
INTERCITY,
STATE ROUTE,
CHARGE PER PERSON

N1,362.50



AIR FARE CHARGE FOR SPECIFIED ROUTES SINGLE JOURNEY

N34,700.00



JOURNEY BY MOTORCYCLE (OKADA) PER DROP

N124.62



WATER TRANSPORT: WATER WAY PASSENGER TRANSPORTATION

N320.00

SEPTEMBER 2017



BUS JOURNEY WITHIN CITY, PER DROP CONSTANT ROUTE

N114.00



BUS JOURNEY INTERCITY, STATE ROUTE, CHARGE PER PERSON

N1,387.50



AIR FARE CHARGE FOR SPECIFIED ROUTES SINGLE JOURNEY

N34,700.00



JOURNEY BY MOTORCYCLE (OKADA) PER DROP

N157.78



WATER TRANSPORT: WATER WAY PASSENGER TRANSPORTATION

N320.00

YoY % & MoM %



BUS JOURNEY WITHIN CITY, PER DROP CONSTANT ROUTE

YoY % = -12.8 MoM % = 0.00



BUS JOURNEY
INTERCITY,
STATE ROUTE,
CHARGE PER PERSON

YoY % = -12.8 MoM % = 0.00



AIR FARE CHARGE FOR SPECIFIED ROUTES SINGLE JOURNEY

YoY % = -12.8 MoM % = 0.00



JOURNEY BY MOTORCYCLE (OKADA) PER DROP

YoY % = -12.8 MoM % = 0.00



WATER TRANSPORT: WATER WAY PASSENGER TRANSPORTATION

YoY % = -12.8

MoM % = 0.00

Average Transport Fare by Categories -Abuja FCT



OCTOBER 2017



BUS JOURNEY WITHIN CITY, PER DROP CONSTANT ROUTE

N235.86



BUS JOURNEY INTERCITY, STATE ROUTE, CHARGE PER PERSON

N4650.00



AIR FARE CHARGE FOR SPECIFIED ROUTES SINGLE JOURNEY

N45000.00



JOURNEY BY MOTORCYCLE (OKADA) PER DROP

N75.00



WATER TRANSPORT: WATER WAY PASSENGER TRANSPORTATION

N250.55

SEPTEMBER 2017



BUS JOURNEY WITHIN CITY, PER DROP CONSTANT ROUTE

N240.00



BUS JOURNEY INTERCITY, STATE ROUTE, CHARGE PER PERSON

N4,850.00



AIR FARE CHARGE FOR SPECIFIED ROUTES SINGLE JOURNEY

N45,000.00



JOURNEY BY MOTORCYCLE (OKADA) PER DROP

N83.50



WATER TRANSPORT: WATER WAY PASSENGER TRANSPORTATION

N251.65

YoY % & MoM %



BUS JOURNEY WITHIN CITY, PER DROP CONSTANT ROUTE

YoY % = 26.99 MoM % = -1.72



BUS JOURNEY
INTERCITY,
STATE ROUTE,
CHARGE PER PERSON

YoY % = 1.80 MoM % = -4.12



AIR FARE CHARGE FOR SPECIFIED ROUTES SINGLE JOURNEY

YoY % = 77.41 MoM % = 0.00



JOURNEY BY MOTORCYCLE (OKADA) PER DROP

YoY % = -6.98 MoM % = -10.18



WATER TRANSPORT: WATER WAY PASSENGER TRANSPORTATION

YoY % = 67.03

MoM % = -0.44

Average Transport Fare by Categories -Adamawa State



OCTOBER 2017



BUS JOURNEY WITHIN CITY, PER DROP CONSTANT ROUTE

N150.00



BUS JOURNEY INTERCITY, STATE ROUTE, CHARGE PER PERSON

N2,500.00



AIR FARE CHARGE FOR SPECIFIED ROUTES SINGLE JOURNEY

N37,500.00



JOURNEY BY MOTORCYCLE (OKADA) PER DROP

N70.00



WATER TRANSPORT: WATER WAY PASSENGER TRANSPORTATION

N430.00

SEPTEMBER 2017



BUS JOURNEY WITHIN CITY, PER DROP CONSTANT ROUTE

N150.75



BUS JOURNEY INTERCITY, STATE ROUTE, CHARGE PER PERSON

N2,750.32



AIR FARE CHARGE FOR SPECIFIED ROUTES SINGLE JOURNEY

N37,000.00



JOURNEY BY MOTORCYCLE (OKADA) PER DROP

N71.00



WATER TRANSPORT: WATER WAY PASSENGER TRANSPORTATION

N433.20

YoY % & MoM %



BUS JOURNEY WITHIN CITY, PER DROP CONSTANT ROUTE

YoY % = 62.58 MoM % = -0.50



BUS JOURNEY INTERCITY, STATE ROUTE, CHARGE PER PERSON

> YoY % = 72.41 MoM % =-9.10



AIR FARE CHARGE FOR SPECIFIED ROUTES SINGLE JOURNEY

YoY % = 25.12 MoM % = 1.35



JOURNEY BY MOTORCYCLE (OKADA) PER DROP

YoY % = 0.00 MoM % = -1.41



WATER TRANSPORT: WATER WAY PASSENGER TRANSPORTATION

YoY % = -10.94

MoM % = -0.74

Average Transport Fare by Categories -Akwa Ibom State



OCTOBER 2017



BUS JOURNEY WITHIN CITY, PER DROP CONSTANT ROUTE

N136.67



BUS JOURNEY INTERCITY, STATE ROUTE, CHARGE PER PERSON

N1,078.57



AIR FARE CHARGE FOR SPECIFIED ROUTES SINGLE JOURNEY

N37000.00



JOURNEY BY MOTORCYCLE (OKADA) PER DROP

N153.64



WATER TRANSPORT: WATER WAY PASSENGER TRANSPORTATION

N1350.00

SEPTEMBER 2017



BUS JOURNEY WITHIN CITY, PER DROP CONSTANT ROUTE

N143.33



BUS JOURNEY INTERCITY, STATE ROUTE, CHARGE PER PERSON

N1091.25



AIR FARE CHARGE FOR SPECIFIED ROUTES SINGLE JOURNEY

N35000.00



JOURNEY BY MOTORCYCLE (OKADA) PER DROP

N158.89



WATER TRANSPORT: WATER WAY PASSENGER TRANSPORTATION

N1450.00

YoY % & MoM %



BUS JOURNEY WITHIN CITY, PER DROP CONSTANT ROUTE

YoY % = 19.87 MoM % =-4.65



BUS JOURNEY INTERCITY, STATE ROUTE, CHARGE PER PERSON

YoY % = 50.16 MoM % = -1.16



AIR FARE CHARGE FOR SPECIFIED ROUTES SINGLE JOURNEY

YoY % = 40.12 MoM % = 5.71



JOURNEY BY MOTORCYCLE (OKADA) PER DROP

YoY % =-17.92 MoM % = -3.31



WATER TRANSPORT: WATER WAY PASSENGER TRANSPORTATION

YoY % = 28.96 MoM % = -6.90

Average Transport Fare by Categories -Anambra State



OCTOBER 2017



BUS JOURNEY WITHIN CITY, PER DROP CONSTANT ROUTE

N85.88



BUS JOURNEY INTERCITY, STATE ROUTE, CHARGE PER PERSON

N1,268.00



AIR FARE CHARGE FOR SPECIFIED ROUTES SINGLE JOURNEY

N31,000.00



JOURNEY BY MOTORCYCLE (OKADA) PER DROP

N90.71



WATER TRANSPORT: WATER WAY PASSENGER TRANSPORTATION

N420.00

SEPTEMBER 2017



BUS JOURNEY WITHIN CITY, PER DROP CONSTANT ROUTE

N89.78



BUS JOURNEY INTERCITY, STATE ROUTE, CHARGE PER PERSON

N1,227.50



AIR FARE CHARGE FOR SPECIFIED ROUTES SINGLE JOURNEY

N30,092.67



JOURNEY BY MOTORCYCLE (OKADA) PER DROP

N101.00



WATER TRANSPORT: WATER WAY PASSENGER TRANSPORTATION

N425.00

YoY % & MoM %



BUS JOURNEY WITHIN CITY, PER DROP CONSTANT ROUTE

YoY % = 4.54 MoM % = -4.34



BUS JOURNEY
INTERCITY,
STATE ROUTE,
CHARGE PER PERSON

YoY % = 56.23 MoM % = 3.30



AIR FARE CHARGE FOR SPECIFIED ROUTES SINGLE JOURNEY

YoY % = 20.29 MoM % = 3.02



JOURNEY BY MOTORCYCLE (OKADA) PER DROP

YoY % = -9.40 MoM % = -10.18



WATER TRANSPORT: WATER WAY PASSENGER TRANSPORTATION

YoY % = -12.75

MoM % = -1.18

Average Transport Fare by Categories -Bauchi State



OCTOBER 2017



BUS JOURNEY WITHIN CITY, PER DROP CONSTANT ROUTE

N100.00



BUS JOURNEY INTERCITY, STATE ROUTE, CHARGE PER PERSON

N1,200.00



AIR FARE CHARGE FOR SPECIFIED ROUTES SINGLE JOURNEY

N35,000.00



JOURNEY BY MOTORCYCLE (OKADA) PER DROP

N66.67



WATER TRANSPORT: WATER WAY PASSENGER TRANSPORTATION

N400.75

SEPTEMBER 2017



BUS JOURNEY WITHIN CITY, PER DROP CONSTANT ROUTE

N100.00



BUS JOURNEY INTERCITY, STATE ROUTE, CHARGE PER PERSON

N1,250.78



AIR FARE CHARGE FOR SPECIFIED ROUTES SINGLE JOURNEY

N34,000.00



JOURNEY BY MOTORCYCLE (OKADA) PER DROP

N68.57



WATER TRANSPORT: WATER WAY PASSENGER TRANSPORTATION

N402.50

YoY % & MoM %



BUS JOURNEY WITHIN CITY, PER DROP CONSTANT ROUTE

YoY % = 33.33 MoM % = 0.00



BUS JOURNEY
INTERCITY,
STATE ROUTE,
CHARGE PER PERSON

YoY % = 49.61 MoM <u>% = -4.06</u>



AIR FARE CHARGE FOR SPECIFIED ROUTES SINGLE JOURNEY

YoY % = 38.27 MoM % = 2.94



JOURNEY BY MOTORCYCLE (OKADA) PER DROP

YoY % = 18.38 MoM % = -2.78



WATER TRANSPORT: WATER WAY PASSENGER TRANSPORTATION

YoY % = -16.75

MoM % = -0.43

Average Transport Fare by Categories -Bayelsa State



OCTOBER 2017



BUS JOURNEY WITHIN CITY, PER DROP CONSTANT ROUTE

N150.00



BUS JOURNEY INTERCITY, STATE ROUTE, CHARGE PER PERSON

N1,000.00



AIR FARE CHARGE FOR SPECIFIED ROUTES SINGLE JOURNEY

N32,000.00



JOURNEY BY MOTORCYCLE (OKADA) PER DROP

N160.40



WATER TRANSPORT: WATER WAY PASSENGER TRANSPORTATION

N2,000.00

SEPTEMBER 2017



BUS JOURNEY WITHIN CITY, PER DROP CONSTANT ROUTE

N152.50



BUS JOURNEY INTERCITY, STATE ROUTE, CHARGE PER PERSON

N1,100.00



AIR FARE CHARGE FOR SPECIFIED ROUTES SINGLE JOURNEY

N32,000.00



JOURNEY BY MOTORCYCLE (OKADA) PER DROP

N162.50



WATER TRANSPORT: WATER WAY PASSENGER TRANSPORTATION

N2,187.50

YoY % & MoM %



BUS JOURNEY WITHIN CITY, PER DROP CONSTANT ROUTE

YoY % = 15.16 MoM % = -1.64



BUS JOURNEY
INTERCITY,
STATE ROUTE,
CHARGE PER PERSON

YoY % = -19.92 MoM % = -9.09



AIR FARE CHARGE FOR SPECIFIED ROUTES SINGLE JOURNEY

YoY % =24.79 MoM % = 0.00



JOURNEY BY MOTORCYCLE (OKADA) PER DROP

YoY % = 33.67 MoM % = -1.29



WATER TRANSPORT: WATER WAY PASSENGER TRANSPORTATION

YoY % = 1.77 MoM % = -8.57

Average Transport Fare by Categories -Benue State



OCTOBER 2017



BUS JOURNEY WITHIN CITY, PER DROP CONSTANT ROUTE

N136.67



BUS JOURNEY INTERCITY, STATE ROUTE, CHARGE PER PERSON

N2,220.00



AIR FARE CHARGE FOR SPECIFIED ROUTES SINGLE JOURNEY

N30,850.00



JOURNEY BY MOTORCYCLE (OKADA) PER DROP

N85.50



WATER TRANSPORT: WATER WAY PASSENGER TRANSPORTATION

N485.00

SEPTEMBER 2017



BUS JOURNEY WITHIN CITY, PER DROP CONSTANT ROUTE

N149.50



BUS JOURNEY INTERCITY, STATE ROUTE, CHARGE PER PERSON

N2,235.71



AIR FARE CHARGE FOR SPECIFIED ROUTES SINGLE JOURNEY

N30,800.00



JOURNEY BY MOTORCYCLE (OKADA) PER DROP

N96.67



WATER TRANSPORT: WATER WAY PASSENGER TRANSPORTATION

N510.00

YoY % & MoM %



BUS JOURNEY WITHIN CITY, PER DROP CONSTANT ROUTE

YoY % = 34.58 MoM % = -8.58



BUS JOURNEY
INTERCITY,
STATE ROUTE,
CHARGE PER PERSON

YoY % = 41.27 MoM % = -0.70



AIR FARE CHARGE FOR SPECIFIED ROUTES SINGLE JOURNEY

YoY % = 7.23 MoM % = 0.16



JOURNEY BY MOTORCYCLE (OKADA) PER DROP

YoY % = -27.27 MoM % = -11.55



WATER TRANSPORT: WATER WAY PASSENGER TRANSPORTATION

YoY % = 23.60

MoM % = -4.90

Average Transport Fare by Categories -Borno State



OCTOBER 2017



BUS JOURNEY WITHIN CITY, PER DROP CONSTANT ROUTE

N70.00



BUS JOURNEY
INTERCITY,
STATE ROUTE,
CHARGE PER PERSON

N2,244.62



AIR FARE CHARGE FOR SPECIFIED ROUTES SINGLE JOURNEY

N35,400.00



JOURNEY BY MOTORCYCLE (OKADA) PER DROP

N60.00



WATER TRANSPORT: WATER WAY PASSENGER TRANSPORTATION

N150.00

SEPTEMBER 2017



BUS JOURNEY WITHIN CITY, PER DROP CONSTANT ROUTE

N68.44



BUS JOURNEY INTERCITY, STATE ROUTE, CHARGE PER PERSON

N2,300.00



AIR FARE CHARGE FOR SPECIFIED ROUTES SINGLE JOURNEY

N35,550.00



JOURNEY BY MOTORCYCLE (OKADA) PER DROP

N68.00



WATER TRANSPORT: WATER WAY PASSENGER TRANSPORTATION

N151.32

YoY % & MoM %



BUS JOURNEY WITHIN CITY, PER DROP CONSTANT ROUTE

YoY % = 35.43 MoM % = 2.27



BUS JOURNEY
INTERCITY,
STATE ROUTE,
CHARGE PER PERSON

YoY % = 49.64 MoM % = -2.41



AIR FARE CHARGE FOR SPECIFIED ROUTES SINGLE JOURNEY

YoY % = 20.78 MoM % = -0.42



JOURNEY BY MOTORCYCLE (OKADA) PER DROP

YoY % = 0.07 MoM % = -11.76



WATER TRANSPORT: WATER WAY PASSENGER TRANSPORTATION

YoY % = 35.94

MoM % = -0.87

Average Transport Fare by Categories -Cross River State



OCTOBER 2017



BUS JOURNEY WITHIN CITY, PER DROP CONSTANT ROUTE

N246.43



BUS JOURNEY INTERCITY, STATE ROUTE, CHARGE PER PERSON

N1,247.62



AIR FARE CHARGE FOR SPECIFIED ROUTES SINGLE JOURNEY

N36,000.00



JOURNEY BY MOTORCYCLE (OKADA) PER DROP

N144.21



WATER TRANSPORT: WATER WAY PASSENGER TRANSPORTATION

N1,410.00

SEPTEMBER 2017



BUS JOURNEY WITHIN CITY, PER DROP CONSTANT ROUTE

N255.56



BUS JOURNEY INTERCITY, STATE ROUTE, CHARGE PER PERSON

N1,366.67



AIR FARE CHARGE FOR SPECIFIED ROUTES SINGLE JOURNEY

N35,500.00



JOURNEY BY MOTORCYCLE (OKADA) PER DROP

N157.14



WATER TRANSPORT: WATER WAY PASSENGER TRANSPORTATION

N1,560.00

YoY % & MoM %



BUS JOURNEY WITHIN CITY, PER DROP CONSTANT ROUTE

YoY % = 17.46 MoM % = -3.57



BUS JOURNEY
INTERCITY,
STATE ROUTE,
CHARGE PER PERSON

YoY % = -5.32 MoM % = -8.71



AIR FARE CHARGE FOR SPECIFIED ROUTES SINGLE JOURNEY

YoY % = 43.56 MoM % = 1.41



JOURNEY BY MOTORCYCLE (OKADA) PER DROP

YoY % = 28.57 MoM % = -8.23



WATER TRANSPORT: WATER WAY PASSENGER TRANSPORTATION

YoY % = -14.97

MoM % = -9.62

Average Transport Fare by Categories -Delta State



OCTOBER 2017



BUS JOURNEY WITHIN CITY, PER DROP CONSTANT ROUTE

N102.17



BUS JOURNEY
INTERCITY,
STATE ROUTE,
CHARGE PER PERSON

N1,371.43



AIR FARE CHARGE FOR SPECIFIED ROUTES SINGLE JOURNEY

N37,000.00



JOURNEY BY MOTORCYCLE (OKADA) PER DROP

N66.15



WATER TRANSPORT: WATER WAY PASSENGER TRANSPORTATION

N1,425.00

SEPTEMBER 2017



BUS JOURNEY WITHIN CITY, PER DROP CONSTANT ROUTE

N103.33



BUS JOURNEY INTERCITY, STATE ROUTE, CHARGE PER PERSON

N1,398.38



AIR FARE CHARGE FOR SPECIFIED ROUTES SINGLE JOURNEY

N37,800.00



JOURNEY BY MOTORCYCLE (OKADA) PER DROP

N75.00



WATER TRANSPORT: WATER WAY PASSENGER TRANSPORTATION

N1,457.14

YoY % & MoM %



BUS JOURNEY WITHIN CITY, PER DROP CONSTANT ROUTE

YoY % = -31.58

MoM % = -1.13



BUS JOURNEY INTERCITY, STATE ROUTE, CHARGE PER PERSON

YoY % = 68.79 MoM % = -1.93



AIR FARE CHARGE FOR SPECIFIED ROUTES SINGLE JOURNEY

YoY % = 20.21 MoM % = -2.12



JOURNEY BY MOTORCYCLE (OKADA) PER DROP

YoY % = -26.84 MoM % = -11.79



WATER TRANSPORT: WATER WAY PASSENGER TRANSPORTATION

YoY % = -5.83

MoM % = -2.21

Average Transport Fare by Categories -Ebonyi State



OCTOBER 2017



BUS JOURNEY WITHIN CITY, PER DROP CONSTANT ROUTE

N180.00



BUS JOURNEY
INTERCITY,
STATE ROUTE,
CHARGE PER PERSON

N1.142.86



AIR FARE CHARGE FOR SPECIFIED ROUTES SINGLE JOURNEY

N32,500.00



JOURNEY BY MOTORCYCLE (OKADA) PER DROP

N120.00



WATER TRANSPORT: WATER WAY PASSENGER TRANSPORTATION

N340.00

SEPTEMBER 2017



BUS JOURNEY WITHIN CITY, PER DROP CONSTANT ROUTE

N180.00



BUS JOURNEY INTERCITY, STATE ROUTE, CHARGE PER PERSON

N1,180.00



AIR FARE CHARGE FOR SPECIFIED ROUTES SINGLE JOURNEY

N32,500.00



JOURNEY BY MOTORCYCLE (OKADA) PER DROP

N125.43



WATER TRANSPORT: WATER WAY PASSENGER TRANSPORTATION

N341.02

YoY % & MoM %



BUS JOURNEY WITHIN CITY, PER DROP CONSTANT ROUTE

YoY % = 70.70 MoM % = 0.00



BUS JOURNEY
INTERCITY,
STATE ROUTE,
CHARGE PER PERSON

YoY % = 57.53 MoM % = -3.15



AIR FARE CHARGE FOR SPECIFIED ROUTES SINGLE JOURNEY

YoY % = 1175.07 MoM % = 0.00



JOURNEY BY MOTORCYCLE (OKADA) PER DROP

YoY % = 12.12 MoM % = -4.33



WATER TRANSPORT: WATER WAY PASSENGER TRANSPORTATION

YoY % = -9.35 MoM % = -0.30

Average Transport Fare by Categories -Edo State



OCTOBER 2017



BUS JOURNEY WITHIN CITY, PER DROP CONSTANT ROUTE

N160.00



BUS JOURNEY INTERCITY, STATE ROUTE, CHARGE PER PERSON

N1,156.25



AIR FARE CHARGE FOR SPECIFIED ROUTES SINGLE JOURNEY

N39,500.00



JOURNEY BY MOTORCYCLE (OKADA) PER DROP

N160.00



WATER TRANSPORT: WATER WAY PASSENGER TRANSPORTATION

N925.00

SEPTEMBER 2017



BUS JOURNEY WITHIN CITY, PER DROP CONSTANT ROUTE

N175.00



BUS JOURNEY INTERCITY, STATE ROUTE, CHARGE PER PERSON

N1,167.14



AIR FARE CHARGE FOR SPECIFIED ROUTES SINGLE JOURNEY

N39,000.00



JOURNEY BY MOTORCYCLE (OKADA) PER DROP

N168.89



WATER TRANSPORT: WATER WAY PASSENGER TRANSPORTATION

N933.15

YoY % & MoM %



BUS JOURNEY WITHIN CITY, PER DROP CONSTANT ROUTE

YoY % = 33.33 MoM % = -8.57



BUS JOURNEY
INTERCITY,
STATE ROUTE,
CHARGE PER PERSON

YoY % = -2.72 MoM % =-0.93



AIR FARE CHARGE FOR SPECIFIED ROUTES SINGLE JOURNEY

YoY % = 57.67 MoM % = 1.28



JOURNEY BY MOTORCYCLE (OKADA) PER DROP

YoY % = 23.08 MoM % = -5.26



WATER TRANSPORT: WATER WAY PASSENGER TRANSPORTATION

YoY % = 35.76 MoM % = -0.87

Average Transport Fare by Categories -Ekiti State



OCTOBER 2017



BUS JOURNEY WITHIN CITY, PER DROP CONSTANT ROUTE

N202.50



BUS JOURNEY INTERCITY, STATE ROUTE, CHARGE PER PERSON

N1,425.00



AIR FARE CHARGE FOR SPECIFIED ROUTES SINGLE JOURNEY

N27,554.71



JOURNEY BY MOTORCYCLE (OKADA) PER DROP

N50.74



WATER TRANSPORT: WATER WAY PASSENGER TRANSPORTATION

N500.00

SEPTEMBER 2017



BUS JOURNEY WITHIN CITY, PER DROP CONSTANT ROUTE

N203.64



BUS JOURNEY INTERCITY, STATE ROUTE, CHARGE PER PERSON

N1,470.89



AIR FARE CHARGE FOR SPECIFIED ROUTES SINGLE JOURNEY

N27,400.00



JOURNEY BY MOTORCYCLE (OKADA) PER DROP

N55.33



WATER TRANSPORT: WATER WAY PASSENGER TRANSPORTATION

N502.00

YoY % & MoM %



BUS JOURNEY WITHIN CITY, PER DROP CONSTANT ROUTE

YoY % = 96.57 MoM % = -0.56



BUS JOURNEY
INTERCITY,
STATE ROUTE,
CHARGE PER PERSON

YoY % = -5.80 MoM % =-3.12



AIR FARE CHARGE FOR SPECIFIED ROUTES SINGLE JOURNEY

YoY % = 21.01 MoM % = 0.56



JOURNEY BY MOTORCYCLE (OKADA) PER DROP

YoY % = -22.38 MoM % = -8.30



WATER TRANSPORT: WATER WAY PASSENGER TRANSPORTATION

YoY % = 3.87

MoM % = -0.40

Average Transport Fare by Categories -Enugu State



OCTOBER 2017



BUS JOURNEY WITHIN CITY, PER DROP CONSTANT ROUTE

N96.52



BUS JOURNEY
INTERCITY,
STATE ROUTE,
CHARGE PER PERSON

N1,086.11



AIR FARE CHARGE FOR SPECIFIED ROUTES SINGLE JOURNEY

N34,500.00



JOURNEY BY MOTORCYCLE (OKADA) PER DROP

N136.50



WATER TRANSPORT: WATER WAY PASSENGER TRANSPORTATION

N510.55

SEPTEMBER 2017



BUS JOURNEY WITHIN CITY, PER DROP CONSTANT ROUTE

N78.42



BUS JOURNEY INTERCITY, STATE ROUTE, CHARGE PER PERSON

N1,180.00



AIR FARE CHARGE FOR SPECIFIED ROUTES SINGLE JOURNEY

N34,000.00



JOURNEY BY MOTORCYCLE (OKADA) PER DROP

N136.32



WATER TRANSPORT: WATER WAY PASSENGER TRANSPORTATION

N520.60

YoY % & MoM %



BUS JOURNEY WITHIN CITY, PER DROP CONSTANT ROUTE

YoY % = 19.23 MoM % = 23.08



BUS JOURNEY
INTERCITY,
STATE ROUTE,
CHARGE PER PERSON

YoY % = 8.60 MoM % =-7.96



AIR FARE CHARGE FOR SPECIFIED ROUTES SINGLE JOURNEY

YoY % = 58.01 MoM % = 1.47



JOURNEY BY MOTORCYCLE (OKADA) PER DROP

YoY % = 7.81 MoM % = 0.14



WATER TRANSPORT: WATER WAY PASSENGER TRANSPORTATION

YoY % = 6.06

MoM % = -1.93

Average Transport Fare by Categories -Gombe State



OCTOBER 2017



BUS JOURNEY WITHIN CITY, PER DROP CONSTANT ROUTE

N118.57



BUS JOURNEY INTERCITY, STATE ROUTE, CHARGE PER PERSON

N1.244.44



AIR FARE CHARGE FOR SPECIFIED ROUTES SINGLE JOURNEY

N34,000.00



JOURNEY BY MOTORCYCLE (OKADA) PER DROP

N76.36



WATER TRANSPORT: WATER WAY PASSENGER TRANSPORTATION

N175.55

SEPTEMBER 2017



BUS JOURNEY WITHIN CITY, PER DROP CONSTANT ROUTE

N119.00



BUS JOURNEY INTERCITY, STATE ROUTE, CHARGE PER PERSON

N1,280.00



AIR FARE CHARGE FOR SPECIFIED ROUTES SINGLE JOURNEY

N32,500.00



JOURNEY BY MOTORCYCLE (OKADA) PER DROP

N81.11



WATER TRANSPORT: WATER WAY PASSENGER TRANSPORTATION

N180.00

YoY % & MoM %



BUS JOURNEY WITHIN CITY, PER DROP CONSTANT ROUTE

YoY % = 75.28 MoM % = -0.36



BUS JOURNEY
INTERCITY,
STATE ROUTE,
CHARGE PER PERSON

YoY % = 3.66 MoM % = -2.78



AIR FARE CHARGE FOR SPECIFIED ROUTES SINGLE JOURNEY

YoY % = 5.58 MoM % = 4.62



JOURNEY BY MOTORCYCLE (OKADA) PER DROP

YoY % = -4.83 MoM % = -5.85



WATER TRANSPORT: WATER WAY PASSENGER TRANSPORTATION

YoY % = 17.03

MoM % = -2.47

Average Transport Fare by Categories -Imo State



OCTOBER 2017



BUS JOURNEY WITHIN CITY, PER DROP CONSTANT ROUTE

N118.75



BUS JOURNEY INTERCITY, STATE ROUTE, CHARGE PER PERSON

N1,440.00



AIR FARE CHARGE FOR SPECIFIED ROUTES SINGLE JOURNEY

N32,501.00



JOURNEY BY MOTORCYCLE (OKADA) PER DROP

N124.12



WATER TRANSPORT: WATER WAY PASSENGER TRANSPORTATION

N455.00

SEPTEMBER 2017



BUS JOURNEY WITHIN CITY, PER DROP CONSTANT ROUTE

N121.58



BUS JOURNEY INTERCITY, STATE ROUTE, CHARGE PER PERSON

N1,461.11



AIR FARE CHARGE FOR SPECIFIED ROUTES SINGLE JOURNEY

N31,700.00



JOURNEY BY MOTORCYCLE (OKADA) PER DROP

N129.52



WATER TRANSPORT: WATER WAY PASSENGER TRANSPORTATION

N475.25

YoY % & MoM %



BUS JOURNEY WITHIN CITY, PER DROP CONSTANT ROUTE

YoY % = 25.05 MoM % = -2.33



BUS JOURNEY
INTERCITY,
STATE ROUTE,
CHARGE PER PERSON

YoY % = 42.64 MoM % = -1.44



AIR FARE CHARGE FOR SPECIFIED ROUTES SINGLE JOURNEY

YoY % = 44.64 MoM % = 2.53



JOURNEY BY MOTORCYCLE (OKADA) PER DROP

YoY % = 2.84 MoM % = -4.17



WATER TRANSPORT: WATER WAY PASSENGER TRANSPORTATION

YoY % = -8.31

MoM% = -4.26

Average Transport Fare by Categories -Jigawa State



OCTOBER 2017



BUS JOURNEY WITHIN CITY, PER DROP CONSTANT ROUTE

N141.67



BUS JOURNEY INTERCITY, STATE ROUTE, CHARGE PER PERSON

N1,028.57



AIR FARE CHARGE FOR SPECIFIED ROUTES SINGLE JOURNEY

N40,550.00



JOURNEY BY MOTORCYCLE (OKADA) PER DROP

N62.67



WATER TRANSPORT: WATER WAY PASSENGER TRANSPORTATION

N520.00

SEPTEMBER 2017



BUS JOURNEY WITHIN CITY, PER DROP CONSTANT ROUTE

N146.20



BUS JOURNEY INTERCITY, STATE ROUTE, CHARGE PER PERSON

N1,050.00



AIR FARE CHARGE FOR SPECIFIED ROUTES SINGLE JOURNEY

N40,500.00



JOURNEY BY MOTORCYCLE (OKADA) PER DROP

N59.11



WATER TRANSPORT: WATER WAY PASSENGER TRANSPORTATION

N550.30

YoY % & MoM %



BUS JOURNEY WITHIN CITY, PER DROP CONSTANT ROUTE

YoY % = 13.97 MoM % = -3.10



BUS JOURNEY
INTERCITY,
STATE ROUTE,
CHARGE PER PERSON

YoY % = 20.81 MoM % = -2.04



AIR FARE CHARGE FOR SPECIFIED ROUTES SINGLE JOURNEY

YoY % = 44.82 MoM % = 0.12



JOURNEY BY MOTORCYCLE (OKADA) PER DROP

YoY % = 0.58 MoM % = 6.02



WATER TRANSPORT: WATER WAY PASSENGER TRANSPORTATION

YoY % = 3.13

MoM % = -5.51

Average Transport Fare by Categories -Kaduna State



OCTOBER 2017



BUS JOURNEY WITHIN CITY, PER DROP CONSTANT ROUTE

N120.00



BUS JOURNEY
INTERCITY,
STATE ROUTE,
CHARGE PER PERSON

N1,025.00



AIR FARE CHARGE FOR SPECIFIED ROUTES SINGLE JOURNEY

N30,000.00



JOURNEY BY MOTORCYCLE (OKADA) PER DROP

N76.36



WATER TRANSPORT: WATER WAY PASSENGER TRANSPORTATION

N320.25

SEPTEMBER 2017



BUS JOURNEY WITHIN CITY, PER DROP CONSTANT ROUTE

N127.66



BUS JOURNEY INTERCITY, STATE ROUTE, CHARGE PER PERSON

N1,063.33



AIR FARE CHARGE FOR SPECIFIED ROUTES SINGLE JOURNEY

N29,600.00



JOURNEY BY MOTORCYCLE (OKADA) PER DROP

N75.71



WATER TRANSPORT: WATER WAY PASSENGER TRANSPORTATION

N330.00

YoY % & MoM %



BUS JOURNEY WITHIN CITY, PER DROP CONSTANT ROUTE

YoY % = -0.21 MoM % = -6.00



BUS JOURNEY
INTERCITY,
STATE ROUTE,
CHARGE PER PERSON

YoY % = -6.75 MoM % = -3.61



AIR FARE CHARGE FOR SPECIFIED ROUTES SINGLE JOURNEY

YoY % = 29.25 MoM % = 1.35



JOURNEY BY MOTORCYCLE (OKADA) PER DROP

YoY % = 19.47 MoM % = 0.86



WATER TRANSPORT: WATER WAY PASSENGER TRANSPORTATION

YoY % = 39.44

MoM % = -2.95

Average Transport Fare by Categories -Kano State



OCTOBER 2017



BUS JOURNEY WITHIN CITY, PER DROP CONSTANT ROUTE

N175.00



BUS JOURNEY
INTERCITY,
STATE ROUTE,
CHARGE PER PERSON

N881.82



AIR FARE CHARGE FOR SPECIFIED ROUTES SINGLE JOURNEY

N32,000.00



JOURNEY BY MOTORCYCLE (OKADA) PER DROP

N80.00



WATER TRANSPORT: WATER WAY PASSENGER TRANSPORTATION

N365.55

SEPTEMBER 2017



BUS JOURNEY WITHIN CITY, PER DROP CONSTANT ROUTE

N145.00



BUS JOURNEY INTERCITY, STATE ROUTE, CHARGE PER PERSON

N997.50



AIR FARE CHARGE FOR SPECIFIED ROUTES SINGLE JOURNEY

N33,000.00



JOURNEY BY MOTORCYCLE (OKADA) PER DROP

N86.36



WATER TRANSPORT: WATER WAY PASSENGER TRANSPORTATION

N370.95

YoY % & MoM %



BUS JOURNEY WITHIN CITY, PER DROP CONSTANT ROUTE

YoY % = 74.02 MoM % = 20.69



BUS JOURNEY INTERCITY, STATE ROUTE, CHARGE PER PERSON

YoY % = 12.54 MoM % = -11.60



AIR FARE CHARGE FOR SPECIFIED ROUTES SINGLE JOURNEY

YoY % = 26.93 MoM % = -3.03



JOURNEY BY MOTORCYCLE (OKADA) PER DROP

YoY % = -16.87 MoM % = -7.37



WATER TRANSPORT: WATER WAY PASSENGER TRANSPORTATION

YoY % = -4.15

MoM % = -1.46

Average Transport Fare by Categories -Katsina State



OCTOBER 2017



BUS JOURNEY WITHIN CITY, PER DROP CONSTANT ROUTE

N68.50



BUS JOURNEY INTERCITY, STATE ROUTE, CHARGE PER PERSON

N911.11



AIR FARE CHARGE FOR SPECIFIED ROUTES SINGLE JOURNEY

N24,000.00



JOURNEY BY MOTORCYCLE (OKADA) PER DROP

N51.55



WATER TRANSPORT: WATER WAY PASSENGER TRANSPORTATION

N492.55

SEPTEMBER 2017



BUS JOURNEY WITHIN CITY, PER DROP CONSTANT ROUTE

N69.80



BUS JOURNEY INTERCITY, STATE ROUTE, CHARGE PER PERSON

N987.14



AIR FARE CHARGE FOR SPECIFIED ROUTES SINGLE JOURNEY

N24,500.00



JOURNEY BY MOTORCYCLE (OKADA) PER DROP

N53.08



WATER TRANSPORT: WATER WAY PASSENGER TRANSPORTATION

N495.00

YoY % & MoM %



BUS JOURNEY WITHIN CITY, PER DROP CONSTANT ROUTE

YoY % = -39.49

MoM % = -1.86



BUS JOURNEY INTERCITY, STATE ROUTE, CHARGE PER PERSON

YoY % = 14.30 MoM % = -7.70



AIR FARE CHARGE FOR SPECIFIED ROUTES SINGLE JOURNEY

YoY % = 28.20 MoM % = -2.04



JOURNEY BY MOTORCYCLE (OKADA) PER DROP

YoY % = -13.61 MoM % = -2.88



WATER TRANSPORT: WATER WAY PASSENGER TRANSPORTATION

YoY % = 2.32

MoM % = -0.49

Average Transport Fare by Categories -Kebbi State



OCTOBER 2017



BUS JOURNEY WITHIN CITY, PER DROP CONSTANT ROUTE

N97.88



BUS JOURNEY INTERCITY, STATE ROUTE, CHARGE PER PERSON

N1,300.00



AIR FARE CHARGE FOR SPECIFIED ROUTES SINGLE JOURNEY

N30,000.00



JOURNEY BY MOTORCYCLE (OKADA) PER DROP

N58.00



WATER TRANSPORT: WATER WAY PASSENGER TRANSPORTATION

N245.00

SEPTEMBER 2017



BUS JOURNEY WITHIN CITY, PER DROP CONSTANT ROUTE

N99.32



BUS JOURNEY INTERCITY, STATE ROUTE, CHARGE PER PERSON

N1,300.00



AIR FARE CHARGE FOR SPECIFIED ROUTES SINGLE JOURNEY

N29,600.00



JOURNEY BY MOTORCYCLE (OKADA) PER DROP

N58.00



WATER TRANSPORT: WATER WAY PASSENGER TRANSPORTATION

N250.00

YoY % & MoM %



BUS JOURNEY WITHIN CITY, PER DROP CONSTANT ROUTE

YoY % = 38.67 MoM % = -1.45



BUS JOURNEY
INTERCITY,
STATE ROUTE,
CHARGE PER PERSON

YoY % = 9.86 MoM % = 0.00



AIR FARE CHARGE FOR SPECIFIED ROUTES SINGLE JOURNEY

YoY % = 59.82 MoM % = 1.35



JOURNEY BY MOTORCYCLE (OKADA) PER DROP

YoY % = 15.22 MoM % = 0.00



WATER TRANSPORT: WATER WAY PASSENGER TRANSPORTATION

YoY % = 5.44

MoM % = -2.00

Average Transport Fare by Categories -Kogi State



OCTOBER 2017



BUS JOURNEY WITHIN CITY, PER DROP CONSTANT ROUTE

N125.00



BUS JOURNEY INTERCITY, STATE ROUTE. **CHARGE PER PERSON**

N1,466.67



AIR FARE CHARGE FOR SPECIFIED **ROUTES SINGLE JOURNEY**

N25,078.57



JOURNEY BY MOTORCYCLE (OKADA) PER DROP

N95.00



WATER TRANSPORT: **WATER WAY PASSENGER TRANSPORTATION**

N350.00

SEPTEMBER 2017



BUS JOURNEY WITHIN CITY. **PER DROP CONSTANT ROUTE**

N120.60



BUS JOURNEY INTERCITY. STATE ROUTE. **CHARGE PER PERSON**

N1.540.00



AIR FARE CHARGE FOR SPECIFIED **ROUTES SINGLE JOURNEY**

N24,800.00



JOURNEY BY MOTORCYCLE (OKADA) PER DROP

N95.00



WATER TRANSPORT: **WATER WAY PASSENGER TRANSPORTATION**

N350.00

YoY % & MoM %



BUS JOURNEY WITHIN CITY. **PER DROP CONSTANT ROUTE**

YoY % = 146.31

MoM % = 3.65



BUS JOURNEY INTERCITY. STATE ROUTE. **CHARGE PER PERSON**

YoY % = -10.44 MoM% = -4.76



AIR FARE CHARGE FOR SPECIFIED **ROUTES SINGLE JOURNEY**

YoY % = 36.59 MoM % = 1.12



JOURNEY BY MOTORCYCLE (OKADA) PER DROP

YoY % = 25.10 MoM % = 0.00



WATER TRANSPORT: WATER WAY **PASSENGER TRANSPORTATION**

YoY % = 16.99

MoM % = 0.00

Average Transport Fare by Categories -Kwara State



OCTOBER 2017



BUS JOURNEY WITHIN CITY, PER DROP CONSTANT ROUTE

N156.67



BUS JOURNEY INTERCITY, STATE ROUTE, CHARGE PER PERSON

N1,828.57



AIR FARE CHARGE FOR SPECIFIED ROUTES SINGLE JOURNEY

N35,000.00



JOURNEY BY MOTORCYCLE (OKADA) PER DROP

N65.00



WATER TRANSPORT: WATER WAY PASSENGER TRANSPORTATION

N500.00

SEPTEMBER 2017



BUS JOURNEY WITHIN CITY, PER DROP CONSTANT ROUTE

N150.67



BUS JOURNEY INTERCITY, STATE ROUTE, CHARGE PER PERSON

N1,825.00



AIR FARE CHARGE FOR SPECIFIED ROUTES SINGLE JOURNEY

N35,000.00



JOURNEY BY MOTORCYCLE (OKADA) PER DROP

N65.33



WATER TRANSPORT: WATER WAY PASSENGER TRANSPORTATION

N500.00

YoY % & MoM %



BUS JOURNEY WITHIN CITY, PER DROP CONSTANT ROUTE

YoY % = 54.65 MoM % = 3.98



BUS JOURNEY INTERCITY, STATE ROUTE, CHARGE PER PERSON

> YoY % = 21.90 MoM % = 0.20



AIR FARE CHARGE FOR SPECIFIED ROUTES SINGLE JOURNEY

YoY % = 35.33 MoM % = 0.00



JOURNEY BY MOTORCYCLE (OKADA) PER DROP

YoY % = -4.20 MoM % = -0.51



WATER TRANSPORT: WATER WAY PASSENGER TRANSPORTATION

YoY % = 38.43

MoM % = 0.00

Average Transport Fare by Categories -Lagos State



OCTOBER 2017



BUS JOURNEY WITHIN CITY, PER DROP CONSTANT ROUTE

N170.55



BUS JOURNEY
INTERCITY,
STATE ROUTE,
CHARGE PER PERSON

N2,304.87



AIR FARE CHARGE FOR SPECIFIED ROUTES SINGLE JOURNEY

N35,800.00



JOURNEY BY MOTORCYCLE (OKADA) PER DROP

N125.45



WATER TRANSPORT: WATER WAY PASSENGER TRANSPORTATION

N522.44

SEPTEMBER 2017



BUS JOURNEY WITHIN CITY, PER DROP CONSTANT ROUTE

N171.25



BUS JOURNEY INTERCITY, STATE ROUTE, CHARGE PER PERSON

N2,307.63



AIR FARE CHARGE FOR SPECIFIED ROUTES SINGLE JOURNEY

N35,700.00



JOURNEY BY MOTORCYCLE (OKADA) PER DROP

N125.83



WATER TRANSPORT: WATER WAY PASSENGER TRANSPORTATION

N523.33

YoY % & MoM %



BUS JOURNEY WITHIN CITY, PER DROP CONSTANT ROUTE

YoY % = 21.00 MoM % = -0.41



BUS JOURNEY
INTERCITY,
STATE ROUTE,
CHARGE PER PERSON

YoY % = 26.68 MoM <u>% = -0.12</u>



AIR FARE CHARGE FOR SPECIFIED ROUTES SINGLE JOURNEY

YoY % = 24.63 MoM % = 0.28



JOURNEY BY MOTORCYCLE (OKADA) PER DROP

YoY % = 26.97 MoM % = -0.30



WATER TRANSPORT: WATER WAY PASSENGER TRANSPORTATION

YoY % = 20.75 MoM % = -0.17

Average Transport Fare by Categories -Nasarawa State



OCTOBER 2017



BUS JOURNEY WITHIN CITY, PER DROP CONSTANT ROUTE

N145.00



BUS JOURNEY
INTERCITY,
STATE ROUTE,
CHARGE PER PERSON

N1,170.00



AIR FARE CHARGE FOR SPECIFIED ROUTES SINGLE JOURNEY

N27,580.00



JOURNEY BY MOTORCYCLE (OKADA) PER DROP

N70.83



WATER TRANSPORT: WATER WAY PASSENGER TRANSPORTATION

N380.00

SEPTEMBER 2017



BUS JOURNEY WITHIN CITY, PER DROP CONSTANT ROUTE

N146.32



BUS JOURNEY INTERCITY, STATE ROUTE, CHARGE PER PERSON

N1,190.00



AIR FARE CHARGE FOR SPECIFIED ROUTES SINGLE JOURNEY

N27,550.00



JOURNEY BY MOTORCYCLE (OKADA) PER DROP

N82.14



WATER TRANSPORT: WATER WAY PASSENGER TRANSPORTATION

N381.05

YoY % & MoM %



BUS JOURNEY WITHIN CITY, PER DROP CONSTANT ROUTE

YoY % = 25.53 MoM % = <u>-0.90</u>



BUS JOURNEY
INTERCITY,
STATE ROUTE,
CHARGE PER PERSON

YoY % = 61.18 MoM % = -1.68



AIR FARE CHARGE FOR SPECIFIED ROUTES SINGLE JOURNEY

YoY % = 22.75 MoM % = 0.11



JOURNEY BY MOTORCYCLE (OKADA) PER DROP

YoY % = -19.30 MoM % = -13.77



WATER TRANSPORT: WATER WAY PASSENGER TRANSPORTATION

YoY % = -21.22

MoM % = -0.28

Average Transport Fare by Categories -Niger State



OCTOBER 2017



BUS JOURNEY WITHIN CITY, PER DROP CONSTANT ROUTE

N100.55



BUS JOURNEY
INTERCITY,
STATE ROUTE,
CHARGE PER PERSON

N2,200.00



AIR FARE CHARGE FOR SPECIFIED ROUTES SINGLE JOURNEY

N30,500.00



JOURNEY BY MOTORCYCLE (OKADA) PER DROP

N50.11



WATER TRANSPORT: WATER WAY PASSENGER TRANSPORTATION

N320.00

SEPTEMBER 2017



BUS JOURNEY WITHIN CITY, PER DROP CONSTANT ROUTE

N105.00



BUS JOURNEY INTERCITY, STATE ROUTE, CHARGE PER PERSON

N2,200.00



AIR FARE CHARGE FOR SPECIFIED ROUTES SINGLE JOURNEY

N30,200.00



JOURNEY BY MOTORCYCLE (OKADA) PER DROP

N49.14



WATER TRANSPORT: WATER WAY PASSENGER TRANSPORTATION

N330.15

YoY % & MoM %



BUS JOURNEY WITHIN CITY, PER DROP CONSTANT ROUTE

YoY % = 0.55 MoM % = -4.24



BUS JOURNEY
INTERCITY,
STATE ROUTE,
CHARGE PER PERSON

YoY % = 13.28 MoM % = 0.00



AIR FARE CHARGE FOR SPECIFIED ROUTES SINGLE JOURNEY

YoY % = 45.04 MoM % = 0.99



JOURNEY BY MOTORCYCLE (OKADA) PER DROP

YoY % = -25.78 MoM % = 1.97



WATER TRANSPORT: WATER WAY PASSENGER TRANSPORTATION

YoY % = 16.33 MoM % =-3.07

Average Transport Fare by Categories -Ogun State



OCTOBER 2017



BUS JOURNEY WITHIN CITY, PER DROP **CONSTANT ROUTE**

N64.55



BUS JOURNEY INTERCITY, STATE ROUTE. **CHARGE PER PERSON**

N1.251.78



AIR FARE CHARGE FOR SPECIFIED **ROUTES SINGLE JOURNEY**

N30,000.00



JOURNEY BY MOTORCYCLE (OKADA) PER DROP

N117.55



WATER TRANSPORT: **WATER WAY PASSENGER TRANSPORTATION**

N750.57

SEPTEMBER 2017



BUS JOURNEY WITHIN CITY. **PER DROP CONSTANT ROUTE**

N64.75



BUS JOURNEY INTERCITY. STATE ROUTE. **CHARGE PER PERSON**

N1.253.85



AIR FARE CHARGE FOR SPECIFIED **ROUTES SINGLE JOURNEY**

N30,000.00



JOURNEY BY MOTORCYCLE (OKADA) PER DROP

N116.88



WATER TRANSPORT: **WATER WAY PASSENGER TRANSPORTATION**

N750.00

YoY % & MoM %



BUS JOURNEY WITHIN CITY. **PER DROP CONSTANT ROUTE**

YoY % = -52.19

MoM % = -0.31



BUS JOURNEY INTERCITY. STATE ROUTE. **CHARGE PER PERSON**

YoY % = -7.28MoM % = -0.16



AIR FARE CHARGE FOR SPECIFIED **ROUTES SINGLE JOURNEY**

YoY % = 21.11 MoM % = 0.00



JOURNEY BY MOTORCYCLE (OKADA) PER DROP

YoY % = 38.62 MoM % = 0.58



WATER TRANSPORT: WATER WAY **PASSENGER TRANSPORTATION**

YoY % = 51.84MoM % = 0.08

Average Transport Fare by Categories -Ondo State



OCTOBER 2017



BUS JOURNEY WITHIN CITY, PER DROP CONSTANT ROUTE

N115.55



BUS JOURNEY
INTERCITY,
STATE ROUTE,
CHARGE PER PERSON

N1,372.00



AIR FARE CHARGE FOR SPECIFIED ROUTES SINGLE JOURNEY

N29,000.00



JOURNEY BY MOTORCYCLE (OKADA) PER DROP

N138.24



WATER TRANSPORT: WATER WAY PASSENGER TRANSPORTATION

N650.00

SEPTEMBER 2017



BUS JOURNEY WITHIN CITY, PER DROP CONSTANT ROUTE

N122.00



BUS JOURNEY INTERCITY, STATE ROUTE, CHARGE PER PERSON

N1,384.62



AIR FARE CHARGE FOR SPECIFIED ROUTES SINGLE JOURNEY

N29,000.00



JOURNEY BY MOTORCYCLE (OKADA) PER DROP

N142.78



WATER TRANSPORT: WATER WAY PASSENGER TRANSPORTATION

N666.67

YoY % & MoM %



BUS JOURNEY WITHIN CITY, PER DROP CONSTANT ROUTE

YoY % = 12.68 MoM % = -5.29



BUS JOURNEY
INTERCITY,
STATE ROUTE,
CHARGE PER PERSON

YoY % = -17.42 MoM % = -0.91



AIR FARE CHARGE FOR SPECIFIED ROUTES SINGLE JOURNEY

YoY % = 10.39 MoM % = 0.00



JOURNEY BY MOTORCYCLE (OKADA) PER DROP

YoY % = 38.24 MoM % = -3.18



WATER TRANSPORT: WATER WAY PASSENGER TRANSPORTATION

YoY % = 22.09

MoM % = -2.50

Average Transport Fare by Categories -Osun State



OCTOBER 2017



BUS JOURNEY WITHIN CITY, PER DROP CONSTANT ROUTE

N105.88



BUS JOURNEY INTERCITY, STATE ROUTE, CHARGE PER PERSON

N1,342.00



AIR FARE CHARGE FOR SPECIFIED ROUTES SINGLE JOURNEY

N27,500.00



JOURNEY BY MOTORCYCLE (OKADA) PER DROP

N115.44



WATER TRANSPORT: WATER WAY PASSENGER TRANSPORTATION

N480.00

SEPTEMBER 2017



BUS JOURNEY WITHIN CITY, PER DROP CONSTANT ROUTE

N107.00



BUS JOURNEY INTERCITY, STATE ROUTE, CHARGE PER PERSON

N1,342.19



AIR FARE CHARGE FOR SPECIFIED ROUTES SINGLE JOURNEY

N27,120.00



JOURNEY BY MOTORCYCLE (OKADA) PER DROP

N117.31



WATER TRANSPORT: WATER WAY PASSENGER TRANSPORTATION

N485.25

YoY % & MoM %



BUS JOURNEY WITHIN CITY, PER DROP CONSTANT ROUTE

YoY % = 23.78 MoM % = -1.05



BUS JOURNEY
INTERCITY,
STATE ROUTE,
CHARGE PER PERSON

YoY % = -12.78 MoM <u>% = -0.01</u>



AIR FARE CHARGE FOR SPECIFIED ROUTES SINGLE JOURNEY

YoY % = 14.10 MoM % = 1.40



JOURNEY BY MOTORCYCLE (OKADA) PER DROP

YoY % = -2.80 MoM % = -1.60



WATER TRANSPORT: WATER WAY PASSENGER TRANSPORTATION

YoY % = -0.28

MoM % = -1.08

Average Transport Fare by Categories -Oyo State



OCTOBER 2017



BUS JOURNEY WITHIN CITY, PER DROP CONSTANT ROUTE

N150.44



BUS JOURNEY INTERCITY, STATE ROUTE, CHARGE PER PERSON

N1,200.00



AIR FARE CHARGE FOR SPECIFIED ROUTES SINGLE JOURNEY

N35,000.00



JOURNEY BY MOTORCYCLE (OKADA) PER DROP

N71.44



WATER TRANSPORT: WATER WAY PASSENGER TRANSPORTATION

N435.50

SEPTEMBER 2017



BUS JOURNEY WITHIN CITY, PER DROP CONSTANT ROUTE

N152.22



BUS JOURNEY INTERCITY, STATE ROUTE, CHARGE PER PERSON

N1,200.00



AIR FARE CHARGE FOR SPECIFIED ROUTES SINGLE JOURNEY

N35,000.00



JOURNEY BY MOTORCYCLE (OKADA) PER DROP

N76.67



WATER TRANSPORT: WATER WAY PASSENGER TRANSPORTATION

N436.54

YoY % & MoM %



BUS JOURNEY WITHIN CITY, PER DROP CONSTANT ROUTE

YoY % = 26.87 MoM % = -1.17



BUS JOURNEY
INTERCITY,
STATE ROUTE,
CHARGE PER PERSON

YoY % = 4.33 MoM % = 0.00



AIR FARE CHARGE FOR SPECIFIED ROUTES SINGLE JOURNEY

YoY % = 29.41 MoM % = 0.00



JOURNEY BY MOTORCYCLE (OKADA) PER DROP

YoY % = -1.60 MoM % = -6.81



WATER TRANSPORT: WATER WAY PASSENGER TRANSPORTATION

YoY % = -9.53 MoM % = -0.24

Average Transport Fare by Categories -Plateau State



OCTOBER 2017



BUS JOURNEY WITHIN CITY, PER DROP CONSTANT ROUTE

N117.78



BUS JOURNEY INTERCITY, STATE ROUTE, CHARGE PER PERSON

N1,087.50



AIR FARE CHARGE FOR SPECIFIED ROUTES SINGLE JOURNEY

N31,000.00



JOURNEY BY MOTORCYCLE (OKADA) PER DROP

N70.00



WATER TRANSPORT: WATER WAY PASSENGER TRANSPORTATION

N308.00

SEPTEMBER 2017



BUS JOURNEY WITHIN CITY, PER DROP CONSTANT ROUTE

N111.67



BUS JOURNEY INTERCITY, STATE ROUTE, CHARGE PER PERSON

N1,150.00



AIR FARE CHARGE FOR SPECIFIED ROUTES SINGLE JOURNEY

N30,000.00



JOURNEY BY MOTORCYCLE (OKADA) PER DROP

N65.71



WATER TRANSPORT: WATER WAY PASSENGER TRANSPORTATION

N310.00

YoY % & MoM %



BUS JOURNEY WITHIN CITY, PER DROP CONSTANT ROUTE

YoY % = 32.86 MoM % = 5.47



BUS JOURNEY INTERCITY, STATE ROUTE, CHARGE PER PERSON

> YoY % = -3.35 MoM % = -5.43



AIR FARE CHARGE FOR SPECIFIED ROUTES SINGLE JOURNEY

YoY % = 28.87 MoM % = 3.33



JOURNEY BY MOTORCYCLE (OKADA) PER DROP

YoY % = 14.41 MoM % = 6.52



WATER TRANSPORT: WATER WAY PASSENGER TRANSPORTATION

YoY % = 37.85

MoM % = -0.65

Average Transport Fare by Categories -Rivers State



OCTOBER 2017



BUS JOURNEY WITHIN CITY, PER DROP CONSTANT ROUTE

N104.55



BUS JOURNEY
INTERCITY,
STATE ROUTE,
CHARGE PER PERSON

N1,345.55



AIR FARE CHARGE FOR SPECIFIED ROUTES SINGLE JOURNEY

N30,250.00



JOURNEY BY MOTORCYCLE (OKADA) PER DROP

N170.25



WATER TRANSPORT: WATER WAY PASSENGER TRANSPORTATION

N1,750.00

SEPTEMBER 2017



BUS JOURNEY WITHIN CITY, PER DROP CONSTANT ROUTE

N108.78



BUS JOURNEY INTERCITY, STATE ROUTE, CHARGE PER PERSON

N1,355.00



AIR FARE CHARGE FOR SPECIFIED ROUTES SINGLE JOURNEY

N30,060<u>.00</u>



JOURNEY BY MOTORCYCLE (OKADA) PER DROP

N173.75



WATER TRANSPORT: WATER WAY PASSENGER TRANSPORTATION

N1,800.00

YoY % & MoM %



BUS JOURNEY WITHIN CITY, PER DROP CONSTANT ROUTE

YoY % = 0.11 MoM % = -3.89



BUS JOURNEY
INTERCITY,
STATE ROUTE,
CHARGE PER PERSON

YoY % = -17.74 MoM % = -0.70



AIR FARE CHARGE FOR SPECIFIED ROUTES SINGLE JOURNEY

YoY % = 23.85 MoM % = 0.63



JOURNEY BY MOTORCYCLE (OKADA) PER DROP

YoY % = 13.26 MoM % = -2.01



WATER TRANSPORT: WATER WAY PASSENGER TRANSPORTATION

YoY % = 1.31 MoM % =-2.78

Average Transport Fare by Categories -Sokoto State



OCTOBER 2017



BUS JOURNEY WITHIN CITY, PER DROP CONSTANT ROUTE

N100.22



BUS JOURNEY
INTERCITY,
STATE ROUTE,
CHARGE PER PERSON

N1,650.55



AIR FARE CHARGE FOR SPECIFIED ROUTES SINGLE JOURNEY

N30,000.00



JOURNEY BY MOTORCYCLE (OKADA) PER DROP

N100.55



WATER TRANSPORT: WATER WAY PASSENGER TRANSPORTATION

N482.55

SEPTEMBER 2017



BUS JOURNEY WITHIN CITY, PER DROP CONSTANT ROUTE

N100.00



BUS JOURNEY INTERCITY, STATE ROUTE, CHARGE PER PERSON

N1,700.00



AIR FARE CHARGE FOR SPECIFIED ROUTES SINGLE JOURNEY

N29,500.00



JOURNEY BY MOTORCYCLE (OKADA) PER DROP

N101.43



WATER TRANSPORT: WATER WAY PASSENGER TRANSPORTATION

N486.25

YoY % & MoM %



BUS JOURNEY WITHIN CITY, PER DROP CONSTANT ROUTE

YoY % = 32.65 MoM % = 0.22



BUS JOURNEY
INTERCITY,
STATE ROUTE,
CHARGE PER PERSON

YoY % = 6.69 MoM % = -2.91



AIR FARE CHARGE FOR SPECIFIED ROUTES SINGLE JOURNEY

YoY % = 16.15 MoM % = 1.69



JOURNEY BY MOTORCYCLE (OKADA) PER DROP

YoY % = 24.69 MoM % = -0.87



WATER TRANSPORT: WATER WAY PASSENGER TRANSPORTATION

YoY % = 0.25

MoM % = -0.76

Average Transport Fare by Categories -Taraba State



OCTOBER 2017



BUS JOURNEY WITHIN CITY, PER DROP CONSTANT ROUTE

N100.00



BUS JOURNEY INTERCITY, STATE ROUTE, CHARGE PER PERSON

N1.483.33



AIR FARE CHARGE FOR SPECIFIED ROUTES SINGLE JOURNEY

N29,000.00



JOURNEY BY MOTORCYCLE (OKADA) PER DROP

N113.33



WATER TRANSPORT: WATER WAY PASSENGER TRANSPORTATION

N450.86

SEPTEMBER 2017



BUS JOURNEY WITHIN CITY, PER DROP CONSTANT ROUTE

N100.00



BUS JOURNEY INTERCITY, STATE ROUTE, CHARGE PER PERSON

N1,520.00



AIR FARE CHARGE FOR SPECIFIED ROUTES SINGLE JOURNEY

N29,000.00



JOURNEY BY MOTORCYCLE (OKADA) PER DROP

N113.00



WATER TRANSPORT: WATER WAY PASSENGER TRANSPORTATION

N455.00

YoY % & MoM %



BUS JOURNEY WITHIN CITY, PER DROP CONSTANT ROUTE

YoY % = 70.13 MoM % = 0.00



BUS JOURNEY
INTERCITY,
STATE ROUTE,
CHARGE PER PERSON

YoY % = -5.25 MoM % = -2.41



AIR FARE CHARGE FOR SPECIFIED ROUTES SINGLE JOURNEY

YoY % = 15.76 MoM % = 0.00



JOURNEY BY MOTORCYCLE (OKADA) PER DROP

YoY % = 14.78 MoM % = 0.29



WATER TRANSPORT: WATER WAY PASSENGER TRANSPORTATION

YoY % = 17.60

MoM % = -0.91

Average Transport Fare by Categories -Yobe State



OCTOBER 2017



BUS JOURNEY WITHIN CITY, PER DROP CONSTANT ROUTE

N89.22



BUS JOURNEY INTERCITY, STATE ROUTE, CHARGE PER PERSON

N1,009.00



AIR FARE CHARGE FOR SPECIFIED ROUTES SINGLE JOURNEY

N29,000.00



JOURNEY BY MOTORCYCLE (OKADA) PER DROP

N76.96



WATER TRANSPORT: WATER WAY PASSENGER TRANSPORTATION

N340.00

SEPTEMBER 2017



BUS JOURNEY WITHIN CITY, PER DROP CONSTANT ROUTE

N89.45



BUS JOURNEY INTERCITY, STATE ROUTE, CHARGE PER PERSON

N1,055.00



AIR FARE CHARGE FOR SPECIFIED ROUTES SINGLE JOURNEY

N28,550.00



JOURNEY BY MOTORCYCLE (OKADA) PER DROP

N78.25



WATER TRANSPORT: WATER WAY PASSENGER TRANSPORTATION

N341.20

YoY % & MoM %



BUS JOURNEY WITHIN CITY, PER DROP CONSTANT ROUTE

YoY % = 50.40 MoM % = -0.26



BUS JOURNEY
INTERCITY,
STATE ROUTE,
CHARGE PER PERSON

YoY % = -15.88 MoM % = -4.36



AIR FARE CHARGE FOR SPECIFIED ROUTES SINGLE JOURNEY

YoY % = 14.35 MoM % = 1.58



JOURNEY BY MOTORCYCLE (OKADA) PER DROP

YoY % = 52.63 MoM % = -1.65



WATER TRANSPORT: WATER WAY PASSENGER TRANSPORTATION

YoY % = 2.60

MoM % =-0.35

Average Transport Fare by Categories -Zamfara State



OCTOBER 2017



BUS JOURNEY WITHIN CITY, PER DROP CONSTANT ROUTE

N100.89



BUS JOURNEY INTERCITY, STATE ROUTE, CHARGE PER PERSON

N1,075.65



AIR FARE CHARGE FOR SPECIFIED ROUTES SINGLE JOURNEY

N30,000.00



JOURNEY BY MOTORCYCLE (OKADA) PER DROP

N60.00



WATER TRANSPORT: WATER WAY PASSENGER TRANSPORTATION

N330.55

SEPTEMBER 2017



BUS JOURNEY WITHIN CITY, PER DROP CONSTANT ROUTE

N101.00



BUS JOURNEY INTERCITY, STATE ROUTE, CHARGE PER PERSON

N1,076.00



AIR FARE CHARGE FOR SPECIFIED ROUTES SINGLE JOURNEY

N30,000.00



JOURNEY BY MOTORCYCLE (OKADA) PER DROP

N58.95



WATER TRANSPORT: WATER WAY PASSENGER TRANSPORTATION

N335.98

YoY % & MoM %



BUS JOURNEY WITHIN CITY, PER DROP CONSTANT ROUTE

YoY % = 71.48 MoM % = -0.11



BUS JOURNEY
INTERCITY,
STATE ROUTE,
CHARGE PER PERSON

YoY % = -6.54 MoM % = -0.03



AIR FARE CHARGE FOR SPECIFIED ROUTES SINGLE JOURNEY

YoY % = 31.75 MoM % = 0.00



JOURNEY BY MOTORCYCLE (OKADA) PER DROP

YoY % = -11.10 MoM % = 1.79



WATER TRANSPORT: WATER WAY PASSENGER TRANSPORTATION

YoY % = 7.25 MoM % =-1.62

Methodology

Field work is done solely by over 700 NBS Staff in all States of the federation supported by supervisors who are monitored by internal and external observers.

Fuel Prices are collected across all the 774 local governments across all States and the FCT from over 10,000 respondents and locations and reflect actual prices households state they actually bought those fuels together with the prices reportedly sold by the fuel suppliers.

The average of all these prices is then reported for each state and the average for the country is the average for the state.

NBS audit team subsequently conducts randomly selected verification of prices recorded.

Acknowledgements/Contacts

Acknowledgements

We acknowledge our technical partners, Proshare in the design, concept and production of this publication.



Contact Us

🄰 @nigerianstat

III NBSNigeria

www.nigerianstat.gov.ng

- Head Office Address Plot 762, Independence Avenue, Central Business District, FCT, Abuja Nigeria.
- +234 803 386 5388
- feedback@nigerianstat.gov.ng