



Report Date: November 2018

Data Source: National Bureau of Statistics (NBS)

# Contents

Executive Summary	1
Average Transport Fare Across States	
-States Bus Journey Within City, Per Drop Constant Route	2
-States Bus Journey Intercity, State Route, Charge per person	3
-Air Fare Charge for Specified Routes Single Journey	4
-Journey by Motorcycle (Okada) Per Drop	5
-Waterway Passenger Transport	6
Average Transport Fare by Categories - All States	
Abia	
Abuja	
Adamawa	
Akwa Ibom	
Anambra	
Bauchi	
Bayelsa	
Benue	
Borno	
Cross River	
Delta	
Ebonyi	
Edo CLIA:	
Ekiti	
Enugu Combo	
Gombe Imo	
	24
Jigawa Kaduna	. 24
Kano	
Katsina	
Kebbi	
Kogi	
Kwara	30
Lagos	
Nassarawa	-
Niger	
Ogun	
Ondo	35
Osun	. 36
Оуо	. 37
Plateau	.38
Rivers	
Sokoto	
Taraba	
Yobe	
Zamfara	43
Mothodology	
Methodology	44
Acknowledgment and Contact	45

# **Executive Summary**

The Transport fare watch report for October 2018 covers the following categories namely bus journey within the city per drop constant route; bus journey intercity, state route, charge per person; air fare charge for specified routes single journey; journey by motorcycle (Okada) per drop; and water way passenger transport.

Average fare paid by commuters for bus journey within the city increased by 4.18% month-on-month and 50. 31% year-on-year to N193.21 in October 2018 from N185.47 in September 2018. States with highest bus journey fare within city were Abuja FCT (N400.00), Cross River (N325.71) and Abia (N275.00) while States with lowest bus journey fare within city were Rivers (N133.85), Anambra (N104.00) and Bauchi (N120.00).

Average fare paid by commuters for bus journey intercity increased by 0.24% month-on-month and increased by 19.60% year-on-year to N1,818.12 in October 2018 from N1,813.77 in September 2018. States with highest bus journey fare intercity were Abuja FCT (N4,666.67), Adamawa (N3,328.57) and Borno (N2,800.00) while States with lowest bus journey fare within city were Bayelsa (N1,233.33), Enugu (N1,177.50) and Bauchi (N1,157.14).

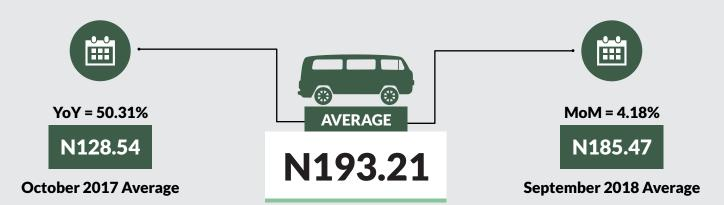
Average fare paid by air passengers for specified routes single journey decreased by -0.79% month-on-month and by -0.81% year-on-year to N32,122.76 in October 2018 from N32,378.92 in September 2018. States with highest air fare were Lagos (N40,000.00), Abuja FCT (N39,000.00) and Jigawa (N39,000.00) while States with lowest air fare were Oyo (N24,000.00), Taraba (N25,000.00), and Osun (N25,000.00).

Average fare paid by commuters for journey by motorcycle per drop increased by 8.84% month-on-month and 35.67% year-on-year to N129.56 in October 2018 from N119.04 in September 2018. States with highest journey fare by motorcycle per drop were Ogun (N210.59), Ondo (N208.42) and Rivers (N200.00) while states with lowest journey fare by motorcycle per drop were Adamawa (N70.00) Jigawa (N76.75) and Kaduna (N82.00).

Average fare paid by passengers for water way passenger transport increased by 1.49% month-on-month and 3.81% year-on-year to N604.36 in October 2018 from N595.51 in September 2018. States with highest fare by water way passenger transport were Bayelsa (N2,125.00), Akwa Ibom (N2,125.00) and Rivers (N1,666.67) while states with lowest fare by water way passenger transport were Borno (N150.00), Gombe (N200.00) and Kebbi (N255.00).

# Average Transport Fare Across States -Bus Journey Within City, Per Drop Constant Route





# STATES WITH THE HIGHEST AVERAGE PRICES IN SEPTEMBER 2018

	Oct-18	YoY %	MoM %
ABUJA FCT	N400.00	69.59%	3.90%
CROSS RIVER	N325.71	32.17%	8.57%
ABIA	N275.00	136.56%	-1.79%

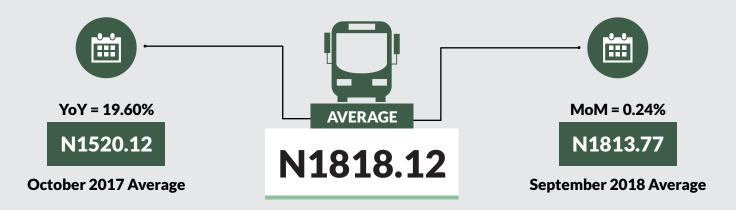
	Oct-18	YoY %	MoM %
RIVERS	N133.85	28.02%	7.08%
BAUCHI	N120.00	20.00%	9.09%
ANAMBRA	N104.00	21.10%	3.07%



# **Average Transport Fare Across States**

-Bus Journey Intercity, State Route, Charge Per Person

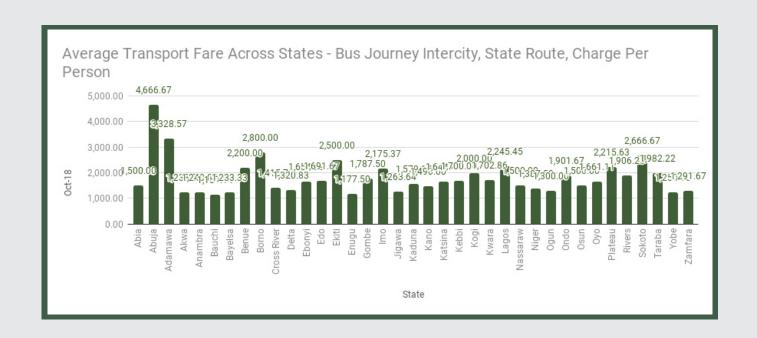




# STATES WITH THE HIGHEST AVERAGE PRICES IN SEPTEMBER 2018


	Oct-18	YoY %	MoM %
ABUJA FCT	N4,666.67	-3.78%	3.70%
ADAMAWA	N3,328.57	21.02%	-2.96%
BORNO	N2,800.00	21.74%	0.36%

	Oct-18	YoY %	MoM %
BAYELSA	N1,233.33	12.12%	-5.13%
ENUGU	N1177.50	-0.21%	2.39%
BAUCHI	N1,157.14	-7.49%	0.62%



Average Transport Fare Across States
-Air Fare Charge For Specified Routes Single Journey

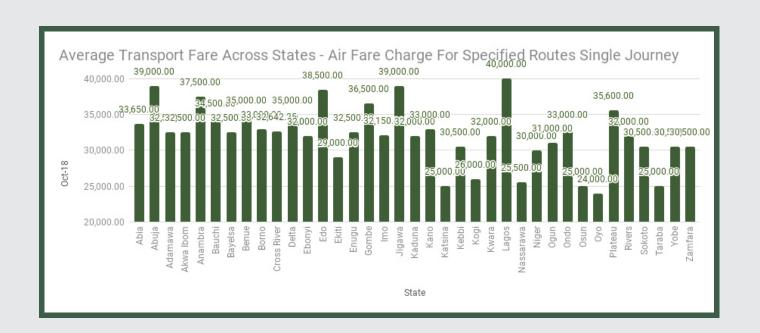




# STATES WITH THE HIGHEST AVERAGE PRICES IN SEPTEMBER 2018


	Oct-18	YoY%	MoM%
LAGOS	N40,000.00	12.04%	-3.61%
ABUJA FCT	N39,000.00	-13.33%	-2.01%
JIGAWA	N39,000.00	-3.70%	0.00%

	Oct-18	YoY%	MoM%
OSUN	N25,000.00	-7.82%	0.00%
TARABA	N25,000.00	-13.79%	-3.85%
ОУО	N24,000.00	-31.43%	2.13%



# Average Transport Fare Across States -Journey by Motorcycle (Okada) Per Drop

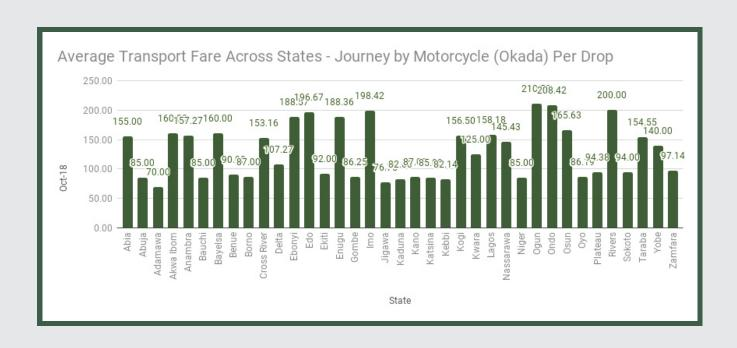




# STATES WITH THE HIGHEST AVERAGE PRICES IN SEPTEMBER 2018

# Oct-18 YoY% MoM% N210.59 79.15% 16.99% N208.42 50.77% 4.21% RIVERS N200.00 17.47% 11.11%

	Oct-18	YoY%	MoM%
KADUNA	N82.00	7.38%	2.50%
JIGAWA	N76.75	22.47%	9.64%
ADAMAWA	N70.00	0.00%	2.94%



# **Average Transport Fare Across States**-Waterway Passenger Transport

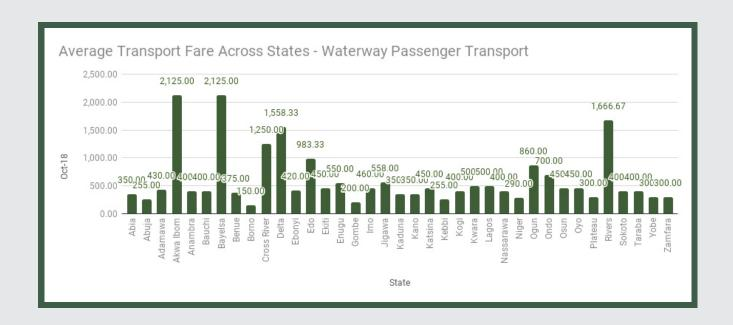




# STATES WITH THE HIGHEST AVERAGE PRICES IN SEPTEMBER 2018

	Oct-18	YoY%	MoM%
AKWA-IBOM	N2,125.00	57.41%	93.18%
BAYELSA	N2,125.00	6.25%	-1.16%
RIVERS	N1666.67	-4.76%	-20.63%

	Oct-18	YoY%	MoM%
KEBBI	N255.00	4.08%	2.00%
GOMBE	N200.00	13.93%	0.00%
BORNO	N150.00	0.00%	7.14%



# Average Transport Fare by Categories -Abia State



#### **OCTOBER 2018**



BUS JOURNEY WITHIN CITY, PER DROP CONSTANT ROUTE

N275.00



BUS JOURNEY INTERCITY, STATE ROUTE, CHARGE PER PERSON

N1500.00



AIR FARE CHARGE FOR SPECIFIED ROUTES SINGLE JOURNEY

N33650.00



JOURNEY BY MOTORCYCLE (OKADA) PER DROP

N155.00



WATER TRANSPORT: WATER WAY PASSENGER TRANSPORTATION

N350.00

#### **SEPTEMBER 2018**



BUS JOURNEY WITHIN CITY, PER DROP CONSTANT ROUTE

N280.00



BUS JOURNEY INTERCITY, STATE ROUTE, CHARGE PER PERSON

N1595.50



AIR FARE CHARGE FOR SPECIFIED ROUTES SINGLE JOURNEY

N33750.00



JOURNEY BY MOTORCYCLE (OKADA) PER DROP

N150.00



WATER TRANSPORT: WATER WAY PASSENGER TRANSPORTATION

N335.00

### YoY % & MoM %



BUS JOURNEY WITHIN CITY, PER DROP CONSTANT ROUTE

YoY % = 136.6 MoM % = -1.8



BUS JOURNEY INTERCITY, STATE ROUTE, CHARGE PER PERSON

> YoY % = 10.1 MoM % = -6.0



AIR FARE CHARGE FOR SPECIFIED ROUTES SINGLE JOURNEY

YoY % = -3.0 MoM % = -0.3



JOURNEY BY MOTORCYCLE (OKADA) PER DROP

YoY % = 24.4 MoM % = 3.3



WATER TRANSPORT: WATER WAY PASSENGER TRANSPORTATION

YoY % = 9.4

MoM % = 4.5

# Average Transport Fare by Categories -Abuja FCT



#### **OCTOBER 2018**



BUS JOURNEY WITHIN CITY, PER DROP CONSTANT ROUTE

N400.00



BUS JOURNEY INTERCITY, STATE ROUTE, CHARGE PER PERSON

N4666.67



AIR FARE CHARGE FOR SPECIFIED ROUTES SINGLE JOURNEY

N39000.00



JOURNEY BY MOTORCYCLE (OKADA) PER DROP

N85.00



WATER TRANSPORT: WATER WAY PASSENGER TRANSPORTATION

N255.00

#### **SEPTEMBER 2018**



BUS JOURNEY WITHIN CITY, PER DROP CONSTANT ROUTE

N385.00



BUS JOURNEY INTERCITY, STATE ROUTE, CHARGE PER PERSON

N4500.00



AIR FARE CHARGE FOR SPECIFIED ROUTES SINGLE JOURNEY

N39800.00



JOURNEY BY MOTORCYCLE (OKADA) PER DROP

N75.00



WATER TRANSPORT: WATER WAY PASSENGER TRANSPORTATION

N250.00

### YoY % & MoM %



BUS JOURNEY WITHIN CITY, PER DROP CONSTANT ROUTE

YoY % = 69.6 MoM % = 3.9



BUS JOURNEY INTERCITY, STATE ROUTE, CHARGE PER PERSON

> YoY % = 0.4 MoM % = 3.7



AIR FARE CHARGE FOR SPECIFIED ROUTES SINGLE JOURNEY

YoY % = -13.3 MoM % = -2.0



JOURNEY BY MOTORCYCLE (OKADA) PER DROP

YoY % = 13.3 MoM % = 13.3



WATER TRANSPORT: WATER WAY PASSENGER TRANSPORTATION

> YoY % = 1.8 MoM % = 2.0

# Average Transport Fare by Categories -Adamawa State



#### **OCTOBER 2018**



BUS JOURNEY WITHIN CITY, PER DROP CONSTANT ROUTE

N200.00



BUS JOURNEY INTERCITY, STATE ROUTE, CHARGE PER PERSON

N3328.57



AIR FARE CHARGE FOR SPECIFIED ROUTES SINGLE JOURNEY

N32500.00



JOURNEY BY MOTORCYCLE (OKADA) PER DROP

N70.00



WATER TRANSPORT: WATER WAY PASSENGER TRANSPORTATION

N430.00

#### **SEPTEMBER 2018**



BUS JOURNEY WITHIN CITY, PER DROP CONSTANT ROUTE

N210.00



BUS JOURNEY INTERCITY, STATE ROUTE, CHARGE PER PERSON

N3430.00



AIR FARE CHARGE FOR SPECIFIED ROUTES SINGLE JOURNEY

N32400.00



JOURNEY BY MOTORCYCLE (OKADA) PER DROP

N68.00



WATER TRANSPORT: WATER WAY PASSENGER TRANSPORTATION

N435.00

### **YoY % & MoM %**



BUS JOURNEY WITHIN CITY, PER DROP CONSTANT ROUTE

YoY % = 33.3 MoM % = -4.8



BUS JOURNEY INTERCITY, STATE ROUTE, CHARGE PER PERSON

> YoY % = 33.1 MoM % = -3.0



AIR FARE CHARGE FOR SPECIFIED ROUTES SINGLE JOURNEY

YoY % = -13.3 MoM % = 0.3



JOURNEY BY MOTORCYCLE (OKADA) PER DROP

YoY % = 0.0 MoM % = 2.9



WATER TRANSPORT: WATER WAY PASSENGER TRANSPORTATION

YoY % = 0.0

MoM % = -1.1

# Average Transport Fare by Categories -Akwa Ibom State



#### **OCTOBER 2018**



BUS JOURNEY WITHIN CITY, PER DROP CONSTANT ROUTE

N233.33



BUS JOURNEY INTERCITY, STATE ROUTE, CHARGE PER PERSON

N1500.85



AIR FARE CHARGE FOR SPECIFIED ROUTES SINGLE JOURNEY

N35000.00



JOURNEY BY MOTORCYCLE (OKADA) PER DROP

N131.82



WATER TRANSPORT: WATER WAY PASSENGER TRANSPORTATION

N1066.67

#### **SEPTEMBER 2018**



BUS JOURNEY WITHIN CITY, PER DROP CONSTANT ROUTE

N210.00



BUS JOURNEY INTERCITY, STATE ROUTE, CHARGE PER PERSON

N1500.85



AIR FARE CHARGE FOR SPECIFIED ROUTES SINGLE JOURNEY

N35500.00



JOURNEY BY MOTORCYCLE (OKADA) PER DROP

N125.00



WATER TRANSPORT: WATER WAY PASSENGER TRANSPORTATION

N1100.00

### YoY % & MoM %



BUS JOURNEY WITHIN CITY, PER DROP CONSTANT ROUTE

YoY % =70.7 MoM % = 11.1



BUS JOURNEY INTERCITY, STATE ROUTE, CHARGE PER PERSON

> YoY % = 39.2 MoM % = 0.0



AIR FARE CHARGE FOR SPECIFIED ROUTES SINGLE JOURNEY

YoY % = -5.4 MoM % = -1.4



JOURNEY BY MOTORCYCLE (OKADA) PER DROP

YoY % = -14.2 MoM % = 5.5



WATER TRANSPORT: WATER WAY PASSENGER TRANSPORTATION

YoY % = -21.0

MoM % = -3.0

# Average Transport Fare by Categories - Anambra State



#### **OCTOBER 2018**



BUS JOURNEY WITHIN CITY, PER DROP CONSTANT ROUTE

N104.00



BUS JOURNEY INTERCITY, STATE ROUTE, CHARGE PER PERSON

N1240.00



AIR FARE CHARGE FOR SPECIFIED ROUTES SINGLE JOURNEY

N37500.00



JOURNEY BY MOTORCYCLE (OKADA) PER DROP

N157.27



WATER TRANSPORT: WATER WAY PASSENGER TRANSPORTATION

N400.00

#### **SEPTEMBER 2018**



BUS JOURNEY WITHIN CITY, PER DROP CONSTANT ROUTE

N100.90



BUS JOURNEY INTERCITY, STATE ROUTE, CHARGE PER PERSON

N1200.00



AIR FARE CHARGE FOR SPECIFIED ROUTES SINGLE JOURNEY

N38500.00



JOURNEY BY MOTORCYCLE (OKADA) PER DROP

N145.55



WATER TRANSPORT: WATER WAY PASSENGER TRANSPORTATION

N410.95

### YoY % & MoM %



BUS JOURNEY WITHIN CITY, PER DROP CONSTANT ROUTE

YoY % = 21.1 MoM % = 3.1



BUS JOURNEY INTERCITY, STATE ROUTE, CHARGE PER PERSON

> YoY % = -2.2 MoM % = 3.3



AIR FARE CHARGE FOR SPECIFIED ROUTES SINGLE JOURNEY

YoY % = 21.0 MoM % = -2.6



JOURNEY BY MOTORCYCLE (OKADA) PER DROP

YoY % = 73.4 MoM % = 8.1



WATER TRANSPORT: WATER WAY PASSENGER TRANSPORTATION

YoY % = -4.8

MoM % = -2.7

# Average Transport Fare by Categories -Bauchi State



#### **OCTOBER 2018**



BUS JOURNEY WITHIN CITY, PER DROP CONSTANT ROUTE

N120.00



BUS JOURNEY INTERCITY, STATE ROUTE, CHARGE PER PERSON

N1157.14



AIR FARE CHARGE FOR SPECIFIED ROUTES SINGLE JOURNEY

N34500.00



JOURNEY BY MOTORCYCLE (OKADA) PER DROP

N85.00



WATER TRANSPORT: WATER WAY PASSENGER TRANSPORTATION

N400.00

#### **SEPTEMBER 2018**



BUS JOURNEY WITHIN CITY, PER DROP CONSTANT ROUTE

N110.00



BUS JOURNEY INTERCITY, STATE ROUTE, CHARGE PER PERSON

N1150.00



AIR FARE CHARGE FOR SPECIFIED ROUTES SINGLE JOURNEY

N35000.00



JOURNEY BY MOTORCYCLE (OKADA) PER DROP

N80.00



WATER TRANSPORT: WATER WAY PASSENGER TRANSPORTATION

N410.00

### YoY % & MoM %



BUS JOURNEY WITHIN CITY, PER DROP CONSTANT ROUTE

YoY % = 20.0 MoM % = 9.1



BUS JOURNEY INTERCITY, STATE ROUTE, CHARGE PER PERSON

> YoY % = -3.6 MoM % = 0.6



AIR FARE CHARGE FOR SPECIFIED ROUTES SINGLE JOURNEY

YoY % = -1.4 MoM % = -1.4



JOURNEY BY MOTORCYCLE (OKADA) PER DROP

YoY % = 27.5 MoM % = 6.3



WATER TRANSPORT: WATER WAY PASSENGER TRANSPORTATION

YoY % = -0.2

MoM % = -2.4

# Average Transport Fare by Categories <a href="#">-Bayelsa State</a>



#### **OCTOBER 2018**



BUS JOURNEY WITHIN CITY, PER DROP CONSTANT ROUTE

N170.00



BUS JOURNEY INTERCITY, STATE ROUTE, CHARGE PER PERSON

N1233.33



AIR FARE CHARGE FOR SPECIFIED ROUTES SINGLE JOURNEY

N32500.00



JOURNEY BY MOTORCYCLE (OKADA) PER DROP

N160.00



WATER TRANSPORT: WATER WAY PASSENGER TRANSPORTATION

N2125.00

#### **SEPTEMBER 2018**



BUS JOURNEY WITHIN CITY, PER DROP CONSTANT ROUTE

N165.50



BUS JOURNEY INTERCITY, STATE ROUTE, CHARGE PER PERSON

N1300.00



AIR FARE CHARGE FOR SPECIFIED ROUTES SINGLE JOURNEY

N32600.00



JOURNEY BY MOTORCYCLE (OKADA) PER DROP

N155.00



WATER TRANSPORT: WATER WAY PASSENGER TRANSPORTATION

N2150.00

### YoY % & MoM %



BUS JOURNEY WITHIN CITY, PER DROP CONSTANT ROUTE

YoY % = 13.3 MoM % = 2.7



BUS JOURNEY INTERCITY, STATE ROUTE, CHARGE PER PERSON

> YoY % = 23.3 MoM % = -5.1



AIR FARE CHARGE FOR SPECIFIED ROUTES SINGLE JOURNEY

YoY % = 1.6 MoM % = -0.3



JOURNEY BY MOTORCYCLE (OKADA) PER DROP

YoY % = -0.2 MoM % = 3.2



WATER TRANSPORT: WATER WAY PASSENGER TRANSPORTATION

YoY % = 6.3

MoM % = -1.2

# Average Transport Fare by Categories -Benue State



#### **OCTOBER 2018**



BUS JOURNEY WITHIN CITY, PER DROP CONSTANT ROUTE

N220.00



BUS JOURNEY INTERCITY, STATE ROUTE, CHARGE PER PERSON

N2200.00



AIR FARE CHARGE FOR SPECIFIED ROUTES SINGLE JOURNEY

N35000.00



JOURNEY BY MOTORCYCLE (OKADA) PER DROP

N90.00



WATER TRANSPORT: WATER WAY PASSENGER TRANSPORTATION

N375.00

#### **SEPTEMBER 2018**



BUS JOURNEY WITHIN CITY, PER DROP CONSTANT ROUTE

N225.00



BUS JOURNEY INTERCITY, STATE ROUTE, CHARGE PER PERSON

N2050.00



AIR FARE CHARGE FOR SPECIFIED ROUTES SINGLE JOURNEY

N36550.00



JOURNEY BY MOTORCYCLE (OKADA) PER DROP

N95.00



WATER TRANSPORT: WATER WAY PASSENGER TRANSPORTATION

N370.00

### YoY % & MoM %



BUS JOURNEY WITHIN CITY, PER DROP CONSTANT ROUTE

YoY % = 61.0 MoM % = -2.2



BUS JOURNEY INTERCITY, STATE ROUTE, CHARGE PER PERSON

> YoY % = -0.9 MoM % = 7.3



AIR FARE CHARGE FOR SPECIFIED ROUTES SINGLE JOURNEY

YoY % = 13.5 MoM % = -4.2



JOURNEY BY MOTORCYCLE (OKADA) PER DROP

YoY % = 5.3 MoM % = -5.3



WATER TRANSPORT: WATER WAY PASSENGER TRANSPORTATION

YoY % = -22.7

MoM % = 1.4

# **Average Transport Fare by Categories**-Borno State



#### **OCTOBER 2018**



BUS JOURNEY WITHIN CITY, PER DROP CONSTANT ROUTE

N149.00



BUS JOURNEY INTERCITY, STATE ROUTE, CHARGE PER PERSON

N2800.00



AIR FARE CHARGE FOR SPECIFIED ROUTES SINGLE JOURNEY

N33000.00



JOURNEY BY MOTORCYCLE (OKADA) PER DROP

N87.00



WATER TRANSPORT: WATER WAY PASSENGER TRANSPORTATION

N150.00

#### **SEPTEMBER 2018**



BUS JOURNEY WITHIN CITY, PER DROP CONSTANT ROUTE

N130.00



BUS JOURNEY INTERCITY, STATE ROUTE, CHARGE PER PERSON

N2790.00



AIR FARE CHARGE FOR SPECIFIED ROUTES SINGLE JOURNEY

N32000.00



JOURNEY BY MOTORCYCLE (OKADA) PER DROP

N85.00



WATER TRANSPORT: WATER WAY PASSENGER TRANSPORTATION

N140.00

### YoY % & MoM %



BUS JOURNEY WITHIN CITY, PER DROP CONSTANT ROUTE

YoY % = 112.9 MoM % = 14.6



BUS JOURNEY INTERCITY, STATE ROUTE, CHARGE PER PERSON

> YoY % = 24.7 MoM % = 0.4



AIR FARE CHARGE FOR SPECIFIED ROUTES SINGLE JOURNEY

YoY % = -6.8 MoM % = 3.1



JOURNEY BY MOTORCYCLE (OKADA) PER DROP

YoY % = 45.0 MoM % = 2.4



WATER TRANSPORT: WATER WAY PASSENGER TRANSPORTATION

YoY % = 0.0 MoM % = 7.1

# Average Transport Fare by Categories - Cross River State



#### **OCTOBER 2018**



BUS JOURNEY WITHIN CITY, PER DROP CONSTANT ROUTE

N325.71



BUS JOURNEY INTERCITY, STATE ROUTE, CHARGE PER PERSON

N1415.79



AIR FARE CHARGE FOR SPECIFIED ROUTES SINGLE JOURNEY

N32642.25



JOURNEY BY MOTORCYCLE (OKADA) PER DROP

N153.16



WATER TRANSPORT: WATER WAY PASSENGER TRANSPORTATION

N1250.00

#### **SEPTEMBER 2018**



BUS JOURNEY WITHIN CITY, PER DROP CONSTANT ROUTE

N300.00



BUS JOURNEY INTERCITY, STATE ROUTE, CHARGE PER PERSON

N1400.00



AIR FARE CHARGE FOR SPECIFIED ROUTES SINGLE JOURNEY

N32700.00



JOURNEY BY MOTORCYCLE (OKADA) PER DROP

N150.00



WATER TRANSPORT: WATER WAY PASSENGER TRANSPORTATION

N1270.00

### YoY % & MoM %



BUS JOURNEY WITHIN CITY, PER DROP CONSTANT ROUTE

YoY % = 32.2 MoM % = 8.6



BUS JOURNEY INTERCITY, STATE ROUTE, CHARGE PER PERSON

> YoY % = 13.5 MoM % = 1.1



AIR FARE CHARGE FOR SPECIFIED ROUTES SINGLE JOURNEY

YoY % = -9.3 MoM % = -0.2



JOURNEY BY MOTORCYCLE (OKADA) PER DROP

YoY % = 6.2 MoM % = 2.1



WATER TRANSPORT: WATER WAY PASSENGER TRANSPORTATION

YoY % = -11.3

MoM % = -1.6

# Average Transport Fare by Categories -Delta State



#### **OCTOBER 2018**



BUS JOURNEY WITHIN CITY, PER DROP CONSTANT ROUTE

N158.25



BUS JOURNEY INTERCITY, STATE ROUTE, CHARGE PER PERSON

N1320.83



AIR FARE CHARGE FOR SPECIFIED ROUTES SINGLE JOURNEY

N35000.00



JOURNEY BY MOTORCYCLE (OKADA) PER DROP

N107.27



WATER TRANSPORT: WATER WAY PASSENGER TRANSPORTATION

N1558.33

#### **SEPTEMBER 2018**



BUS JOURNEY WITHIN CITY, PER DROP CONSTANT ROUTE

N155.00



BUS JOURNEY INTERCITY, STATE ROUTE, CHARGE PER PERSON

N1298.00



AIR FARE CHARGE FOR SPECIFIED ROUTES SINGLE JOURNEY

N35000.00



JOURNEY BY MOTORCYCLE (OKADA) PER DROP

N95.00



WATER TRANSPORT: WATER WAY PASSENGER TRANSPORTATION

N1555.00

### YoY % & MoM %



BUS JOURNEY WITHIN CITY, PER DROP CONSTANT ROUTE

YoY % = 54.9 MoM % = 2.1



BUS JOURNEY INTERCITY, STATE ROUTE, CHARGE PER PERSON

> YoY % = -3.7 MoM % = 1.8



AIR FARE CHARGE FOR SPECIFIED ROUTES SINGLE JOURNEY

YoY % = -5.4 MoM % = 0.0



JOURNEY BY MOTORCYCLE (OKADA) PER DROP

YoY % = 62.2 MoM % = 12.9



WATER TRANSPORT: WATER WAY PASSENGER TRANSPORTATION

YoY % = 9.4

MoM % = 0.2

# Average Transport Fare by Categories -Ebonyi State



#### **OCTOBER 2018**



BUS JOURNEY WITHIN CITY, PER DROP CONSTANT ROUTE

N244.00



BUS JOURNEY INTERCITY, STATE ROUTE, CHARGE PER PERSON

N1654.29



AIR FARE CHARGE FOR SPECIFIED ROUTES SINGLE JOURNEY

N32000.00



JOURNEY BY MOTORCYCLE (OKADA) PER DROP

N188.57



WATER TRANSPORT: WATER WAY PASSENGER TRANSPORTATION

N420.00

#### **SEPTEMBER 2018**



BUS JOURNEY WITHIN CITY, PER DROP CONSTANT ROUTE

N240.00



BUS JOURNEY INTERCITY, STATE ROUTE, CHARGE PER PERSON

N1620.00



AIR FARE CHARGE FOR SPECIFIED ROUTES SINGLE JOURNEY

N32100.00



JOURNEY BY MOTORCYCLE (OKADA) PER DROP

N170.00



WATER TRANSPORT: WATER WAY PASSENGER TRANSPORTATION

N415.00

### YoY % & MoM %



BUS JOURNEY WITHIN CITY, PER DROP CONSTANT ROUTE

YoY % = 35.6 MoM % = 1.7



BUS JOURNEY INTERCITY, STATE ROUTE, CHARGE PER PERSON

> YoY % = 44.8 MoM % = 2.1



AIR FARE CHARGE FOR SPECIFIED ROUTES SINGLE JOURNEY

YoY % = -1.5 MoM % = -0.3



JOURNEY BY MOTORCYCLE (OKADA) PER DROP

YoY % = 57.1 MoM % = 10.9



WATER TRANSPORT: WATER WAY PASSENGER TRANSPORTATION

YoY % = 23.5

MoM % = 1.2

# Average Transport Fare by Categories -Edo State



#### **OCTOBER 2018**



BUS JOURNEY WITHIN CITY, PER DROP CONSTANT ROUTE

N228.00



BUS JOURNEY INTERCITY, STATE ROUTE, CHARGE PER PERSON

N1691.67



AIR FARE CHARGE FOR SPECIFIED ROUTES SINGLE JOURNEY

N38500.00



JOURNEY BY MOTORCYCLE (OKADA) PER DROP

N196.67



WATER TRANSPORT: WATER WAY PASSENGER TRANSPORTATION

N983.33

#### **SEPTEMBER 2018**



BUS JOURNEY WITHIN CITY, PER DROP CONSTANT ROUTE

N215.00



BUS JOURNEY INTERCITY, STATE ROUTE, CHARGE PER PERSON

N1600.00



AIR FARE CHARGE FOR SPECIFIED ROUTES SINGLE JOURNEY

N39950.00



JOURNEY BY MOTORCYCLE (OKADA) PER DROP

N180.00



WATER TRANSPORT: WATER WAY PASSENGER TRANSPORTATION

N1000.00

### **YoY % & MoM %**



BUS JOURNEY WITHIN CITY, PER DROP CONSTANT ROUTE

YoY % = 42.5 MoM % = 6.0



BUS JOURNEY INTERCITY, STATE ROUTE, CHARGE PER PERSON

> YoY % = 46.3 MoM % = 5.7



AIR FARE CHARGE FOR SPECIFIED ROUTES SINGLE JOURNEY

YoY % = -2.5 MoM % = -3.6



JOURNEY BY MOTORCYCLE (OKADA) PER DROP

YoY % = 22.9 MoM % = 9.3



WATER TRANSPORT: WATER WAY PASSENGER TRANSPORTATION

YoY % = 6.3

MoM % = -1.7

# Average Transport Fare by Categories -Ekiti State



#### **OCTOBER 2018**



BUS JOURNEY WITHIN CITY, PER DROP CONSTANT ROUTE

N248.33



BUS JOURNEY INTERCITY, STATE ROUTE, CHARGE PER PERSON

N2500.00



AIR FARE CHARGE FOR SPECIFIED ROUTES SINGLE JOURNEY

N29000.00



JOURNEY BY MOTORCYCLE (OKADA) PER DROP

N92.00



WATER TRANSPORT: WATER WAY PASSENGER TRANSPORTATION

N450.00

#### **SEPTEMBER 2018**



BUS JOURNEY WITHIN CITY, PER DROP CONSTANT ROUTE

N230.00



BUS JOURNEY INTERCITY, STATE ROUTE, CHARGE PER PERSON

N2390.00



AIR FARE CHARGE FOR SPECIFIED ROUTES SINGLE JOURNEY

N28900.00



JOURNEY BY MOTORCYCLE (OKADA) PER DROP

N80.00



WATER TRANSPORT: WATER WAY PASSENGER TRANSPORTATION

N450.00

### YoY % & MoM %



BUS JOURNEY WITHIN CITY, PER DROP CONSTANT ROUTE

YoY % = 22.6 MoM % = 8.0



BUS JOURNEY INTERCITY, STATE ROUTE, CHARGE PER PERSON

> YoY % = 75.4 MoM % = 4.6



AIR FARE CHARGE FOR SPECIFIED ROUTES SINGLE JOURNEY

YoY % = 7.4 MoM % = 0.3



JOURNEY BY MOTORCYCLE (OKADA) PER DROP

YoY % = 81.3 MoM % = 15.0



WATER TRANSPORT: WATER WAY PASSENGER TRANSPORTATION

YoY % = -10.0

MoM % = 0.0

# Average Transport Fare by Categories -Enugu State



#### **OCTOBER 2018**



BUS JOURNEY WITHIN CITY, PER DROP CONSTANT ROUTE

N160.00



BUS JOURNEY INTERCITY, STATE ROUTE, CHARGE PER PERSON

N1177.50



AIR FARE CHARGE FOR SPECIFIED ROUTES SINGLE JOURNEY

N32500.00



JOURNEY BY MOTORCYCLE (OKADA) PER DROP

N188.36



WATER TRANSPORT: WATER WAY PASSENGER TRANSPORTATION

N550.00

#### **SEPTEMBER 2018**



BUS JOURNEY WITHIN CITY, PER DROP CONSTANT ROUTE

N155.00



BUS JOURNEY INTERCITY, STATE ROUTE, CHARGE PER PERSON

N1150.00



AIR FARE CHARGE FOR SPECIFIED ROUTES SINGLE JOURNEY

N32500.00



JOURNEY BY MOTORCYCLE (OKADA) PER DROP

N185.00



WATER TRANSPORT: WATER WAY PASSENGER TRANSPORTATION

N540.00

### **YoY % & MoM %**



BUS JOURNEY WITHIN CITY, PER DROP CONSTANT ROUTE

YoY % = 65.8 MoM % = 3.2



BUS JOURNEY INTERCITY, STATE ROUTE, CHARGE PER PERSON

> YoY % = 8.4 MoM % = 2.4



AIR FARE CHARGE FOR SPECIFIED ROUTES SINGLE JOURNEY

YoY % = -5.8 MoM % = 0.0



JOURNEY BY MOTORCYCLE (OKADA) PER DROP

YoY % = 38.0 MoM % = 1.8



WATER TRANSPORT: WATER WAY PASSENGER TRANSPORTATION

YoY % = 7.7 MoM % = 1.9

# **Average Transport Fare by Categories**-Gombe State



#### **OCTOBER 2018**



BUS JOURNEY WITHIN CITY, PER DROP CONSTANT ROUTE

N166.25



BUS JOURNEY INTERCITY, STATE ROUTE, CHARGE PER PERSON

N1787.50



AIR FARE CHARGE FOR SPECIFIED ROUTES SINGLE JOURNEY

N36500.00



JOURNEY BY MOTORCYCLE (OKADA) PER DROP

N86.25



WATER TRANSPORT: WATER WAY PASSENGER TRANSPORTATION

N200.00

#### **SEPTEMBER 2018**



BUS JOURNEY WITHIN CITY, PER DROP CONSTANT ROUTE

N160.95



BUS JOURNEY INTERCITY, STATE ROUTE, CHARGE PER PERSON

N1680.00



AIR FARE CHARGE FOR SPECIFIED ROUTES SINGLE JOURNEY

N35370.00



JOURNEY BY MOTORCYCLE (OKADA) PER DROP

N85.00



WATER TRANSPORT: WATER WAY PASSENGER TRANSPORTATION

N200.00

### YoY % & MoM %



BUS JOURNEY WITHIN CITY, PER DROP CONSTANT ROUTE

YoY % = 40.2 MoM % = 3.3



BUS JOURNEY INTERCITY, STATE ROUTE, CHARGE PER PERSON

> YoY % = 43.6 MoM % = 6.4



AIR FARE CHARGE FOR SPECIFIED ROUTES SINGLE JOURNEY

YoY % = 7.4 MoM % = 3.2



JOURNEY BY MOTORCYCLE (OKADA) PER DROP

YoY % = 12.9 MoM % = 1.5



WATER TRANSPORT: WATER WAY PASSENGER TRANSPORTATION

YoY % = 13.9

MoM % = 0.0

# Average Transport Fare by Categories -Imo State



#### **OCTOBER 2018**



BUS JOURNEY WITHIN CITY, PER DROP CONSTANT ROUTE

N178.10



BUS JOURNEY INTERCITY, STATE ROUTE, CHARGE PER PERSON

N2175.37



AIR FARE CHARGE FOR SPECIFIED ROUTES SINGLE JOURNEY

N32150.00



JOURNEY BY MOTORCYCLE (OKADA) PER DROP

N198.42



WATER TRANSPORT: WATER WAY PASSENGER TRANSPORTATION

N460.00

#### **SEPTEMBER 2018**



BUS JOURNEY WITHIN CITY, PER DROP CONSTANT ROUTE

N160.00



BUS JOURNEY INTERCITY, STATE ROUTE, CHARGE PER PERSON

N2160.00



AIR FARE CHARGE FOR SPECIFIED ROUTES SINGLE JOURNEY

N32150.00



JOURNEY BY MOTORCYCLE (OKADA) PER DROP

N190.00



WATER TRANSPORT: WATER WAY PASSENGER TRANSPORTATION

N465.00

### YoY % & MoM %



BUS JOURNEY WITHIN CITY, PER DROP CONSTANT ROUTE

YoY % = 50.0 MoM % = 11.3



BUS JOURNEY
INTERCITY,
STATE ROUTE,
CHARGE PER PERSON

YoY % = 51.1 MoM % = 0.7



AIR FARE CHARGE FOR SPECIFIED ROUTES SINGLE JOURNEY

YoY % = -1.1 MoM % = 0.0



JOURNEY BY MOTORCYCLE (OKADA) PER DROP

YoY % = 59.9 MoM % = 4.4



WATER TRANSPORT: WATER WAY PASSENGER TRANSPORTATION

YoY % = 1.1 MoM % = -1.1

# Average Transport Fare by Categories -Jigawa State



#### **OCTOBER 2018**



BUS JOURNEY WITHIN CITY, PER DROP CONSTANT ROUTE

N157.50



BUS JOURNEY INTERCITY, STATE ROUTE, CHARGE PER PERSON

N1263.64



AIR FARE CHARGE FOR SPECIFIED ROUTES SINGLE JOURNEY

N39000.00



JOURNEY BY MOTORCYCLE (OKADA) PER DROP

N76.75



WATER TRANSPORT: WATER WAY PASSENGER TRANSPORTATION

N558.00

#### **SEPTEMBER 2018**



BUS JOURNEY WITHIN CITY, PER DROP CONSTANT ROUTE

N145.00



BUS JOURNEY INTERCITY, STATE ROUTE, CHARGE PER PERSON

N1230.00



AIR FARE CHARGE FOR SPECIFIED ROUTES SINGLE JOURNEY

N39000.00



JOURNEY BY MOTORCYCLE (OKADA) PER DROP

N70.00



WATER TRANSPORT: WATER WAY PASSENGER TRANSPORTATION

N550.00

### YoY % & MoM %



BUS JOURNEY WITHIN CITY, PER DROP CONSTANT ROUTE

YoY % = 11.2 MoM % = 8.6



BUS JOURNEY INTERCITY, STATE ROUTE, CHARGE PER PERSON

> YoY % = 22.9 MoM % = 2.7



AIR FARE CHARGE FOR SPECIFIED ROUTES SINGLE JOURNEY

YoY % = -3.8 MoM % = 0.0



JOURNEY BY MOTORCYCLE (OKADA) PER DROP

YoY % = 22.5 MoM % = 9.6



WATER TRANSPORT: WATER WAY PASSENGER TRANSPORTATION

YoY % = 7.3

MoM % = 1.5

# Average Transport Fare by Categories -Kaduna State



#### **OCTOBER 2018**



BUS JOURNEY WITHIN CITY, PER DROP CONSTANT ROUTE

N185.00



BUS JOURNEY INTERCITY, STATE ROUTE, CHARGE PER PERSON

N1579.17



AIR FARE CHARGE FOR SPECIFIED ROUTES SINGLE JOURNEY

N32000.00



JOURNEY BY MOTORCYCLE (OKADA) PER DROP

N82.00



WATER TRANSPORT: WATER WAY PASSENGER TRANSPORTATION

N350.00

#### **SEPTEMBER 2018**



BUS JOURNEY WITHIN CITY, PER DROP CONSTANT ROUTE

N170.98



BUS JOURNEY INTERCITY, STATE ROUTE, CHARGE PER PERSON

N1555.00



AIR FARE CHARGE FOR SPECIFIED ROUTES SINGLE JOURNEY

N31500.00



JOURNEY BY MOTORCYCLE (OKADA) PER DROP

N80.00



WATER TRANSPORT: WATER WAY PASSENGER TRANSPORTATION

N350.00

### YoY % & MoM %



BUS JOURNEY WITHIN CITY, PER DROP CONSTANT ROUTE

YoY % = 54.2 MoM % = 8.2



BUS JOURNEY INTERCITY, STATE ROUTE, CHARGE PER PERSON

> YoY % = 54.1 MoM % = 1.6



AIR FARE CHARGE FOR SPECIFIED ROUTES SINGLE JOURNEY

YoY % = 6.7 MoM % = 1.6



JOURNEY BY MOTORCYCLE (OKADA) PER DROP

YoY % = 7.4 MoM % = 2.5



WATER TRANSPORT: WATER WAY PASSENGER TRANSPORTATION

YoY % = 9.3

MoM % = 0.0

# Average Transport Fare by Categories -Kano State



#### **OCTOBER 2018**



BUS JOURNEY WITHIN CITY, PER DROP CONSTANT ROUTE

N208.57



BUS JOURNEY INTERCITY, STATE ROUTE, CHARGE PER PERSON

N1490.00



AIR FARE CHARGE FOR SPECIFIED ROUTES SINGLE JOURNEY

N33000.00



JOURNEY BY MOTORCYCLE (OKADA) PER DROP

N87.00



WATER TRANSPORT: WATER WAY PASSENGER TRANSPORTATION

N350.00

#### **SEPTEMBER 2018**



BUS JOURNEY WITHIN CITY, PER DROP CONSTANT ROUTE

N199.00



BUS JOURNEY INTERCITY, STATE ROUTE, CHARGE PER PERSON

N1500.00



AIR FARE CHARGE FOR SPECIFIED ROUTES SINGLE JOURNEY

N32000.00



JOURNEY BY MOTORCYCLE (OKADA) PER DROP

N85.00



WATER TRANSPORT: WATER WAY PASSENGER TRANSPORTATION

N375.00

### YoY % & MoM %



BUS JOURNEY WITHIN CITY, PER DROP CONSTANT ROUTE

YoY % = 19.2 MoM % = 4.8



BUS JOURNEY INTERCITY, STATE ROUTE, CHARGE PER PERSON

> YoY % = 69.0 MoM % = -0.7



AIR FARE CHARGE FOR SPECIFIED ROUTES SINGLE JOURNEY

YoY % = 3.1 MoM % = 3.1



JOURNEY BY MOTORCYCLE (OKADA) PER DROP

YoY % = 8.8 MoM % = 2.4



WATER TRANSPORT: WATER WAY PASSENGER TRANSPORTATION

YoY % =-4.3

MoM % = -6.7

# Average Transport Fare by Categories -Katsina State



#### **OCTOBER 2018**



BUS JOURNEY WITHIN CITY, PER DROP CONSTANT ROUTE

N219.33



BUS JOURNEY INTERCITY, STATE ROUTE, CHARGE PER PERSON

N1644.44



AIR FARE CHARGE FOR SPECIFIED ROUTES SINGLE JOURNEY

N25000.00



JOURNEY BY MOTORCYCLE (OKADA) PER DROP

N85.00



WATER TRANSPORT: WATER WAY PASSENGER TRANSPORTATION

N450.00

#### **SEPTEMBER 2018**



BUS JOURNEY WITHIN CITY, PER DROP CONSTANT ROUTE

N210.00



BUS JOURNEY INTERCITY, STATE ROUTE, CHARGE PER PERSON

N1530.00



AIR FARE CHARGE FOR SPECIFIED ROUTES SINGLE JOURNEY

N25000.00



JOURNEY BY MOTORCYCLE (OKADA) PER DROP

N80.00



WATER TRANSPORT: WATER WAY PASSENGER TRANSPORTATION

N470.00

### **YoY % & MoM %**



BUS JOURNEY WITHIN CITY, PER DROP CONSTANT ROUTE

YoY % = 220.2 MoM % = 4.4



BUS JOURNEY INTERCITY, STATE ROUTE, CHARGE PER PERSON

> YoY % = 80.5 MoM % = 7.5



AIR FARE CHARGE FOR SPECIFIED ROUTES SINGLE JOURNEY

YoY % = 4.2 MoM % = 0.0



JOURNEY BY MOTORCYCLE (OKADA) PER DROP

YoY % = 64.9 MoM % = 6.3



WATER TRANSPORT: WATER WAY PASSENGER TRANSPORTATION

YoY % = -8.6

MoM % = -4.3

# Average Transport Fare by Categories -Kebbi State



#### **OCTOBER 2018**



BUS JOURNEY WITHIN CITY, PER DROP CONSTANT ROUTE

N230.00



BUS JOURNEY INTERCITY, STATE ROUTE, CHARGE PER PERSON

N1700.00



AIR FARE CHARGE FOR SPECIFIED ROUTES SINGLE JOURNEY

N30500.00



JOURNEY BY MOTORCYCLE (OKADA) PER DROP

N82.14



WATER TRANSPORT: WATER WAY PASSENGER TRANSPORTATION

N255.00

#### **SEPTEMBER 2018**



BUS JOURNEY WITHIN CITY, PER DROP CONSTANT ROUTE

N225.00



BUS JOURNEY INTERCITY, STATE ROUTE, CHARGE PER PERSON

N1660.00



AIR FARE CHARGE FOR SPECIFIED ROUTES SINGLE JOURNEY

N30500.00



JOURNEY BY MOTORCYCLE (OKADA) PER DROP

N75.00



WATER TRANSPORT: WATER WAY PASSENGER TRANSPORTATION

N250.00

### YoY % & MoM %



BUS JOURNEY WITHIN CITY, PER DROP CONSTANT ROUTE

YoY % = 135.0 MoM % = 2.2



BUS JOURNEY INTERCITY, STATE ROUTE, CHARGE PER PERSON

> YoY % = 30.8 MoM % = 2.4



AIR FARE CHARGE FOR SPECIFIED ROUTES SINGLE JOURNEY

YoY % = 1.7 MoM % = 0.0



JOURNEY BY MOTORCYCLE (OKADA) PER DROP

YoY % = 41.6 MoM % = 9.5



WATER TRANSPORT: WATER WAY PASSENGER TRANSPORTATION

YoY % = 4.1 MoM % = 2.0

# Average Transport Fare by Categories -Kogi State



#### **OCTOBER 2018**



BUS JOURNEY WITHIN CITY, PER DROP CONSTANT ROUTE

N178.00



BUS JOURNEY INTERCITY, STATE ROUTE, CHARGE PER PERSON

N2000.00



AIR FARE CHARGE FOR SPECIFIED ROUTES SINGLE JOURNEY

N26000.00



JOURNEY BY MOTORCYCLE (OKADA) PER DROP

N156.50



WATER TRANSPORT: WATER WAY PASSENGER TRANSPORTATION

N400.00

#### **SEPTEMBER 2018**



BUS JOURNEY WITHIN CITY, PER DROP CONSTANT ROUTE

N165.00



BUS JOURNEY INTERCITY, STATE ROUTE, CHARGE PER PERSON

N2150.00



AIR FARE CHARGE FOR SPECIFIED ROUTES SINGLE JOURNEY

N25800.00



JOURNEY BY MOTORCYCLE (OKADA) PER DROP

N120.00



WATER TRANSPORT: WATER WAY PASSENGER TRANSPORTATION

N400.00

### YoY % & MoM %



BUS JOURNEY WITHIN CITY, PER DROP CONSTANT ROUTE

YoY % = 42.4 MoM % = 7.9



BUS JOURNEY INTERCITY, STATE ROUTE, CHARGE PER PERSON

> YoY % = 36.4 MoM % = -7.0



AIR FARE CHARGE FOR SPECIFIED ROUTES SINGLE JOURNEY

YoY % = 3.7 MoM % = 0.8



JOURNEY BY MOTORCYCLE (OKADA) PER DROP

YoY % = 64.7 MoM % = 30.4



WATER TRANSPORT: WATER WAY PASSENGER TRANSPORTATION

YoY % = 14.3

MoM % = 0.0

# Average Transport Fare by Categories -Kwara State



#### **OCTOBER 2018**



BUS JOURNEY WITHIN CITY, PER DROP CONSTANT ROUTE

N150.00



BUS JOURNEY INTERCITY, STATE ROUTE, CHARGE PER PERSON

N1702.86



AIR FARE CHARGE FOR SPECIFIED ROUTES SINGLE JOURNEY

N32000.00



JOURNEY BY MOTORCYCLE (OKADA) PER DROP

N125.00



WATER TRANSPORT: WATER WAY PASSENGER TRANSPORTATION

N500.00

#### **SEPTEMBER 2018**



BUS JOURNEY WITHIN CITY, PER DROP CONSTANT ROUTE

N140.00



BUS JOURNEY INTERCITY, STATE ROUTE, CHARGE PER PERSON

N1550.00



AIR FARE CHARGE FOR SPECIFIED ROUTES SINGLE JOURNEY

N32000.00



JOURNEY BY MOTORCYCLE (OKADA) PER DROP

N110.00



WATER TRANSPORT: WATER WAY PASSENGER TRANSPORTATION

N510.00

### YoY % & MoM %



BUS JOURNEY WITHIN CITY, PER DROP CONSTANT ROUTE

YoY % = -4.3 MoM % = 7.1



BUS JOURNEY INTERCITY, STATE ROUTE, CHARGE PER PERSON

> YoY % = -6.9 MoM % = 9.9



AIR FARE CHARGE FOR SPECIFIED ROUTES SINGLE JOURNEY

YoY % = -8.6 MoM % = 0.0



JOURNEY BY MOTORCYCLE (OKADA) PER DROP

YoY % = 92.3 MoM % = 13.6



WATER TRANSPORT: WATER WAY PASSENGER TRANSPORTATION

YoY % = 0.0

MoM % = -2.0

# **Average Transport Fare by Categories**-Lagos State



#### **OCTOBER 2018**



BUS JOURNEY WITHIN CITY, PER DROP CONSTANT ROUTE

N241.43



BUS JOURNEY INTERCITY, STATE ROUTE, CHARGE PER PERSON

N2245.45



AIR FARE CHARGE FOR SPECIFIED ROUTES SINGLE JOURNEY

N40000.00



JOURNEY BY MOTORCYCLE (OKADA) PER DROP

N158.18



WATER TRANSPORT: WATER WAY PASSENGER TRANSPORTATION

N500.00

#### **SEPTEMBER 2018**



BUS JOURNEY WITHIN CITY, PER DROP CONSTANT ROUTE

N240.00



BUS JOURNEY INTERCITY, STATE ROUTE, CHARGE PER PERSON

N2180.00



AIR FARE CHARGE FOR SPECIFIED ROUTES SINGLE JOURNEY

N41500.00



JOURNEY BY MOTORCYCLE (OKADA) PER DROP

N120.00



WATER TRANSPORT: WATER WAY PASSENGER TRANSPORTATION

N520.00

### YoY % & MoM %



BUS JOURNEY WITHIN CITY, PER DROP CONSTANT ROUTE

YoY % = 41.6 MoM % = 0.6



BUS JOURNEY INTERCITY, STATE ROUTE, CHARGE PER PERSON

> YoY % =-2.6 MoM % = 3.0



AIR FARE CHARGE FOR SPECIFIED ROUTES SINGLE JOURNEY

YoY % = 11.7 MoM % = -3.6



JOURNEY BY MOTORCYCLE (OKADA) PER DROP

YoY % = 26.1 MoM % = 31.8



WATER TRANSPORT: WATER WAY PASSENGER TRANSPORTATION

YoY % = -4.3

MoM % = -3.8

# Average Transport Fare by Categories -Nasarawa State



#### **OCTOBER 2018**



BUS JOURNEY WITHIN CITY, PER DROP CONSTANT ROUTE

N270.00



BUS JOURNEY INTERCITY, STATE ROUTE, CHARGE PER PERSON

N1500.00



AIR FARE CHARGE FOR SPECIFIED ROUTES SINGLE JOURNEY

N25500.00



JOURNEY BY MOTORCYCLE (OKADA) PER DROP

N145.43



WATER TRANSPORT: WATER WAY PASSENGER TRANSPORTATION

N400.00

#### **SEPTEMBER 2018**



BUS JOURNEY WITHIN CITY, PER DROP CONSTANT ROUTE

N258.00



BUS JOURNEY INTERCITY, STATE ROUTE, CHARGE PER PERSON

N1360.00



AIR FARE CHARGE FOR SPECIFIED ROUTES SINGLE JOURNEY

N25900.00



JOURNEY BY MOTORCYCLE (OKADA) PER DROP

N125.00



WATER TRANSPORT: WATER WAY PASSENGER TRANSPORTATION

N410.00

### YoY % & MoM %



BUS JOURNEY WITHIN CITY, PER DROP CONSTANT ROUTE

YoY % = 86.2 MoM % = 4.7



BUS JOURNEY INTERCITY, STATE ROUTE, CHARGE PER PERSON

> YoY % = 28.2 MoM % = 10.3



AIR FARE CHARGE FOR SPECIFIED ROUTES SINGLE JOURNEY

YoY % =-7.5 MoM % = -1.5



JOURNEY BY MOTORCYCLE (OKADA) PER DROP

YoY % = 105.3 MoM % = 16.3



WATER TRANSPORT: WATER WAY PASSENGER TRANSPORTATION

YoY % = 5.3

MoM % = -2.4

# Average Transport Fare by Categories -Niger State



#### **OCTOBER 2018**



BUS JOURNEY WITHIN CITY, PER DROP CONSTANT ROUTE

N150.00



BUS JOURNEY INTERCITY, STATE ROUTE, CHARGE PER PERSON

N1387.50



AIR FARE CHARGE FOR SPECIFIED ROUTES SINGLE JOURNEY

N30000.00



JOURNEY BY MOTORCYCLE (OKADA) PER DROP

N85.00



WATER TRANSPORT: WATER WAY PASSENGER TRANSPORTATION

N290.00

#### **SEPTEMBER 2018**



BUS JOURNEY WITHIN CITY, PER DROP CONSTANT ROUTE

N145.00



BUS JOURNEY INTERCITY, STATE ROUTE, CHARGE PER PERSON

N1260.00



AIR FARE CHARGE FOR SPECIFIED ROUTES SINGLE JOURNEY

N29550.00



JOURNEY BY MOTORCYCLE (OKADA) PER DROP

N85.00



WATER TRANSPORT: WATER WAY PASSENGER TRANSPORTATION

N298.00

### YoY % & MoM %



BUS JOURNEY WITHIN CITY, PER DROP CONSTANT ROUTE

YoY % = 49.2 MoM % = 3.4



BUS JOURNEY INTERCITY, STATE ROUTE, CHARGE PER PERSON

> YoY % = -36.9 MoM % = 10.1



AIR FARE CHARGE FOR SPECIFIED ROUTES SINGLE JOURNEY

YoY % = -1.6 MoM % = 1.5



JOURNEY BY MOTORCYCLE (OKADA) PER DROP

YoY % =69.6 MoM % =0.0



WATER TRANSPORT: WATER WAY PASSENGER TRANSPORTATION

YoY % = -9.4

MoM % = -2.7

# **Average Transport Fare by Categories**-Ogun State



#### **OCTOBER 2018**



BUS JOURNEY WITHIN CITY, PER DROP CONSTANT ROUTE

N175.00



BUS JOURNEY INTERCITY, STATE ROUTE, CHARGE PER PERSON

N1300.00



AIR FARE CHARGE FOR SPECIFIED ROUTES SINGLE JOURNEY

N31000.00



JOURNEY BY MOTORCYCLE (OKADA) PER DROP

N210.59



WATER TRANSPORT: WATER WAY PASSENGER TRANSPORTATION

N860.00

#### **SEPTEMBER 2018**



BUS JOURNEY WITHIN CITY, PER DROP CONSTANT ROUTE

N168.00



BUS JOURNEY INTERCITY, STATE ROUTE, CHARGE PER PERSON

N2170.00



AIR FARE CHARGE FOR SPECIFIED ROUTES SINGLE JOURNEY

N31000.00



JOURNEY BY MOTORCYCLE (OKADA) PER DROP

N180.00



WATER TRANSPORT: WATER WAY PASSENGER TRANSPORTATION

N800.00

### YoY % & MoM %



BUS JOURNEY WITHIN CITY, PER DROP CONSTANT ROUTE

YoY % = 171.1 MoM % = 4.2



BUS JOURNEY INTERCITY, STATE ROUTE, CHARGE PER PERSON

YoY % = 3.9 MoM % = -40.1



AIR FARE CHARGE FOR SPECIFIED ROUTES SINGLE JOURNEY

YoY % = 3.3 MoM % = 0.0



JOURNEY BY MOTORCYCLE (OKADA) PER DROP

YoY % = 79.1 MoM % =17.0



WATER TRANSPORT: WATER WAY PASSENGER TRANSPORTATION

YoY % = 14.6 MoM % = 7.5

# Average Transport Fare by Categories -Ondo State



#### **OCTOBER 2018**



BUS JOURNEY WITHIN CITY, PER DROP CONSTANT ROUTE

N170.00



BUS JOURNEY INTERCITY, STATE ROUTE, CHARGE PER PERSON

N1901.67



AIR FARE CHARGE FOR SPECIFIED ROUTES SINGLE JOURNEY

N33000.00



JOURNEY BY MOTORCYCLE (OKADA) PER DROP

N208.42



WATER TRANSPORT: WATER WAY PASSENGER TRANSPORTATION

N700.00

#### **SEPTEMBER 2018**



BUS JOURNEY WITHIN CITY, PER DROP CONSTANT ROUTE

N155.00



BUS JOURNEY INTERCITY, STATE ROUTE, CHARGE PER PERSON

N1780.00



AIR FARE CHARGE FOR SPECIFIED ROUTES SINGLE JOURNEY

N33000.00



JOURNEY BY MOTORCYCLE (OKADA) PER DROP

N200.00



WATER TRANSPORT: WATER WAY PASSENGER TRANSPORTATION

N730.00

### YoY % & MoM %



BUS JOURNEY WITHIN CITY, PER DROP CONSTANT ROUTE

YoY % = 47.1 MoM % = 9.7



BUS JOURNEY INTERCITY, STATE ROUTE, CHARGE PER PERSON

> YoY % = 38.6 MoM % = 6.8



AIR FARE CHARGE FOR SPECIFIED ROUTES SINGLE JOURNEY

YoY % =13.8 MoM % =0.0



JOURNEY BY MOTORCYCLE (OKADA) PER DROP

YoY % = 50.8 MoM % = 4.2



WATER TRANSPORT: WATER WAY PASSENGER TRANSPORTATION

YoY % =7.7

MoM % = -4.1

# Average Transport Fare by Categories -Osun State



#### **OCTOBER 2018**



BUS JOURNEY WITHIN CITY, PER DROP CONSTANT ROUTE

N158.33



BUS JOURNEY INTERCITY, STATE ROUTE, CHARGE PER PERSON

N1500.00



AIR FARE CHARGE FOR SPECIFIED ROUTES SINGLE JOURNEY

N25000.00



JOURNEY BY MOTORCYCLE (OKADA) PER DROP

N165.63



WATER TRANSPORT: WATER WAY PASSENGER TRANSPORTATION

N450.00

#### **SEPTEMBER 2018**



BUS JOURNEY WITHIN CITY, PER DROP CONSTANT ROUTE

N159.00



BUS JOURNEY INTERCITY, STATE ROUTE, CHARGE PER PERSON

N1540.00



AIR FARE CHARGE FOR SPECIFIED ROUTES SINGLE JOURNEY

N25000.00



JOURNEY BY MOTORCYCLE (OKADA) PER DROP

N150.00



WATER TRANSPORT: WATER WAY PASSENGER TRANSPORTATION

N465.00

### YoY % & MoM %



BUS JOURNEY WITHIN CITY, PER DROP CONSTANT ROUTE

YoY % = 49.5 MoM % = -0.4



BUS JOURNEY INTERCITY, STATE ROUTE, CHARGE PER PERSON

> YoY % = 11.8 MoM % =-2.6



AIR FARE CHARGE FOR SPECIFIED ROUTES SINGLE JOURNEY

YoY % =-9.1 MoM % = 0.0



JOURNEY BY MOTORCYCLE (OKADA) PER DROP

YoY % = 43.5 MoM % = 10.4



WATER TRANSPORT: WATER WAY PASSENGER TRANSPORTATION

YoY % = -6.3

MoM % = -3.2

# Average Transport Fare by Categories -Oyo State



#### **OCTOBER 2018**



BUS JOURNEY WITHIN CITY, PER DROP CONSTANT ROUTE

N182.86



BUS JOURNEY INTERCITY, STATE ROUTE, CHARGE PER PERSON

N1661.11



AIR FARE CHARGE FOR SPECIFIED ROUTES SINGLE JOURNEY

N24000.00



JOURNEY BY MOTORCYCLE (OKADA) PER DROP

N86.19



WATER TRANSPORT: WATER WAY PASSENGER TRANSPORTATION

N450.00

#### **SEPTEMBER 2018**



BUS JOURNEY WITHIN CITY, PER DROP CONSTANT ROUTE

N160.00



BUS JOURNEY INTERCITY, STATE ROUTE, CHARGE PER PERSON

N1655.00



AIR FARE CHARGE FOR SPECIFIED ROUTES SINGLE JOURNEY

N23500.00



JOURNEY BY MOTORCYCLE (OKADA) PER DROP

N80.00



WATER TRANSPORT: WATER WAY PASSENGER TRANSPORTATION

N450.00

### YoY % & MoM %



BUS JOURNEY WITHIN CITY, PER DROP CONSTANT ROUTE

YoY % = 21.5 MoM % = 14.3



BUS JOURNEY INTERCITY, STATE ROUTE, CHARGE PER PERSON

> YoY % =38.4 MoM % = 0.4



AIR FARE CHARGE FOR SPECIFIED ROUTES SINGLE JOURNEY

YoY % = -31.4 MoM % = 2.1



JOURNEY BY MOTORCYCLE (OKADA) PER DROP

YoY % = 20.6 MoM % =7.7



WATER TRANSPORT: WATER WAY PASSENGER TRANSPORTATION

YoY % =3.3

MoM % = 0.0

# Average Transport Fare by Categories -Plateau State



#### **OCTOBER 2018**



BUS JOURNEY WITHIN CITY, PER DROP CONSTANT ROUTE

N134.00



BUS JOURNEY INTERCITY, STATE ROUTE, CHARGE PER PERSON

N2215.63



AIR FARE CHARGE FOR SPECIFIED ROUTES SINGLE JOURNEY

N35600.00



JOURNEY BY MOTORCYCLE (OKADA) PER DROP

N94.38



WATER TRANSPORT: WATER WAY PASSENGER TRANSPORTATION

N300.00

#### **SEPTEMBER 2018**



BUS JOURNEY WITHIN CITY, PER DROP CONSTANT ROUTE

N125.00



BUS JOURNEY INTERCITY, STATE ROUTE, CHARGE PER PERSON

N2165.00



AIR FARE CHARGE FOR SPECIFIED ROUTES SINGLE JOURNEY

N36600.00



JOURNEY BY MOTORCYCLE (OKADA) PER DROP

N85.00



WATER TRANSPORT: WATER WAY PASSENGER TRANSPORTATION

N310.00

### YoY % & MoM %



BUS JOURNEY WITHIN CITY, PER DROP CONSTANT ROUTE

YoY % = 13.8 MoM % = 7.2



BUS JOURNEY INTERCITY, STATE ROUTE, CHARGE PER PERSON

> YoY % = 103.7 MoM % = 2.3



AIR FARE CHARGE FOR SPECIFIED ROUTES SINGLE JOURNEY

YoY % = 14.8 MoM % =-2.70



JOURNEY BY MOTORCYCLE (OKADA) PER DROP

YoY % =34.8 MoM % = 11.0



WATER TRANSPORT: WATER WAY PASSENGER TRANSPORTATION

YoY % =-2.6

MoM % = -3.2

# Average Transport Fare by Categories -Rivers State



#### **OCTOBER 2018**



BUS JOURNEY WITHIN CITY, PER DROP CONSTANT ROUTE

N133.85



BUS JOURNEY INTERCITY, STATE ROUTE, CHARGE PER PERSON

N1906.25



AIR FARE CHARGE FOR SPECIFIED ROUTES SINGLE JOURNEY

N32000.00



JOURNEY BY MOTORCYCLE (OKADA) PER DROP

N200.00



WATER TRANSPORT: WATER WAY PASSENGER TRANSPORTATION

N1666.67

#### **SEPTEMBER 2018**



BUS JOURNEY WITHIN CITY, PER DROP CONSTANT ROUTE

N125.00



BUS JOURNEY INTERCITY, STATE ROUTE, CHARGE PER PERSON

N1900.00



AIR FARE CHARGE FOR SPECIFIED ROUTES SINGLE JOURNEY

N32550.00



JOURNEY BY MOTORCYCLE (OKADA) PER DROP

N180.00



WATER TRANSPORT: WATER WAY PASSENGER TRANSPORTATION

N2100.00

### YoY % & MoM %



BUS JOURNEY WITHIN CITY, PER DROP CONSTANT ROUTE

YoY % = 28.0 MoM % = 7.1



BUS JOURNEY INTERCITY, STATE ROUTE, CHARGE PER PERSON

> YoY % = 41.7 MoM % = 0.3



AIR FARE CHARGE FOR SPECIFIED ROUTES SINGLE JOURNEY

YoY % = 5.8 MoM % = -1.7



JOURNEY BY MOTORCYCLE (OKADA) PER DROP

YoY % = 17.5 MoM % = 11.1



WATER TRANSPORT: WATER WAY PASSENGER TRANSPORTATION

YoY % = -4.8

MoM % = -20.6

# Average Transport Fare by Categories -Sokoto State



#### **OCTOBER 2018**



BUS JOURNEY WITHIN CITY, PER DROP CONSTANT ROUTE

N158.00



BUS JOURNEY INTERCITY, STATE ROUTE, CHARGE PER PERSON

N2666.67



AIR FARE CHARGE FOR SPECIFIED ROUTES SINGLE JOURNEY

N30500.00



JOURNEY BY MOTORCYCLE (OKADA) PER DROP

N94.00



WATER TRANSPORT: WATER WAY PASSENGER TRANSPORTATION

N400.00

#### **SEPTEMBER 2018**



BUS JOURNEY WITHIN CITY, PER DROP CONSTANT ROUTE

N145.00



BUS JOURNEY INTERCITY, STATE ROUTE, CHARGE PER PERSON

N2690.00



AIR FARE CHARGE FOR SPECIFIED ROUTES SINGLE JOURNEY

N31000.00



JOURNEY BY MOTORCYCLE (OKADA) PER DROP

N95.00



WATER TRANSPORT: WATER WAY PASSENGER TRANSPORTATION

N410.00

### **YoY % & MoM %**



BUS JOURNEY WITHIN CITY, PER DROP CONSTANT ROUTE

YoY % = 57.7 MoM % = 9.0



BUS JOURNEY INTERCITY, STATE ROUTE, CHARGE PER PERSON

> YoY % =61.6 MoM % = -0.9



AIR FARE CHARGE FOR SPECIFIED ROUTES SINGLE JOURNEY

YoY % = 1.7 MoM % = -1.6



JOURNEY BY MOTORCYCLE (OKADA) PER DROP

YoY % = -6.5 MoM % = -1.1



WATER TRANSPORT: WATER WAY PASSENGER TRANSPORTATION

**YoY** % = -17.1

MoM % = -2.4

# Average Transport Fare by Categories -Taraba State



#### **OCTOBER 2018**



BUS JOURNEY WITHIN CITY, PER DROP CONSTANT ROUTE

N185.00



BUS JOURNEY INTERCITY, STATE ROUTE, CHARGE PER PERSON

N1982.22



AIR FARE CHARGE FOR SPECIFIED ROUTES SINGLE JOURNEY

N25000.00



JOURNEY BY MOTORCYCLE (OKADA) PER DROP

N154.55



WATER TRANSPORT: WATER WAY PASSENGER TRANSPORTATION

N400.00

#### **SEPTEMBER 2018**



BUS JOURNEY WITHIN CITY, PER DROP CONSTANT ROUTE

N180.00



BUS JOURNEY INTERCITY, STATE ROUTE, CHARGE PER PERSON

N1985.00



AIR FARE CHARGE FOR SPECIFIED ROUTES SINGLE JOURNEY

N26000.00



JOURNEY BY MOTORCYCLE (OKADA) PER DROP

N146.00



WATER TRANSPORT: WATER WAY PASSENGER TRANSPORTATION

N430.00

### YoY % & MoM %



BUS JOURNEY WITHIN CITY, PER DROP CONSTANT ROUTE

YoY % =85.0 MoM % = 2.8



BUS JOURNEY INTERCITY, STATE ROUTE, CHARGE PER PERSON

> YoY % = 33.6 MoM % = -0.1



AIR FARE CHARGE FOR SPECIFIED ROUTES SINGLE JOURNEY

YoY % =-13.8 MoM % = -3.8



JOURNEY BY MOTORCYCLE (OKADA) PER DROP

YoY % = 36.4 MoM % = 5.9



WATER TRANSPORT: WATER WAY PASSENGER TRANSPORTATION

YoY % = -11.3

MoM % = -7.0

# Average Transport Fare by Categories -Yobe State



#### **OCTOBER 2018**



BUS JOURNEY WITHIN CITY, PER DROP CONSTANT ROUTE

N170.00



BUS JOURNEY INTERCITY, STATE ROUTE, CHARGE PER PERSON

N1250.00



AIR FARE CHARGE FOR SPECIFIED ROUTES SINGLE JOURNEY

N30500.00



JOURNEY BY MOTORCYCLE (OKADA) PER DROP

N140.00



WATER TRANSPORT: WATER WAY PASSENGER TRANSPORTATION

N300.00

#### **SEPTEMBER 2018**



BUS JOURNEY WITHIN CITY, PER DROP CONSTANT ROUTE

N155.00



BUS JOURNEY INTERCITY, STATE ROUTE, CHARGE PER PERSON

N1235.00



AIR FARE CHARGE FOR SPECIFIED ROUTES SINGLE JOURNEY

N30600.00



JOURNEY BY MOTORCYCLE (OKADA) PER DROP

N140.00



WATER TRANSPORT: WATER WAY PASSENGER TRANSPORTATION

N330.00

### YoY % & MoM %



BUS JOURNEY WITHIN CITY, PER DROP CONSTANT ROUTE

YoY % = 90.5 MoM % = 9.7



BUS JOURNEY INTERCITY, STATE ROUTE, CHARGE PER PERSON

> YoY % = 23.9 MoM % = 1.2



AIR FARE CHARGE FOR SPECIFIED ROUTES SINGLE JOURNEY

YoY % = 5.2 MoM % =-0.3



JOURNEY BY MOTORCYCLE (OKADA) PER DROP

YoY % = 81.9 MoM % =0.0



WATER TRANSPORT: WATER WAY PASSENGER TRANSPORTATION

YoY % = -11.8

MoM % = -9.1

# Average Transport Fare by Categories -Zamfara State



#### **OCTOBER 2018**



BUS JOURNEY WITHIN CITY, PER DROP CONSTANT ROUTE

N175.33



BUS JOURNEY INTERCITY, STATE ROUTE, CHARGE PER PERSON

N1291.67



AIR FARE CHARGE FOR SPECIFIED ROUTES SINGLE JOURNEY

N30500.00



JOURNEY BY MOTORCYCLE (OKADA) PER DROP

N97.14



WATER TRANSPORT: WATER WAY PASSENGER TRANSPORTATION

N300.00

#### **SEPTEMBER 2018**



BUS JOURNEY WITHIN CITY, PER DROP CONSTANT ROUTE

N160.00



BUS JOURNEY INTERCITY, STATE ROUTE, CHARGE PER PERSON

N1200.00



AIR FARE CHARGE FOR SPECIFIED ROUTES SINGLE JOURNEY

N31250.00



JOURNEY BY MOTORCYCLE (OKADA) PER DROP

N85.00



WATER TRANSPORT: WATER WAY PASSENGER TRANSPORTATION

N380.00

### YoY % & MoM %



BUS JOURNEY WITHIN CITY, PER DROP CONSTANT ROUTE

YoY % =73.8 MoM % = 9.6



BUS JOURNEY INTERCITY, STATE ROUTE, CHARGE PER PERSON

> YoY % = 20.1 MoM % =7.6



AIR FARE CHARGE FOR SPECIFIED ROUTES SINGLE JOURNEY

YoY % = 1.7 MoM % = -2.4



JOURNEY BY MOTORCYCLE (OKADA) PER DROP

YoY % =61.9 MoM % = 14.3



WATER TRANSPORT: WATER WAY PASSENGER TRANSPORTATION

YoY % = -9.2

MoM % = -21.1

# Methodology

Field work is done solely by over 700 NBS Staff in all States of the federation supported by supervisors who are monitored by internal and external observers.

Fuel Prices are collected across all the 774 local governments across all States and the FCT from over 10,000 respondents and locations and reflect actual prices households state they actually bought those fuels together with the prices reportedly sold by the fuel suppliers.

The average of all these prices is then reported for each state and the average for the country is the average for the state.

NBS audit team subsequently conducts randomly selected verification of prices recorded.

# **Acknowledgements/Contacts**

# Acknowledgements

We acknowledge our technical partners, Proshare in the design, concept and production of this publication.



# **Contact Us**

@nigerianstat

**f** NBSNigeria

www.nigerianstat.gov.ng

Head Office Address

Plot 762,IndependenceAvenue,Central Business District,FCT, Abuja Nigeria.

- +234 803 386 5388
- feedback@nigerianstat.gov.ng