



Report Date: November 2020

Data Source: National Bureau of Statistics (NBS)

CONTENTS

Executive Summary	1
Average Transport Fare Across States	
-States Bus Journey Within City, Per Drop Constant Route	2
-States Bus Journey Intercity, State Route, Charge per person · · · · · · · · · · · · · · · · · · ·	3
-Air Fare Charge for Specified Routes Single Journey · · · · · · · · · · · · · · · · · · ·	4
-Journey by Motorcycle (Okada) Per Drop ·····	5
-Waterway Passenger Transport ·····	6
Average Transport Fare by Categories - All States	7
Abia·····	,
Abuja ·····	
Adamawa ·····	-
Akwa Ibom · · · · · · · · · · · · · · · · · · ·	
Anambra····	11
Bauchi · · · · · · · · · · · · · · · · · · ·	12
Bayelsa · · · · · · · · · · · · · · · · · · ·	13
Benue · · · · · · · · · · · · · · · · · · ·	14
Borno·····	15
Cross River	
Delta	
Ebonyi · · · · · · · · · · · · · · · · · · ·	
	19
Ekiti	
Enugu ·····	21
Gombe····	
Imo·····	
Jigawa · · · · · · · · · · · · · · · · · ·	24
Kaduna ····	
Kano····	
Katsina ····	
Kebbi····	28
Kogi·····	29
Kwara ·····	30
Lagos ·····	31
Nassarawa ····	32
Niger	. 33
Ogun	34
Ondo	35
Osun ····	36
Oyo	37
Plateau ····	38
Rivers····	39
Sokoto····	40
Taraba · · · · · · · · · · · · · · · · · ·	41
Yobe · · · · · · · · · · · · · · · · · · ·	42
Zamfara ·····	43
Methodology	44
Acknowledgment and Contact	45

EXECUTIVE SUMMARY

The Transport fare Watch report for October 2020 covers the following categories namely bus journey within the city per drop constant route; bus journey intercity, state route, charge per person; air fare charge for specified routes single journey; journey by motorcycle (Okada) per drop; and water way passenger transport.

Average fare paid by commuters for bus journey within the city increased by 4.03% month-on-month and by 68.82% year-on-year to N322.22 in October 2020 from N309.73 in September 2020. States with highest bus journey fare within city were Zamfara (N585.34), Bauchi (N504.78) and Cross River (N431.04) while States with lowest bus journey fare within city were Abia (N192.11), Kebbi (N205.47) and Borno (N208.15).

Average fare paid by commuters for bus journey intercity increased by 9.25% month-on-month and by 35.00% year-on-year to N2,209.84 in October 2020 from N2,022.70 in September 2020. States with highest bus journey fare intercity were Abuja FCT (N4,376.09), Lagos (N3,073.41) and Sokoto (N3,055.12) while States with lowest bus journey fare within city were Bayelsa (N1,473.67), Enugu (N1,560.00) and Bauchi (N1,560.49).


Average fare paid by air passengers for specified routes single journey decreased by -1.70% month-onmonth and increased by 18.42% year-on-year to N36,256.08 in October 2020 from N36,884.59 in September 2020. States with highest air fare were Anambra (N38,500.00), Cross River (N38,460.00), Jigawa (N38,250.00) while States with lowest air fare were Akwa Ibom (N32,750.00), Sokoto (N33,250.00), and Gombe (N34,800.00).

Average fare paid by commuters for journey by motorcycle per drop increased by 4.44% month-on-month and by 86.31% year-on-year to N229.46 in October 2020 from N219.70 in September 2020. States with highest journey fare by motorcycle per drop were Kogi (N372.45), Rivers (N352.47) and Lagos (N340.10), while states with lowest journey fare by motorcycle per drop were Adamawa (N78.49), Katsina (N106.20) and Kebbi (N135.75).

Average fare paid by passengers for water way passenger transport increased by 2.20% month-on-month and by 35.11% year-on-year to N750.42 in October 2020 from N734.26 in September 2020. States with highest fare by water way passenger transport were Delta (N2,261.31), Bayelsa (N2,250.86) and Rivers (N2,175.35) while states with lowest fare by water way passenger transport were Borno (N225.21), Gombe (N270.45) and Kebbi (N310.85).

Average Transport Fare Across States
-Bus Journey Within City , Per Drop Constant Route

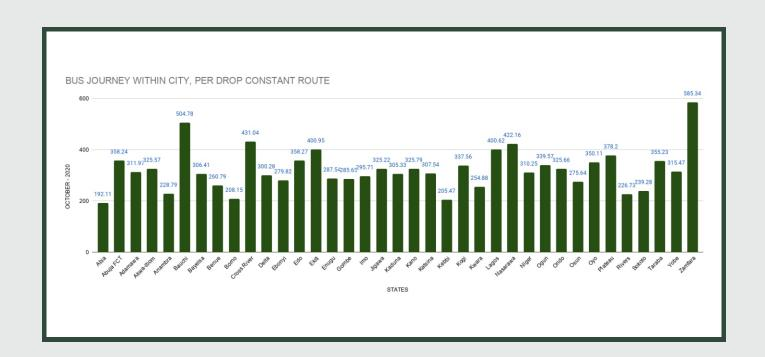




STATES WITH THE HIGHEST AVERAGE PRICES IN OCTOBER 2020

	Oct - 20	YoY %	MoM %
ZAMFARA	N585.34	80.10%	0.95%
BAUCHI	N504.78	390.08%	2.57%
CROSS RIVER	N431.04	39.05%	3.54%

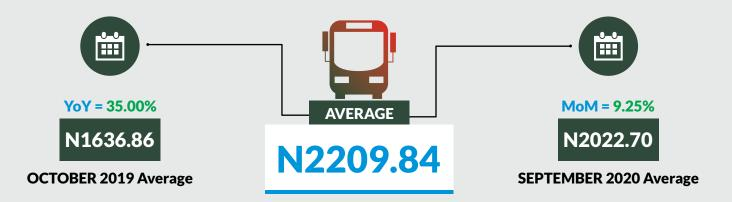
	Oct - 20	YoY %	MoM %
ABIA	N192.11	29.80%	1.92%
KEBBI	N205.47	-20.05%	6.75%
BORNO	N208.15	30.09%	3.66%



Average Transport Fare Across States

-Bus Journey Intercity, State Route, Charge Per Person





STATES WITH THE HIGHEST AVERAGE PRICES IN OCTOBER 2020


	Oct - 20	YoY %	MoM %
ABUJA FCT	N4376.09	4.94%	1.41%
LAGOS	N3073.41	34.27%	0.01%
sокото	N3055.12	61.65%	1.84%

	Oct - 20	YoY %	MoM %
BAYELSA	N1473.64	47.36%	0.64%
ENUGU	N1560.00	62.84%	2.40%
BAUCHI	N1560.49	62.89%	0.47%



Average Transport Fare Across States
-Air Fare Charge For Specified Routes Single Journey

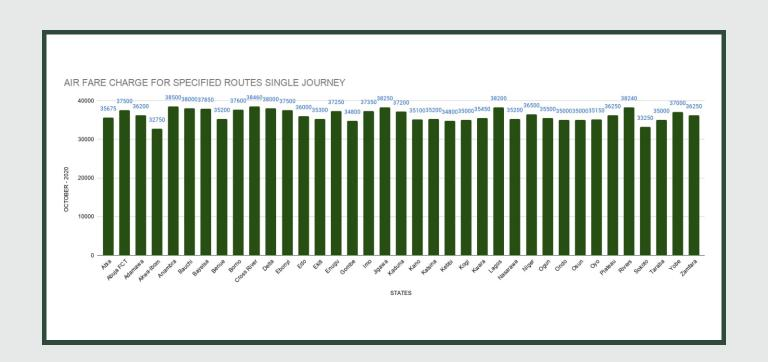




STATES WITH THE HIGHEST AVERAGE PRICES IN OCTOBER 2020


	Oct - 20	YoY%	MoM%
ANAMBRA	N38500.00	14.63%	-1.16%
CROSS RIVER	N38460.00	21.45%	-1.00%
JIGAWA	N38250.00	8.53%	-1.16%

	Oct - 20	YoY%	MoM%
AKWA- IBOM	N32750.00	18.75%	0.77%
ѕокото	N33250.00	31.94%	-1.34%
GOMBE	N34800.00	32.57%	-3.33%



Average Transport Fare Across States
-Journey by Motorcycle (Okada) Per Drop

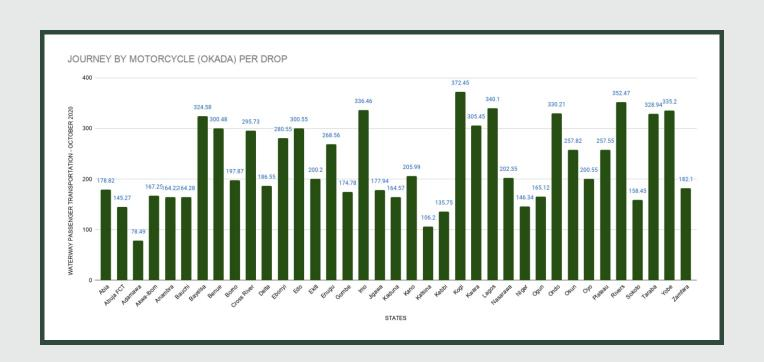




STATES WITH THE HIGHEST AVERAGE PRICES IN OCTOBER 2020

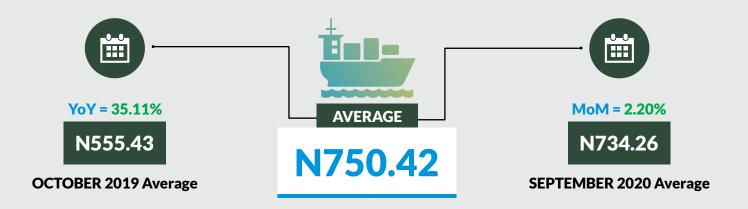
	Oct - 20	YoY%	MoM%
NIGER	N1476.40	1700.49%	0.61%
KOGI	N372.45	89.06%	2.75%
RIVERS	N352.47	76.24%	1.93%

	Oct - 20	YoY%	MoM%
ADAMAWA	N78.49	33.03%	2.53%
KATSINA	N106.20	63.38%	5.32%
KEBBI	N135.75	108.85%	8.08%



Average Transport Fare Across States -Waterway Passenger Transport

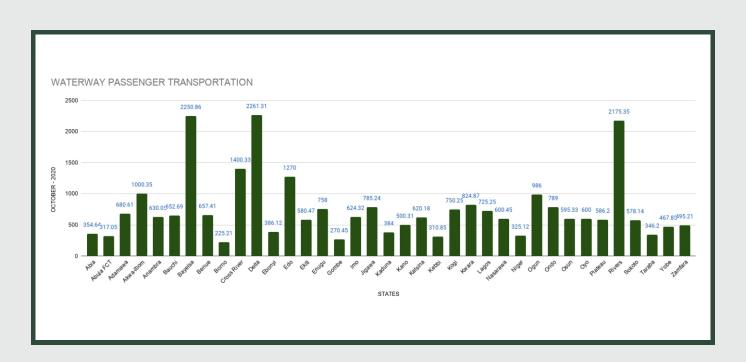




STATES WITH THE HIGHEST AVERAGE PRICES IN OCTOBER 2020

Oct - 20 YoY% MoM% DELTA N2261.31 22.23% 5.16% BAYELSA N2250.86 21.67% 0.03% RIVERS N2175.35 21.53% -1.15%

	Oct - 20	YoY%	MoM%
BORNO	N225.21	70.61%	12.34%
GOMBE	N270.45	42.34%	2.33%
KEBBI	N310.85	38.77%	-1.52%



Average Transport Fare by Categories -Abia State



OCTOBER 2020



BUS JOURNEY WITHIN CITY, PER DROP CONSTANT ROUTE

N192.11



BUS JOURNEY INTERCITY, STATE ROUTE, CHARGE PER PERSON

N1699.78



AIR FARE CHARGE FOR SPECIFIED ROUTES SINGLE JOURNEY

N35675.00



JOURNEY BY MOTORCYCLE (OKADA) PER DROP

N178.82



WATER TRANSPORT: WATER WAY PASSENGER TRANSPORTATION

N354.64

SEPTEMBER 2020



BUS JOURNEY WITHIN CITY, PER DROP CONSTANT ROUTE

N188.50



BUS JOURNEY INTERCITY, STATE ROUTE, CHARGE PER PERSON

N1685.11



AIR FARE CHARGE FOR SPECIFIED ROUTES SINGLE JOURNEY

N35850.00



JOURNEY BY MOTORCYCLE (OKADA) PER DROP

N170.29



WATER TRANSPORT: WATER WAY PASSENGER TRANSPORTATION

N348.12

YoY % & MoM %



BUS JOURNEY WITHIN CITY, PER DROP CONSTANT ROUTE

YoY % = 29.80 MoM % = 1.92



BUS JOURNEY INTERCITY, STATE ROUTE, CHARGE PER PERSON

YoY % = 25.91 MoM % = 0.87



AIR FARE CHARGE FOR SPECIFIED ROUTES SINGLE JOURNEY

YoY % = 6.84 MoM % = -0.49



JOURNEY BY MOTORCYCLE (OKADA) PER DROP

YoY % = 31.49 MoM % = 5.01



WATER TRANSPORT: WATER WAY PASSENGER TRANSPORTATION

YoY % = 28.96 MoM % = 1.87

Average Transport Fare by Categories -FCT Abuja



OCTOBER 2020



BUS JOURNEY WITHIN CITY, PER DROP CONSTANT ROUTE

N358.24



BUS JOURNEY INTERCITY, STATE ROUTE, CHARGE PER PERSON

N4376.09



AIR FARE CHARGE FOR SPECIFIED ROUTES SINGLE JOURNEY

N37500.00



JOURNEY BY MOTORCYCLE (OKADA) PER DROP

N145.27



WATER TRANSPORT: WATER WAY PASSENGER TRANSPORTATION

N317.05

SEPTEMBER 2020



BUS JOURNEY WITHIN CITY, PER DROP CONSTANT ROUTE

N351.88



BUS JOURNEY INTERCITY, STATE ROUTE, CHARGE PER PERSON

N4315.22



AIR FARE CHARGE FOR SPECIFIED ROUTES SINGLE JOURNEY

N38700.00



JOURNEY BY MOTORCYCLE (OKADA) PER DROP

N139.74



WATER TRANSPORT: WATER WAY PASSENGER TRANSPORTATION

N294.10

YoY % & MoM %



BUS JOURNEY WITHIN CITY, PER DROP CONSTANT ROUTE

YoY % = 21.44 MoM % = 1.81



BUS JOURNEY INTERCITY, STATE ROUTE, CHARGE PER PERSON

YoY % = 4.94 MoM % = 1.41



AIR FARE CHARGE FOR SPECIFIED ROUTES SINGLE JOURNEY

YoY % = 12.11 MoM % = -3.10



JOURNEY BY MOTORCYCLE (OKADA) PER DROP

YoY % = 45.27 MoM % = 3.96



WATER TRANSPORT: WATER WAY PASSENGER TRANSPORTATION

YoY % = 40.91 MoM % = 7.80

Average Transport Fare by Categories -Adamawa State



OCTOBER 2020



BUS JOURNEY WITHIN CITY, PER DROP CONSTANT ROUTE

N311.97



BUS JOURNEY INTERCITY, STATE ROUTE, CHARGE PER PERSON

N2850.34



AIR FARE CHARGE FOR SPECIFIED ROUTES SINGLE JOURNEY

N36200.00



JOURNEY BY MOTORCYCLE (OKADA) PER DROP

N78.49



WATER TRANSPORT: WATER WAY PASSENGER TRANSPORTATION

N680.61

SEPTEMBER 2020



BUS JOURNEY WITHIN CITY, PER DROP CONSTANT ROUTE

N292.44



BUS JOURNEY INTERCITY, STATE ROUTE, CHARGE PER PERSON

N2831.61



AIR FARE CHARGE FOR SPECIFIED ROUTES SINGLE JOURNEY

N36000.00



JOURNEY BY MOTORCYCLE (OKADA) PER DROP

N76.55



WATER TRANSPORT: WATER WAY PASSENGER TRANSPORTATION

N672.13

YoY % & MoM %



BUS JOURNEY WITHIN CITY, PER DROP CONSTANT ROUTE

YoY % = 38.65 MoM % = 6.68



BUS JOURNEY INTERCITY, STATE ROUTE, CHARGE PER PERSON

YoY % = 12.22 MoM % = 0.66



AIR FARE CHARGE FOR SPECIFIED ROUTES SINGLE JOURNEY

YoY % = 7.74 MoM % = 0.56



JOURNEY BY MOTORCYCLE (OKADA) PER DROP

YoY % = 33.03 MoM % = 2.53



WATER TRANSPORT: WATER WAY PASSENGER TRANSPORTATION

YoY % = 44.81 MoM % = 1.26

Average Transport Fare by Categories -Akwa Ibom State



OCTOBER 2020



BUS JOURNEY WITHIN CITY, PER DROP CONSTANT ROUTE

N325.57



BUS JOURNEY INTERCITY, STATE ROUTE, CHARGE PER PERSON

N1631.67



AIR FARE CHARGE FOR SPECIFIED ROUTES SINGLE JOURNEY

N32750.00



JOURNEY BY MOTORCYCLE (OKADA) PER DROP

N167.25



WATER TRANSPORT: WATER WAY PASSENGER TRANSPORTATION

N1000.35

SEPTEMBER 2020



BUS JOURNEY WITHIN CITY, PER DROP CONSTANT ROUTE

N320.10



BUS JOURNEY INTERCITY, STATE ROUTE, CHARGE PER PERSON

N1622.34



AIR FARE CHARGE FOR SPECIFIED ROUTES SINGLE JOURNEY

N32500.00



JOURNEY BY MOTORCYCLE (OKADA) PER DROP

N158.45



WATER TRANSPORT: WATER WAY PASSENGER TRANSPORTATION

N985.73

YoY % & MoM %



BUS JOURNEY WITHIN CITY, PER DROP CONSTANT ROUTE

YoY % = 41.55 MoM % = 1.71



BUS JOURNEY INTERCITY, STATE ROUTE, CHARGE PER PERSON

YoY % = 21.31 MoM % = 0.58



AIR FARE CHARGE FOR SPECIFIED ROUTES SINGLE JOURNEY

YoY % = 18.75 MoM % = 0.77



JOURNEY BY MOTORCYCLE (OKADA) PER DROP

YoY % = 70.66 MoM % = 5.55



WATER TRANSPORT: WATER WAY PASSENGER TRANSPORTATION

YoY % = 21.25 MoM % = 1.48

Average Transport Fare by Categories -Anambra State



OCTOBER 2020



BUS JOURNEY WITHIN CITY, PER DROP CONSTANT ROUTE

N228.79



BUS JOURNEY INTERCITY, STATE ROUTE, CHARGE PER PERSON

N1987.49



AIR FARE CHARGE FOR SPECIFIED ROUTES SINGLE JOURNEY

N38500.00



JOURNEY BY MOTORCYCLE (OKADA) PER DROP

N164.22



WATER TRANSPORT: WATER WAY PASSENGER TRANSPORTATION

N630.05

SEPTEMBER 2020



BUS JOURNEY WITHIN CITY, PER DROP CONSTANT ROUTE

N217.16



BUS JOURNEY INTERCITY, STATE ROUTE, CHARGE PER PERSON

N1934.20



AIR FARE CHARGE FOR SPECIFIED ROUTES SINGLE JOURNEY

N38950.00



JOURNEY BY MOTORCYCLE (OKADA) PER DROP

N155.31



WATER TRANSPORT: WATER WAY PASSENGER TRANSPORTATION

N525.08

YoY % & MoM %



BUS JOURNEY WITHIN CITY, PER DROP CONSTANT ROUTE

YoY % = 63.42 MoM % = 5.36



BUS JOURNEY INTERCITY, STATE ROUTE, CHARGE PER PERSON

YoY % = 36.69 MoM % = 2.76



AIR FARE CHARGE FOR SPECIFIED ROUTES SINGLE JOURNEY

YoY % = 14.63 MoM % = -1.16



JOURNEY BY MOTORCYCLE (OKADA) PER DROP

YoY % = 67.57 MoM % = 5.74



WATER TRANSPORT: WATER WAY PASSENGER TRANSPORTATION

YoY % = 62.38 MoM % = 19.99

Average Transport Fare by Categories -Bauchi State



OCTOBER 2020



BUS JOURNEY WITHIN CITY, PER DROP CONSTANT ROUTE

N504.78



BUS JOURNEY INTERCITY, STATE ROUTE, CHARGE PER PERSON

N1560.49



AIR FARE CHARGE FOR SPECIFIED ROUTES SINGLE JOURNEY

N38000.00



JOURNEY BY MOTORCYCLE (OKADA) PER DROP

N164.28



WATER TRANSPORT: WATER WAY PASSENGER TRANSPORTATION

N652.69

SEPTEMBER 2020



BUS JOURNEY WITHIN CITY, PER DROP CONSTANT ROUTE

N492.14



BUS JOURNEY INTERCITY, STATE ROUTE, CHARGE PER PERSON

N1553.22



AIR FARE CHARGE FOR SPECIFIED ROUTES SINGLE JOURNEY

N38700.00



JOURNEY BY MOTORCYCLE (OKADA) PER DROP

N152.11



WATER TRANSPORT: WATER WAY PASSENGER TRANSPORTATION

N624.71

YoY % & MoM %



BUS JOURNEY WITHIN CITY, PER DROP CONSTANT ROUTE

YoY % = 390.08 MoM % = 2.57



BUS JOURNEY INTERCITY, STATE ROUTE, CHARGE PER PERSON

YoY % = 62.89 MoM % = 0.47



AIR FARE CHARGE FOR SPECIFIED ROUTES SINGLE JOURNEY

YoY % = 17.56 MoM % = -1.81



JOURNEY BY MOTORCYCLE (OKADA) PER DROP

YoY % = 72.93 MoM % = 8.00



WATER TRANSPORT: WATER WAY PASSENGER TRANSPORTATION

YoY % = 45.04 MoM % = 4.48

Average Transport Fare by Categories -Bayelsa State



OCTOBER 2020



BUS JOURNEY WITHIN CITY, PER DROP CONSTANT ROUTE

N306.41



BUS JOURNEY INTERCITY, STATE ROUTE, CHARGE PER PERSON

N1473.64



AIR FARE CHARGE FOR SPECIFIED ROUTES SINGLE JOURNEY

N37850.00



JOURNEY BY MOTORCYCLE (OKADA) PER DROP

N324.58



WATER TRANSPORT: WATER WAY PASSENGER TRANSPORTATION

N2250.86

SEPTEMBER 2020



BUS JOURNEY WITHIN CITY, PER DROP CONSTANT ROUTE

N297.45



BUS JOURNEY INTERCITY, STATE ROUTE, CHARGE PER PERSON

N1464.21



AIR FARE CHARGE FOR SPECIFIED ROUTES SINGLE JOURNEY

N38000.00



JOURNEY BY MOTORCYCLE (OKADA) PER DROP

N310.05



WATER TRANSPORT: WATER WAY PASSENGER TRANSPORTATION

N2250.23

YoY % & MoM %



BUS JOURNEY WITHIN CITY, PER DROP CONSTANT ROUTE

YoY % = 57.13 MoM % = 3.01



BUS JOURNEY INTERCITY, STATE ROUTE, CHARGE PER PERSON

YoY % = 47.36 MoM % = 0.64



AIR FARE CHARGE FOR SPECIFIED ROUTES SINGLE JOURNEY

YoY % = 17.58 MoM % = -0.39



JOURNEY BY MOTORCYCLE (OKADA) PER DROP

YoY % = 81.33 MoM % = 4.69



WATER TRANSPORT: WATER WAY PASSENGER TRANSPORTATION

YoY % = 21.67 MoM % = 0.03

Average Transport Fare by Categories-Benue State



OCTOBER 2020



BUS JOURNEY WITHIN CITY, PER DROP CONSTANT ROUTE

N260.79



BUS JOURNEY INTERCITY, STATE ROUTE, CHARGE PER PERSON

N2279.45



AIR FARE CHARGE FOR SPECIFIED ROUTES SINGLE JOURNEY

N35200.00



JOURNEY BY MOTORCYCLE (OKADA) PER DROP

N300.48



WATER TRANSPORT: WATER WAY PASSENGER TRANSPORTATION

N657.41

SEPTEMBER 2020



BUS JOURNEY WITHIN CITY, PER DROP CONSTANT ROUTE

N253.25



BUS JOURNEY INTERCITY, STATE ROUTE, CHARGE PER PERSON

N2274.64



AIR FARE CHARGE FOR SPECIFIED ROUTES SINGLE JOURNEY

N35000.00



JOURNEY BY MOTORCYCLE (OKADA) PER DROP

N289.71



WATER TRANSPORT: WATER WAY PASSENGER TRANSPORTATION

N620.89

YoY % & MoM %



BUS JOURNEY WITHIN CITY, PER DROP CONSTANT ROUTE

YoY % = 53.41 MoM % = 2.98



BUS JOURNEY INTERCITY, STATE ROUTE, CHARGE PER PERSON

YoY % = 10.38 MoM % = 0.21



AIR FARE CHARGE FOR SPECIFIED ROUTES SINGLE JOURNEY

YoY % = 9.15 MoM % = 0.57



JOURNEY BY MOTORCYCLE (OKADA) PER DROP

YoY % = 203.52 MoM % = 3.72



WATER TRANSPORT: WATER WAY PASSENGER TRANSPORTATION

YoY % = 38.40 MoM % = 5.88

Average Transport Fare by Categories -Borno State



OCTOBER 2020



BUS JOURNEY WITHIN CITY, PER DROP CONSTANT ROUTE

N208.15



BUS JOURNEY INTERCITY, STATE ROUTE, CHARGE PER PERSON

N2796.10



AIR FARE CHARGE FOR SPECIFIED ROUTES SINGLE JOURNEY

N37600.00



JOURNEY BY MOTORCYCLE (OKADA) PER DROP

N197.87



WATER TRANSPORT: WATER WAY PASSENGER TRANSPORTATION

N225.21

SEPTEMBER 2020



BUS JOURNEY WITHIN CITY, PER DROP CONSTANT ROUTE

N200.80



BUS JOURNEY INTERCITY, STATE ROUTE, CHARGE PER PERSON

N2795.45



AIR FARE CHARGE FOR SPECIFIED ROUTES SINGLE JOURNEY

N37800.00



JOURNEY BY MOTORCYCLE (OKADA) PER DROP

N187.94



WATER TRANSPORT: WATER WAY PASSENGER TRANSPORTATION

N200.48

YoY % & MoM %



BUS JOURNEY WITHIN CITY, PER DROP CONSTANT ROUTE

YoY % = 30.09 MoM % = 3.66



BUS JOURNEY INTERCITY, STATE ROUTE, CHARGE PER PERSON

YoY % = 13.66 MoM % = 0.02



AIR FARE CHARGE FOR SPECIFIED ROUTES SINGLE JOURNEY

YoY % = 20.44 MoM % = -0.53



JOURNEY BY MOTORCYCLE (OKADA) PER DROP

YoY % = 92.11 MoM % = 5.28



WATER TRANSPORT: WATER WAY PASSENGER TRANSPORTATION

YoY % = 70.61 MoM % = 12.34

Average Transport Fare by Categories -Cross river State



OCTOBER 2020



BUS JOURNEY WITHIN CITY, PER DROP CONSTANT ROUTE

N431.04



BUS JOURNEY INTERCITY, STATE ROUTE, CHARGE PER PERSON

N1820.22



AIR FARE CHARGE FOR SPECIFIED ROUTES SINGLE JOURNEY

N38460.00



JOURNEY BY MOTORCYCLE (OKADA) PER DROP

N295.73



WATER TRANSPORT: WATER WAY PASSENGER TRANSPORTATION

N1400.33

SEPTEMBER 2020



BUS JOURNEY WITHIN CITY, PER DROP CONSTANT ROUTE

N416.32



BUS JOURNEY INTERCITY, STATE ROUTE, CHARGE PER PERSON

N1795.10



AIR FARE CHARGE FOR SPECIFIED ROUTES SINGLE JOURNEY

N38850.00



JOURNEY BY MOTORCYCLE (OKADA) PER DROP

N287.55



WATER TRANSPORT: WATER WAY PASSENGER TRANSPORTATION

N1373.41

YoY % & MoM %



BUS JOURNEY WITHIN CITY, PER DROP CONSTANT ROUTE

YoY % = 39.05 MoM % = 3.54



BUS JOURNEY INTERCITY, STATE ROUTE, CHARGE PER PERSON

YoY % = 32.48 MoM % = 1.40



AIR FARE CHARGE FOR SPECIFIED ROUTES SINGLE JOURNEY

YoY % = 21.45 MoM % = -1.00



JOURNEY BY MOTORCYCLE (OKADA) PER DROP

YoY % = 119.06 MoM % = 2.84



WATER TRANSPORT: WATER WAY PASSENGER TRANSPORTATION

YoY % = 48.03 MoM % = 1.96

Average Transport Fare by Categories -Delta State



OCTOBER 2020



BUS JOURNEY WITHIN CITY, PER DROP CONSTANT ROUTE

N300.28



BUS JOURNEY INTERCITY, STATE ROUTE, CHARGE PER PERSON

N1906.72



AIR FARE CHARGE FOR SPECIFIED ROUTES SINGLE JOURNEY

N38000.00



JOURNEY BY MOTORCYCLE (OKADA) PER DROP

N186.55



WATER TRANSPORT: WATER WAY PASSENGER TRANSPORTATION

N2261.31

SEPTEMBER 2020



BUS JOURNEY WITHIN CITY, PER DROP CONSTANT ROUTE

N281.49



BUS JOURNEY INTERCITY, STATE ROUTE, CHARGE PER PERSON

N1820.20



AIR FARE CHARGE FOR SPECIFIED ROUTES SINGLE JOURNEY

N38200.00



JOURNEY BY MOTORCYCLE (OKADA) PER DROP

N179.58



WATER TRANSPORT: WATER WAY PASSENGER TRANSPORTATION

N2150.30

YoY % & MoM %



BUS JOURNEY WITHIN CITY, PER DROP CONSTANT ROUTE

YoY % = 88.86 MoM % = 6.68



BUS JOURNEY INTERCITY, STATE ROUTE, CHARGE PER PERSON

YoY % = 55.02 MoM % = 4.75



AIR FARE CHARGE FOR SPECIFIED ROUTES SINGLE JOURNEY

YoY % = 17.40 MoM % = -0.52



JOURNEY BY MOTORCYCLE (OKADA) PER DROP

YoY % = 136.14 MoM % = 3.88



WATER TRANSPORT: WATER WAY PASSENGER TRANSPORTATION

YoY % = 22.23 MoM % = 5.16

Average Transport Fare by Categories -Ebonyi State



OCTOBER 2020



BUS JOURNEY WITHIN CITY, PER DROP CONSTANT ROUTE

N279.82



BUS JOURNEY INTERCITY, STATE ROUTE, CHARGE PER PERSON

N1684.13



AIR FARE CHARGE FOR SPECIFIED ROUTES SINGLE JOURNEY

N37500.00



JOURNEY BY MOTORCYCLE (OKADA) PER DROP

N280.55



WATER TRANSPORT: WATER WAY PASSENGER TRANSPORTATION

N386.12

SEPTEMBER 2020



BUS JOURNEY WITHIN CITY, PER DROP CONSTANT ROUTE

N278.84



BUS JOURNEY INTERCITY, STATE ROUTE, CHARGE PER PERSON

N1676.45



AIR FARE CHARGE FOR SPECIFIED ROUTES SINGLE JOURNEY

N37960.00



JOURNEY BY MOTORCYCLE (OKADA) PER DROP

N286.28



WATER TRANSPORT: WATER WAY PASSENGER TRANSPORTATION

N350.46

YoY % & MoM %



BUS JOURNEY WITHIN CITY, PER DROP CONSTANT ROUTE

YoY % = 51.25 MoM % = 0.35



BUS JOURNEY INTERCITY, STATE ROUTE, CHARGE PER PERSON

YoY % = 33.66 MoM % = 0.46



AIR FARE CHARGE FOR SPECIFIED ROUTES SINGLE JOURNEY

YoY % = 16.28 MoM % = -1.21



JOURNEY BY MOTORCYCLE (OKADA) PER DROP

YoY % = 55.86 MoM % = -2.00



WATER TRANSPORT: WATER WAY PASSENGER TRANSPORTATION

YoY % = 98.01 MoM % = 10.18

Average Transport Fare by Categories -Edo State



OCTOBER 2020



BUS JOURNEY WITHIN CITY, PER DROP CONSTANT ROUTE

N358.27



BUS JOURNEY INTERCITY, STATE ROUTE, CHARGE PER PERSON

N1567.10



AIR FARE CHARGE FOR SPECIFIED ROUTES SINGLE JOURNEY

N36000.00



JOURNEY BY MOTORCYCLE (OKADA) PER DROP

N300.55



WATER TRANSPORT: WATER WAY PASSENGER TRANSPORTATION

N1270.00

SEPTEMBER 2020



BUS JOURNEY WITHIN CITY, PER DROP CONSTANT ROUTE

N320.14



BUS JOURNEY INTERCITY, STATE ROUTE, CHARGE PER PERSON

N1562.48



AIR FARE CHARGE FOR SPECIFIED ROUTES SINGLE JOURNEY

N36250.00



JOURNEY BY MOTORCYCLE (OKADA) PER DROP

N294.75



WATER TRANSPORT: WATER WAY PASSENGER TRANSPORTATION

N1250.71

YoY % & MoM %



BUS JOURNEY WITHIN CITY, PER DROP CONSTANT ROUTE

YoY % = 104.73 MoM % = 8.99



BUS JOURNEY INTERCITY, STATE ROUTE, CHARGE PER PERSON

YoY % = 56.71 MoM % = 0.30



AIR FARE CHARGE FOR SPECIFIED ROUTES SINGLE JOURNEY

YoY % = 14.83 MoM % = -0.69



JOURNEY BY MOTORCYCLE (OKADA) PER DROP

YoY % = 74.74 MoM % = 1.97



WATER TRANSPORT: WATER WAY PASSENGER TRANSPORTATION

YoY % = 41.11 MoM % = 1.54

Average Transport Fare by Categories -Ekiti State



OCTOBER 2020



BUS JOURNEY WITHIN CITY, PER DROP CONSTANT ROUTE

N400.95



BUS JOURNEY INTERCITY, STATE ROUTE, CHARGE PER PERSON

N2873.45



AIR FARE CHARGE FOR SPECIFIED ROUTES SINGLE JOURNEY

N35300.00



JOURNEY BY MOTORCYCLE (OKADA) PER DROP

N200.20



WATER TRANSPORT: WATER WAY PASSENGER TRANSPORTATION

N580.47

SEPTEMBER 2020



BUS JOURNEY WITHIN CITY, PER DROP CONSTANT ROUTE

N400.19



BUS JOURNEY INTERCITY, STATE ROUTE, CHARGE PER PERSON

N2850.45



AIR FARE CHARGE FOR SPECIFIED ROUTES SINGLE JOURNEY

N35600.00



JOURNEY BY MOTORCYCLE (OKADA) PER DROP

N194.78



WATER TRANSPORT: WATER WAY PASSENGER TRANSPORTATION

N600.61

YoY % & MoM %



BUS JOURNEY WITHIN CITY, PER DROP CONSTANT ROUTE

YoY % = 90.93 MoM % = 0.19



BUS JOURNEY INTERCITY, STATE ROUTE, CHARGE PER PERSON

YoY % = 29.73 MoM % = 0.81



AIR FARE CHARGE FOR SPECIFIED ROUTES SINGLE JOURNEY

YoY % = 24.60 MoM % = -0.84



JOURNEY BY MOTORCYCLE (OKADA) PER DROP

YoY % = 138.33 MoM % = 2.78



WATER TRANSPORT: WATER WAY PASSENGER TRANSPORTATION

YoY % = 28.99 MoM % = -3.35

Average Transport Fare by Categories -Enugu State



OCTOBER 2020



BUS JOURNEY WITHIN CITY, PER DROP CONSTANT ROUTE

N287.54



BUS JOURNEY INTERCITY, STATE ROUTE, CHARGE PER PERSON

N1560.00



AIR FARE CHARGE FOR SPECIFIED ROUTES SINGLE JOURNEY

N37250.00



JOURNEY BY MOTORCYCLE (OKADA) PER DROP

N268.56



WATER TRANSPORT: WATER WAY PASSENGER TRANSPORTATION

N758.00

SEPTEMBER 2020



BUS JOURNEY WITHIN CITY, PER DROP CONSTANT ROUTE

N260.20



BUS JOURNEY INTERCITY, STATE ROUTE, CHARGE PER PERSON

N1523.44



AIR FARE CHARGE FOR SPECIFIED ROUTES SINGLE JOURNEY

N37500.00



JOURNEY BY MOTORCYCLE (OKADA) PER DROP

N250.31



WATER TRANSPORT: WATER WAY PASSENGER TRANSPORTATION

N723.55

YoY % & MoM %



BUS JOURNEY WITHIN CITY, PER DROP CONSTANT ROUTE

YoY % = 79.71 MoM % = 10.51



BUS JOURNEY INTERCITY, STATE ROUTE, CHARGE PER PERSON

YoY % = 62.84 MoM % = 2.40



AIR FARE CHARGE FOR SPECIFIED ROUTES SINGLE JOURNEY

YoY % = 14.65 MoM % = -0.67



JOURNEY BY MOTORCYCLE (OKADA) PER DROP

YoY % = 73.26 MoM % = 7.29



WATER TRANSPORT: WATER WAY PASSENGER TRANSPORTATION

YoY % = 37.82 MoM % = 4.76

Average Transport Fare by Categories-Gombe State



OCTOBER 2020



BUS JOURNEY WITHIN CITY, PER DROP CONSTANT ROUTE

N285.65



BUS JOURNEY INTERCITY, STATE ROUTE, CHARGE PER PERSON

N1900.10



AIR FARE CHARGE FOR SPECIFIED ROUTES SINGLE JOURNEY

N34800.00



JOURNEY BY MOTORCYCLE (OKADA) PER DROP

N174.78



WATER TRANSPORT: WATER WAY PASSENGER TRANSPORTATION

N270.45

SEPTEMBER 2020



BUS JOURNEY WITHIN CITY, PER DROP CONSTANT ROUTE

N264.22



BUS JOURNEY INTERCITY, STATE ROUTE, CHARGE PER PERSON

N1873.24



AIR FARE CHARGE FOR SPECIFIED ROUTES SINGLE JOURNEY

N36000.00



JOURNEY BY MOTORCYCLE (OKADA) PER DROP

N167.48



WATER TRANSPORT: WATER WAY PASSENGER TRANSPORTATION

N264.29

YoY % & MoM %



BUS JOURNEY WITHIN CITY, PER DROP CONSTANT ROUTE

YoY % = 86.70 MoM % = 8.11



BUS JOURNEY INTERCITY, STATE ROUTE, CHARGE PER PERSON

YoY % = 21.41 MoM % = 1.43



AIR FARE CHARGE FOR SPECIFIED ROUTES SINGLE JOURNEY

YoY % = 32.57 MoM % = -3.33



JOURNEY BY MOTORCYCLE (OKADA) PER DROP

YoY % = 100.90 MoM % = 4.36



WATER TRANSPORT: WATER WAY PASSENGER TRANSPORTATION

YoY % = 42.34 MoM % = 2.33

Average Transport Fare by Categories -Imo State



OCTOBER 2020



BUS JOURNEY WITHIN CITY, PER DROP CONSTANT ROUTE

N295.71



BUS JOURNEY INTERCITY, STATE ROUTE, CHARGE PER PERSON

N2377.22



AIR FARE CHARGE FOR SPECIFIED ROUTES SINGLE JOURNEY

N37350.00



JOURNEY BY MOTORCYCLE (OKADA) PER DROP

N336.46



WATER TRANSPORT: WATER WAY PASSENGER TRANSPORTATION

N624.32

SEPTEMBER 2020



BUS JOURNEY WITHIN CITY, PER DROP CONSTANT ROUTE

N276.49



BUS JOURNEY INTERCITY, STATE ROUTE, CHARGE PER PERSON

N2361.21



AIR FARE CHARGE FOR SPECIFIED ROUTES SINGLE JOURNEY

N37700.00



JOURNEY BY MOTORCYCLE (OKADA) PER DROP

N317.50



WATER TRANSPORT: WATER WAY PASSENGER TRANSPORTATION

N645.91

YoY % & MoM %



BUS JOURNEY WITHIN CITY, PER DROP CONSTANT ROUTE

YoY % = 89.56 MoM % = 6.95



BUS JOURNEY INTERCITY, STATE ROUTE, CHARGE PER PERSON

YoY % = 51.42 MoM % = 0.68



AIR FARE CHARGE FOR SPECIFIED ROUTES SINGLE JOURNEY

YoY % = 15.08 MoM % = -0.93



JOURNEY BY MOTORCYCLE (OKADA) PER DROP

YoY % = 97.92 MoM % = 5.97



WATER TRANSPORT: WATER WAY PASSENGER TRANSPORTATION

YoY % = 38.74 MoM % = -3.34

Average Transport Fare by Categories -Jigawa State



OCTOBER 2020



BUS JOURNEY WITHIN CITY, PER DROP CONSTANT ROUTE

N325.22



BUS JOURNEY INTERCITY, STATE ROUTE, CHARGE PER PERSON

N1980.32



AIR FARE CHARGE FOR SPECIFIED ROUTES SINGLE JOURNEY

N38250.00



JOURNEY BY MOTORCYCLE (OKADA) PER DROP

N177.94



WATER TRANSPORT: WATER WAY PASSENGER TRANSPORTATION

N785.24

SEPTEMBER 2020



BUS JOURNEY WITHIN CITY, PER DROP CONSTANT ROUTE

N300.43



BUS JOURNEY INTERCITY, STATE ROUTE, CHARGE PER PERSON

N1965.27



AIR FARE CHARGE FOR SPECIFIED ROUTES SINGLE JOURNEY

N38700.00



JOURNEY BY MOTORCYCLE (OKADA) PER DROP

N164.23



WATER TRANSPORT: WATER WAY PASSENGER TRANSPORTATION

N800.73

YoY % & MoM %



BUS JOURNEY WITHIN CITY, PER DROP CONSTANT ROUTE

YoY % = 103.26 MoM % = 8.25



BUS JOURNEY INTERCITY, STATE ROUTE, CHARGE PER PERSON

YoY % = 42.47 MoM % = 0.77



AIR FARE CHARGE FOR SPECIFIED ROUTES SINGLE JOURNEY

YoY % = 8.53 MoM % = -1.16



JOURNEY BY MOTORCYCLE (OKADA) PER DROP

YoY % = 196.57 MoM % = 8.35



WATER TRANSPORT: WATER WAY PASSENGER TRANSPORTATION

YoY % = 53.97 MoM % = -1.93

Average Transport Fare by Categories -Kaduna State



OCTOBER 2020



BUS JOURNEY WITHIN CITY, PER DROP CONSTANT ROUTE

N305.33



BUS JOURNEY INTERCITY, STATE ROUTE, CHARGE PER PERSON

N2083.25



AIR FARE CHARGE FOR SPECIFIED ROUTES SINGLE JOURNEY

N37200.00



JOURNEY BY MOTORCYCLE (OKADA) PER DROP

N164.57



WATER TRANSPORT: WATER WAY PASSENGER TRANSPORTATION

N384.00

SEPTEMBER 2020



BUS JOURNEY WITHIN CITY, PER DROP CONSTANT ROUTE

N294.57



BUS JOURNEY INTERCITY, STATE ROUTE, CHARGE PER PERSON

N2062.03



AIR FARE CHARGE FOR SPECIFIED ROUTES SINGLE JOURNEY

N37600.00



JOURNEY BY MOTORCYCLE (OKADA) PER DROP

N159.78



WATER TRANSPORT: WATER WAY PASSENGER TRANSPORTATION

N384.95

YoY % & MoM %



BUS JOURNEY WITHIN CITY, PER DROP CONSTANT ROUTE

YoY % = 67.76 MoM % = 3.65



BUS JOURNEY INTERCITY, STATE ROUTE, CHARGE PER PERSON

YoY % = 52.73 MoM % = 1.03



AIR FARE CHARGE FOR SPECIFIED ROUTES SINGLE JOURNEY

YoY % = 14.60 MoM % = -1.06



JOURNEY BY MOTORCYCLE (OKADA) PER DROP

YoY % = 89.16 MoM % = 3.00



WATER TRANSPORT: WATER WAY PASSENGER TRANSPORTATION

YoY % = 20.00 MoM % = -0.25

Average Transport Fare by Categories -Kano State



OCTOBER 2020



BUS JOURNEY WITHIN CITY, PER DROP CONSTANT ROUTE

N325.79



BUS JOURNEY INTERCITY, STATE ROUTE, CHARGE PER PERSON

N1786.57



AIR FARE CHARGE FOR SPECIFIED ROUTES SINGLE JOURNEY

N35100.00



JOURNEY BY MOTORCYCLE (OKADA) PER DROP

N205.99



WATER TRANSPORT: WATER WAY PASSENGER TRANSPORTATION

N500.31

SEPTEMBER 2020



BUS JOURNEY WITHIN CITY, PER DROP CONSTANT ROUTE

N300.75



BUS JOURNEY INTERCITY, STATE ROUTE, CHARGE PER PERSON

N1785.45



AIR FARE CHARGE FOR SPECIFIED ROUTES SINGLE JOURNEY

N35850.00



JOURNEY BY MOTORCYCLE (OKADA) PER DROP

N200.00



WATER TRANSPORT: WATER WAY PASSENGER TRANSPORTATION

N501.71

YoY % & MoM %



BUS JOURNEY WITHIN CITY, PER DROP CONSTANT ROUTE

YoY % = 71.47 MoM % = 8.33



BUS JOURNEY INTERCITY, STATE ROUTE, CHARGE PER PERSON

YoY % = 72.45 MoM % = 0.06



AIR FARE CHARGE FOR SPECIFIED ROUTES SINGLE JOURNEY

YoY % = 38.38 MoM % = -2.09



JOURNEY BY MOTORCYCLE (OKADA) PER DROP

YoY % = 157.49 MoM % = 3.00



WATER TRANSPORT: WATER WAY PASSENGER TRANSPORTATION

YoY % = 51.61 MoM % = -0.28

Average Transport Fare by Categories -Katsina State



OCTOBER 2020



BUS JOURNEY WITHIN CITY, PER DROP CONSTANT ROUTE

N307.54



BUS JOURNEY INTERCITY, STATE ROUTE, CHARGE PER PERSON

N2700.61



AIR FARE CHARGE FOR SPECIFIED ROUTES SINGLE JOURNEY

N35200.00



JOURNEY BY MOTORCYCLE (OKADA) PER DROP

N106.20



WATER TRANSPORT: WATER WAY PASSENGER TRANSPORTATION

N620.18

SEPTEMBER 2020



BUS JOURNEY WITHIN CITY, PER DROP CONSTANT ROUTE

N299.62



BUS JOURNEY INTERCITY, STATE ROUTE, CHARGE PER PERSON

N2764.22



AIR FARE CHARGE FOR SPECIFIED ROUTES SINGLE JOURNEY

N36000.00



JOURNEY BY MOTORCYCLE (OKADA) PER DROP

N100.84



WATER TRANSPORT: WATER WAY PASSENGER TRANSPORTATION

N600.79

YoY % & MoM %



BUS JOURNEY WITHIN CITY, PER DROP CONSTANT ROUTE

YoY % = 54.54 MoM % = 2.64



BUS JOURNEY INTERCITY, STATE ROUTE, CHARGE PER PERSON

YoY % = 50.87 MoM % = -2.30



AIR FARE CHARGE FOR SPECIFIED ROUTES SINGLE JOURNEY

YoY % = 43.29 MoM % = -2.22



JOURNEY BY MOTORCYCLE (OKADA) PER DROP

YoY % = 63.38 MoM % = 5.32



WATER TRANSPORT: WATER WAY PASSENGER TRANSPORTATION

YoY % = 51.26 MoM % = 3.23

Average Transport Fare by Categories -Kebbi State



OCTOBER 2020



BUS JOURNEY WITHIN CITY, PER DROP CONSTANT ROUTE

N205.47



BUS JOURNEY INTERCITY, STATE ROUTE, CHARGE PER PERSON

N2278.51



AIR FARE CHARGE FOR SPECIFIED ROUTES SINGLE JOURNEY

N34800.00



JOURNEY BY MOTORCYCLE (OKADA) PER DROP

N135.75



WATER TRANSPORT: WATER WAY PASSENGER TRANSPORTATION

N310.85

SEPTEMBER 2020



BUS JOURNEY WITHIN CITY, PER DROP CONSTANT ROUTE

N192.48



BUS JOURNEY INTERCITY, STATE ROUTE, CHARGE PER PERSON

N2264.10



AIR FARE CHARGE FOR SPECIFIED ROUTES SINGLE JOURNEY

N36000.00



JOURNEY BY MOTORCYCLE (OKADA) PER DROP

N125.60



WATER TRANSPORT: WATER WAY PASSENGER TRANSPORTATION

N315.64

YoY % & MoM %



BUS JOURNEY WITHIN CITY, PER DROP CONSTANT ROUTE

YoY % = -20.05 MoM % = 6.75



BUS JOURNEY INTERCITY, STATE ROUTE, CHARGE PER PERSON

YoY % = 30.20 MoM % = 0.64



AIR FARE CHARGE FOR SPECIFIED ROUTES SINGLE JOURNEY

YoY % = 7.74 MoM % = -3.33



JOURNEY BY MOTORCYCLE (OKADA) PER DROP

YoY % = 108.85 MoM % = 8.08



WATER TRANSPORT: WATER WAY PASSENGER TRANSPORTATION

YoY % = 38.77 MoM % = -1.52

Average Transport Fare by Categories -Kogi State



OCTOBER 2020



BUS JOURNEY WITHIN CITY, PER DROP CONSTANT ROUTE

N337.56



BUS JOURNEY INTERCITY, STATE ROUTE, CHARGE PER PERSON

N2884.62



AIR FARE CHARGE FOR SPECIFIED ROUTES SINGLE JOURNEY

N35000.00



JOURNEY BY MOTORCYCLE (OKADA) PER DROP

N372.45



WATER TRANSPORT: WATER WAY PASSENGER TRANSPORTATION

N750.25

SEPTEMBER 2020



BUS JOURNEY WITHIN CITY, PER DROP CONSTANT ROUTE

N331.69



BUS JOURNEY INTERCITY, STATE ROUTE, CHARGE PER PERSON

N2876.18



AIR FARE CHARGE FOR SPECIFIED ROUTES SINGLE JOURNEY

N35750.00



JOURNEY BY MOTORCYCLE (OKADA) PER DROP

N362.47



WATER TRANSPORT: WATER WAY PASSENGER TRANSPORTATION

N720.66

YoY % & MoM %



BUS JOURNEY WITHIN CITY, PER DROP CONSTANT ROUTE

YoY % = 54.84 MoM % = 1.77



BUS JOURNEY INTERCITY, STATE ROUTE, CHARGE PER PERSON

YoY % = 44.96 MoM % = 0.29



AIR FARE CHARGE FOR SPECIFIED ROUTES SINGLE JOURNEY

YoY % = 12.18 MoM % = -2.10



JOURNEY BY MOTORCYCLE (OKADA) PER DROP

YoY % = 89.06 MoM % = 2.75



WATER TRANSPORT: WATER WAY PASSENGER TRANSPORTATION

YoY % = 41.56 MoM % = 4.11

Average Transport Fare by Categories -Kwara State



OCTOBER 2020



BUS JOURNEY WITHIN CITY, PER DROP CONSTANT ROUTE

N254.88



BUS JOURNEY INTERCITY, STATE ROUTE, CHARGE PER PERSON

N2050.49



AIR FARE CHARGE FOR SPECIFIED ROUTES SINGLE JOURNEY

N35450.00



JOURNEY BY MOTORCYCLE (OKADA) PER DROP

N305.45



WATER TRANSPORT: WATER WAY PASSENGER TRANSPORTATION

N824.87

SEPTEMBER 2020



BUS JOURNEY WITHIN CITY, PER DROP CONSTANT ROUTE

N239.64



BUS JOURNEY INTERCITY, STATE ROUTE, CHARGE PER PERSON

N2030.45



AIR FARE CHARGE FOR SPECIFIED ROUTES SINGLE JOURNEY

N36800.00



JOURNEY BY MOTORCYCLE (OKADA) PER DROP

N300.80



WATER TRANSPORT: WATER WAY PASSENGER TRANSPORTATION

N805.73

YoY % & MoM %



BUS JOURNEY WITHIN CITY, PER DROP CONSTANT ROUTE

YoY % = 64.44 MoM % = 6.36



BUS JOURNEY INTERCITY, STATE ROUTE, CHARGE PER PERSON

YoY % = 11.74 MoM % = 0.99



AIR FARE CHARGE FOR SPECIFIED ROUTES SINGLE JOURNEY

YoY % = 0.67 MoM % = -3.67



JOURNEY BY MOTORCYCLE (OKADA) PER DROP

YoY % = 70.64 MoM % = 1.55



WATER TRANSPORT: WATER WAY PASSENGER TRANSPORTATION

YoY % = 37.48 MoM % = 2.38

Average Transport Fare by Categories -Lagos State



OCTOBER 2020



BUS JOURNEY WITHIN CITY, PER DROP CONSTANT ROUTE

N400.62



BUS JOURNEY INTERCITY, STATE ROUTE, CHARGE PER PERSON

N3073.41



AIR FARE CHARGE FOR SPECIFIED ROUTES SINGLE JOURNEY

N38200.00



JOURNEY BY MOTORCYCLE (OKADA) PER DROP

N340.10



WATER TRANSPORT: WATER WAY PASSENGER TRANSPORTATION

N725.25

SEPTEMBER 2020



BUS JOURNEY WITHIN CITY, PER DROP CONSTANT ROUTE

N394.12



BUS JOURNEY INTERCITY, STATE ROUTE, CHARGE PER PERSON

N3073.25



AIR FARE CHARGE FOR SPECIFIED ROUTES SINGLE JOURNEY

N39750.00



JOURNEY BY MOTORCYCLE (OKADA) PER DROP

N325.33



WATER TRANSPORT: WATER WAY PASSENGER TRANSPORTATION

N720.18

YoY % & MoM %



BUS JOURNEY WITHIN CITY, PER DROP CONSTANT ROUTE

YoY % = 60.25 MoM % = 1.65



BUS JOURNEY INTERCITY, STATE ROUTE, CHARGE PER PERSON

YoY % = 34.27 MoM % = 0.01



AIR FARE CHARGE FOR SPECIFIED ROUTES SINGLE JOURNEY

YoY % = 14.37 MoM % = -3.90



JOURNEY BY MOTORCYCLE (OKADA) PER DROP

YoY % = 93.24 MoM % = 4.54



WATER TRANSPORT: WATER WAY PASSENGER TRANSPORTATION

YoY % = 48.92 MoM % = 0.70

Average Transport Fare by Categories -Nasarawa State



OCTOBER 2020



BUS JOURNEY WITHIN CITY, PER DROP CONSTANT ROUTE

N422.16



BUS JOURNEY INTERCITY, STATE ROUTE, CHARGE PER PERSON

N2172.30



AIR FARE CHARGE FOR SPECIFIED ROUTES SINGLE JOURNEY

N35200.00



JOURNEY BY MOTORCYCLE (OKADA) PER DROP

N202.35



WATER TRANSPORT: WATER WAY PASSENGER TRANSPORTATION

N600.45

SEPTEMBER 2020



BUS JOURNEY WITHIN CITY, PER DROP CONSTANT ROUTE

N399.72



BUS JOURNEY INTERCITY, STATE ROUTE, CHARGE PER PERSON

N2106.00



AIR FARE CHARGE FOR SPECIFIED ROUTES SINGLE JOURNEY

N35700.00



JOURNEY BY MOTORCYCLE (OKADA) PER DROP

N197.64



WATER TRANSPORT: WATER WAY PASSENGER TRANSPORTATION

N586.33

YoY % & MoM %



BUS JOURNEY WITHIN CITY, PER DROP CONSTANT ROUTE

YoY % = 72.31 MoM % = 5.61



BUS JOURNEY INTERCITY, STATE ROUTE, CHARGE PER PERSON

YoY % = 42.91 MoM % = 3.15



AIR FARE CHARGE FOR SPECIFIED ROUTES SINGLE JOURNEY

YoY % = 39.13 MoM % = -1.40



JOURNEY BY MOTORCYCLE (OKADA) PER DROP

YoY % = 44.54 MoM % = 2.38



WATER TRANSPORT: WATER WAY PASSENGER TRANSPORTATION

YoY % = 51.25 MoM % = 2.41

Average Transport Fare by Categories -Niger State



OCTOBER 2020



BUS JOURNEY WITHIN CITY, PER DROP CONSTANT ROUTE

N310.25



BUS JOURNEY INTERCITY, STATE ROUTE, CHARGE PER PERSON

N2000.30



AIR FARE CHARGE FOR SPECIFIED ROUTES SINGLE JOURNEY

N36500.00



JOURNEY BY MOTORCYCLE (OKADA) PER DROP

N146.34



WATER TRANSPORT: WATER WAY PASSENGER TRANSPORTATION

N325.12

SEPTEMBER 2020



BUS JOURNEY WITHIN CITY, PER DROP CONSTANT ROUTE

N288.77



BUS JOURNEY INTERCITY, STATE ROUTE, CHARGE PER PERSON

N1979.82



AIR FARE CHARGE FOR SPECIFIED ROUTES SINGLE JOURNEY

N38000.00



JOURNEY BY MOTORCYCLE (OKADA) PER DROP

N142.67



WATER TRANSPORT: WATER WAY PASSENGER TRANSPORTATION

N301.45

YoY % & MoM %



BUS JOURNEY WITHIN CITY, PER DROP CONSTANT ROUTE

YoY % = 93.91 MoM % = 7.44



BUS JOURNEY INTERCITY, STATE ROUTE, CHARGE PER PERSON

YoY % = 29.89 MoM % = 1.03



AIR FARE CHARGE FOR SPECIFIED ROUTES SINGLE JOURNEY

YoY % = 19.67 MoM % = -3.95



JOURNEY BY MOTORCYCLE (OKADA) PER DROP

YoY % = 78.46 MoM % = 2.57



WATER TRANSPORT: WATER WAY PASSENGER TRANSPORTATION

YoY % = 58.60 MoM % = 7.85

Average Transport Fare by Categories -Ogun State



OCTOBER 2020



BUS JOURNEY WITHIN CITY, PER DROP CONSTANT ROUTE

N339.57



BUS JOURNEY INTERCITY, STATE ROUTE, CHARGE PER PERSON

N1904.60



AIR FARE CHARGE FOR SPECIFIED ROUTES SINGLE JOURNEY

N35500.00



JOURNEY BY MOTORCYCLE (OKADA) PER DROP

N165.12



WATER TRANSPORT: WATER WAY PASSENGER TRANSPORTATION

N986.00

SEPTEMBER 2020



BUS JOURNEY WITHIN CITY, PER DROP CONSTANT ROUTE

N324.09



BUS JOURNEY INTERCITY, STATE ROUTE, CHARGE PER PERSON

N1860.72



AIR FARE CHARGE FOR SPECIFIED ROUTES SINGLE JOURNEY

N37250.00



JOURNEY BY MOTORCYCLE (OKADA) PER DROP

N164.61



WATER TRANSPORT: WATER WAY PASSENGER TRANSPORTATION

N975.00

YoY % & MoM %



BUS JOURNEY WITHIN CITY, PER DROP CONSTANT ROUTE

YoY % = 107.05 MoM % = 4.78



BUS JOURNEY INTERCITY, STATE ROUTE, CHARGE PER PERSON

YoY % = 64.90 MoM % = 2.36



AIR FARE CHARGE FOR SPECIFIED ROUTES SINGLE JOURNEY

YoY % = 16.01 MoM % = -4.70



JOURNEY BY MOTORCYCLE (OKADA) PER DROP

YoY % = -14.00 MoM % = 0.31



WATER TRANSPORT: WATER WAY PASSENGER TRANSPORTATION

YoY % = 21.88 MoM % = 1.13

Average Transport Fare by Categories -Ondo State



OCTOBER 2020



BUS JOURNEY WITHIN CITY, PER DROP CONSTANT ROUTE

N325.66



BUS JOURNEY INTERCITY, STATE ROUTE, CHARGE PER PERSON

N2430.10



AIR FARE CHARGE FOR SPECIFIED ROUTES SINGLE JOURNEY

N35000.00



JOURNEY BY MOTORCYCLE (OKADA) PER DROP

N330.21



WATER TRANSPORT: WATER WAY PASSENGER TRANSPORTATION

N789.00

SEPTEMBER 2020



BUS JOURNEY WITHIN CITY, PER DROP CONSTANT ROUTE

N320.45



BUS JOURNEY INTERCITY, STATE ROUTE, CHARGE PER PERSON

N2395.07



AIR FARE CHARGE FOR SPECIFIED ROUTES SINGLE JOURNEY

N35600.00



JOURNEY BY MOTORCYCLE (OKADA) PER DROP

N300.00



WATER TRANSPORT: WATER WAY PASSENGER TRANSPORTATION

N782.19

YoY % & MoM %



BUS JOURNEY WITHIN CITY, PER DROP CONSTANT ROUTE

YoY % = 91.56 MoM % = 1.63



BUS JOURNEY INTERCITY, STATE ROUTE, CHARGE PER PERSON

YoY % = 32.07 MoM % = 1.46



AIR FARE CHARGE FOR SPECIFIED ROUTES SINGLE JOURNEY

YoY % = 7.96 MoM % = -1.69



JOURNEY BY MOTORCYCLE (OKADA) PER DROP

YoY % = 79.46 MoM % = 10.07



WATER TRANSPORT: WATER WAY PASSENGER TRANSPORTATION

YoY % = 22.52 MoM % = 0.87

Average Transport Fare by Categories

-Osun State



OCTOBER 2020



BUS JOURNEY WITHIN CITY, **PER DROP CONSTANT ROUTE**

N275.64



BUS JOURNEY INTERCITY, STATE ROUTE. **CHARGE PER PERSON**

N1871.44



AIR FARE CHARGE FOR SPECIFIED ROUTES SINGLE JOURNEY

N35000.00



JOURNEY BY MOTORCYCLE (OKADA) PER DROP

N257.82



WATER TRANSPORT: WATER WAY PASSENGER TRANSPORTATION

N595.33

SEPTEMBER 2020



BUS JOURNEY WITHIN CITY, **PER DROP CONSTANT ROUTE**

N263.46



BUS JOURNEY INTERCITY, STATE ROUTE, **CHARGE PER PERSON**

N1823.46



AIR FARE CHARGE FOR SPECIFIED ROUTES SINGLE JOURNEY

N35300.00



JOURNEY BY MOTORCYCLE (OKADA) **PER DROP**

N247.56



WATER TRANSPORT: WATER WAY PASSENGER TRANSPORTATION

N600.00

YoY % & MoM %



BUS JOURNEY WITHIN CITY, **PER DROP CONSTANT ROUTE**

YoY % = 67.05 MoM % = 4.62



BUS JOURNEY INTERCITY, STATE ROUTE, **CHARGE PER PERSON**

YoY % = 62.03 MoM % = 2.63



AIR FARE CHARGE FOR SPECIFIED ROUTES SINGLE JOURNEY

YoY % = 38.72 MoM % = -0.85



JOURNEY BY MOTORCYCLE (OKADA) **PER DROP**

YoY % =57.21 MoM % = 4.14



WATER TRANSPORT: WATER WAY PASSENGER TRANSPORTATION

YoY % = 30.84 MoM % = -0.78

Average Transport Fare by Categories -Oyo State



OCTOBER 2020



BUS JOURNEY WITHIN CITY, PER DROP CONSTANT ROUTE

N350.11



BUS JOURNEY INTERCITY, STATE ROUTE, CHARGE PER PERSON

N2355.34



AIR FARE CHARGE FOR SPECIFIED ROUTES SINGLE JOURNEY

N35150.00



JOURNEY BY MOTORCYCLE (OKADA) PER DROP

N200.55



WATER TRANSPORT: WATER WAY PASSENGER TRANSPORTATION

N600.00

SEPTEMBER 2020



BUS JOURNEY WITHIN CITY, PER DROP CONSTANT ROUTE

N347.48



BUS JOURNEY INTERCITY, STATE ROUTE, CHARGE PER PERSON

N2253.57



AIR FARE CHARGE FOR SPECIFIED ROUTES SINGLE JOURNEY

N35700.00



JOURNEY BY MOTORCYCLE (OKADA) PER DROP

N200.00



WATER TRANSPORT: WATER WAY PASSENGER TRANSPORTATION

N604.20

YoY % & MoM %



BUS JOURNEY WITHIN CITY, PER DROP CONSTANT ROUTE

YoY % = 84.27 MoM % = 0.76



BUS JOURNEY INTERCITY, STATE ROUTE, CHARGE PER PERSON

YoY % = 50.40 MoM % = 4.52



AIR FARE CHARGE FOR SPECIFIED ROUTES SINGLE JOURNEY

YoY % = 38.93 MoM % = -1.54



JOURNEY BY MOTORCYCLE (OKADA) PER DROP

YoY % = 167.40 MoM % = 0.28



WATER TRANSPORT: WATER WAY PASSENGER TRANSPORTATION

YoY % = 30.72 MoM % = -0.70

Average Transport Fare by Categories -Plateau State



OCTOBER 2020



BUS JOURNEY WITHIN CITY, PER DROP CONSTANT ROUTE

N378.20



BUS JOURNEY INTERCITY, STATE ROUTE, CHARGE PER PERSON

N3005.23



AIR FARE CHARGE FOR SPECIFIED ROUTES SINGLE JOURNEY

N36250.00



JOURNEY BY MOTORCYCLE (OKADA) PER DROP

N257.55



WATER TRANSPORT: WATER WAY PASSENGER TRANSPORTATION

N586.20

SEPTEMBER 2020



BUS JOURNEY WITHIN CITY, PER DROP CONSTANT ROUTE

N372.45



BUS JOURNEY INTERCITY, STATE ROUTE, CHARGE PER PERSON

N2973.65



AIR FARE CHARGE FOR SPECIFIED ROUTES SINGLE JOURNEY

N37500.00



JOURNEY BY MOTORCYCLE (OKADA) PER DROP

N230.47



WATER TRANSPORT: WATER WAY PASSENGER TRANSPORTATION

N579.61

YoY % & MoM %



BUS JOURNEY WITHIN CITY, PER DROP CONSTANT ROUTE

YoY % = 99.05 MoM % = 1.54



BUS JOURNEY INTERCITY, STATE ROUTE, CHARGE PER PERSON

YoY % = 32.97 MoM % = 1.06



AIR FARE CHARGE FOR SPECIFIED ROUTES SINGLE JOURNEY

YoY % = 30.87 MoM % = -3.33



JOURNEY BY MOTORCYCLE (OKADA) PER DROP

YoY % = 196.03 MoM % = 11.75



WATER TRANSPORT: WATER WAY PASSENGER TRANSPORTATION

YoY % = 77.64 MoM % = 1.14

Average Transport Fare by Categories -Rivers State



OCTOBER 2020



BUS JOURNEY WITHIN CITY, PER DROP CONSTANT ROUTE

N226.73



BUS JOURNEY INTERCITY, STATE ROUTE, CHARGE PER PERSON

N1975.32



AIR FARE CHARGE FOR SPECIFIED ROUTES SINGLE JOURNEY

N38240.00



JOURNEY BY MOTORCYCLE (OKADA) PER DROP

N352.47



WATER TRANSPORT: WATER WAY PASSENGER TRANSPORTATION

N2175.35

SEPTEMBER 2020



BUS JOURNEY WITHIN CITY, PER DROP CONSTANT ROUTE

N207.35



BUS JOURNEY INTERCITY, STATE ROUTE, CHARGE PER PERSON

N1923.25



AIR FARE CHARGE FOR SPECIFIED ROUTES SINGLE JOURNEY

N39520.00



JOURNEY BY MOTORCYCLE (OKADA) PER DROP

N345.80



WATER TRANSPORT: WATER WAY PASSENGER TRANSPORTATION

N2200.64

YoY % & MoM %



BUS JOURNEY WITHIN CITY, PER DROP CONSTANT ROUTE

YoY % = 51.15 MoM % = 9.35



BUS JOURNEY INTERCITY, STATE ROUTE, CHARGE PER PERSON

YoY % =29.11 MoM % = 2.71



AIR FARE CHARGE FOR SPECIFIED ROUTES SINGLE JOURNEY

YoY % = 8.51 MoM % = -3.24



JOURNEY BY MOTORCYCLE (OKADA) PER DROP

YoY % = 76.24 MoM % = 1.93



WATER TRANSPORT: WATER WAY PASSENGER TRANSPORTATION

YoY % = 21.53 MoM % = -1.15

Average Transport Fare by Categories -Sokoto State



OCTOBER 2020



BUS JOURNEY WITHIN CITY, PER DROP CONSTANT ROUTE

N239.28



BUS JOURNEY INTERCITY, STATE ROUTE, CHARGE PER PERSON

N3055.12



AIR FARE CHARGE FOR SPECIFIED ROUTES SINGLE JOURNEY

N33250.00



JOURNEY BY MOTORCYCLE (OKADA) PER DROP

N158.45



WATER TRANSPORT: WATER WAY PASSENGER TRANSPORTATION

N578.14

SEPTEMBER 2020



BUS JOURNEY WITHIN CITY, PER DROP CONSTANT ROUTE

N236.55



BUS JOURNEY INTERCITY, STATE ROUTE, CHARGE PER PERSON

N3000.00



AIR FARE CHARGE FOR SPECIFIED ROUTES SINGLE JOURNEY

N33700.00



JOURNEY BY MOTORCYCLE (OKADA) PER DROP

N150.34



WATER TRANSPORT: WATER WAY PASSENGER TRANSPORTATION

N560.20

YoY % & MoM %



BUS JOURNEY WITHIN CITY, PER DROP CONSTANT ROUTE

YoY % = 70.91 MoM % = 1.15



BUS JOURNEY INTERCITY, STATE ROUTE, CHARGE PER PERSON

YoY % = 61.65 MoM % = 1.84



AIR FARE CHARGE FOR SPECIFIED ROUTES SINGLE JOURNEY

YoY % = 31.94 MoM % = -1.34



JOURNEY BY MOTORCYCLE (OKADA) PER DROP

YoY % = 82.13 MoM % = 5.39



WATER TRANSPORT: WATER WAY PASSENGER TRANSPORTATION

YoY % = 37.65 MoM % = 3.20

Average Transport Fare by Categories -Taraba State



OCTOBER 2020



BUS JOURNEY WITHIN CITY, PER DROP CONSTANT ROUTE

N355.23



BUS JOURNEY INTERCITY, STATE ROUTE, CHARGE PER PERSON

N2171.65



AIR FARE CHARGE FOR SPECIFIED ROUTES SINGLE JOURNEY

N35000.00



JOURNEY BY MOTORCYCLE (OKADA) PER DROP

N328.94



WATER TRANSPORT: WATER WAY PASSENGER TRANSPORTATION

N346.20

SEPTEMBER 2020



BUS JOURNEY WITHIN CITY, PER DROP CONSTANT ROUTE

N349.87



BUS JOURNEY INTERCITY, STATE ROUTE, CHARGE PER PERSON

N2135.07



AIR FARE CHARGE FOR SPECIFIED ROUTES SINGLE JOURNEY

N36150.00



JOURNEY BY MOTORCYCLE (OKADA) PER DROP

N310.20



WATER TRANSPORT: WATER WAY PASSENGER TRANSPORTATION

N320.60

YoY % & MoM %



BUS JOURNEY WITHIN CITY, PER DROP CONSTANT ROUTE

YoY % = 61.47 MoM % = 1.53



BUS JOURNEY INTERCITY, STATE ROUTE, CHARGE PER PERSON

YoY % = 24.09 MoM % = 1.71



AIR FARE CHARGE FOR SPECIFIED ROUTES SINGLE JOURNEY

YoY % = 33.43 MoM % = -3.18



JOURNEY BY MOTORCYCLE (OKADA) PER DROP

YoY % = 82.74 MoM % = 6.04



WATER TRANSPORT: WATER WAY PASSENGER TRANSPORTATION

YoY % = 1.82 MoM % = 7.99

Average Transport Fare by Categories -Yobe State



OCTOBER 2020



BUS JOURNEY WITHIN CITY, PER DROP CONSTANT ROUTE

N315.47



BUS JOURNEY INTERCITY, STATE ROUTE, CHARGE PER PERSON

N1876.55



AIR FARE CHARGE FOR SPECIFIED ROUTES SINGLE JOURNEY

N37000.00



JOURNEY BY MOTORCYCLE (OKADA) PER DROP

N335.20



WATER TRANSPORT: WATER WAY PASSENGER TRANSPORTATION

N467.85

SEPTEMBER 2020



BUS JOURNEY WITHIN CITY, PER DROP CONSTANT ROUTE

N305.01



BUS JOURNEY INTERCITY, STATE ROUTE, CHARGE PER PERSON

N1820.30



AIR FARE CHARGE FOR SPECIFIED ROUTES SINGLE JOURNEY

N37500.00



JOURNEY BY MOTORCYCLE (OKADA) PER DROP

N302.67



WATER TRANSPORT: WATER WAY PASSENGER TRANSPORTATION

N425.87

YoY % & MoM %



BUS JOURNEY WITHIN CITY, PER DROP CONSTANT ROUTE

YoY % = 99.66 MoM % = 3.43



BUS JOURNEY INTERCITY, STATE ROUTE, CHARGE PER PERSON

YoY % = 56.38 MoM % = 3.09



AIR FARE CHARGE FOR SPECIFIED ROUTES SINGLE JOURNEY

YoY % = 22.31 MoM % = -1.33



JOURNEY BY MOTORCYCLE (OKADA) PER DROP

YoY % = 112.15 MoM % = 10.75



WATER TRANSPORT: WATER WAY PASSENGER TRANSPORTATION

YoY % = 33.67 MoM % = 9.86

Average Transport Fare by Categories -Zamfara State



OCTOBER 2020



BUS JOURNEY WITHIN CITY, PER DROP CONSTANT ROUTE

N585.34



BUS JOURNEY INTERCITY, STATE ROUTE, CHARGE PER PERSON

N1764.25



AIR FARE CHARGE FOR SPECIFIED ROUTES SINGLE JOURNEY

N36250.00



JOURNEY BY MOTORCYCLE (OKADA) PER DROP

N182.10



WATER TRANSPORT: WATER WAY PASSENGER TRANSPORTATION

N495.21

SEPTEMBER 2020



BUS JOURNEY WITHIN CITY, PER DROP CONSTANT ROUTE

N579.84



BUS JOURNEY INTERCITY, STATE ROUTE, CHARGE PER PERSON

N1720.32



AIR FARE CHARGE FOR SPECIFIED ROUTES SINGLE JOURNEY

N36800.00



JOURNEY BY MOTORCYCLE (OKADA) PER DROP

N179.48



WATER TRANSPORT: WATER WAY PASSENGER TRANSPORTATION

N500.27

YoY % & MoM %



BUS JOURNEY WITHIN CITY, PER DROP CONSTANT ROUTE

YoY % = 80.10 MoM % = 0.95



BUS JOURNEY INTERCITY, STATE ROUTE, CHARGE PER PERSON

YoY % = 47.02 MoM % = 2.55



AIR FARE CHARGE FOR SPECIFIED ROUTES SINGLE JOURNEY

YoY % = 12.23 MoM % = -1.49



JOURNEY BY MOTORCYCLE (OKADA) PER DROP

YoY % = 160.14 MoM % = 1.46



WATER TRANSPORT: WATER WAY PASSENGER TRANSPORTATION

YoY % = 54.75 MoM % = -1.01

METHODOLOGY

Field work is done solely by over 700 NBS Staff in all States of the federation supported by supervisors who are monitored by internal and external observers.

Prices are collected across all the 774 local governments across all States and the FCT from over 10,000 respondents and locations and reflect actual prices households state they actually bought those fuels together with the prices reportedly sold by the fuel suppliers.

The average of all these prices is then reported for each state and the average for the country is the average for the state.

NBS audit team subsequently conducts randomly selected verification of prices recorded.

ACKNOWLEDGEMENTS/CONTACTS

Acknowledgements

We acknowledge our technical partners, Proshare in the design, concept and production of this publication.



Contact Us

@nigerianstat

- **F** NBSNigeria
- www.nigerianstat.gov.ng

- Head Office Address
 Plot 762, Independence Avenue, Central
 Business District, FCT, Abuja Nigeria.
- +234 803 386 5388
- feedback@nigerianstat.gov.ng