

# **Telecoms Data:** Active Voice and Internet, Porting and Tariff Information

(Q4 2022)

**Report Date: April 2023** 

Data Source: National Bureau of Statistics (NBS)



Executive Summary	3	
Active Voice/Internet Subscription by Operator	4	
Active Subscribers for Data (Internet) Services by Operator	5	
Porting Activities By Network	6	
Active Voice Subscription by Zone	7	
Active Internet Subscription by Zone	8	
Methodology	9	
Appendix	10	
Contact	11	

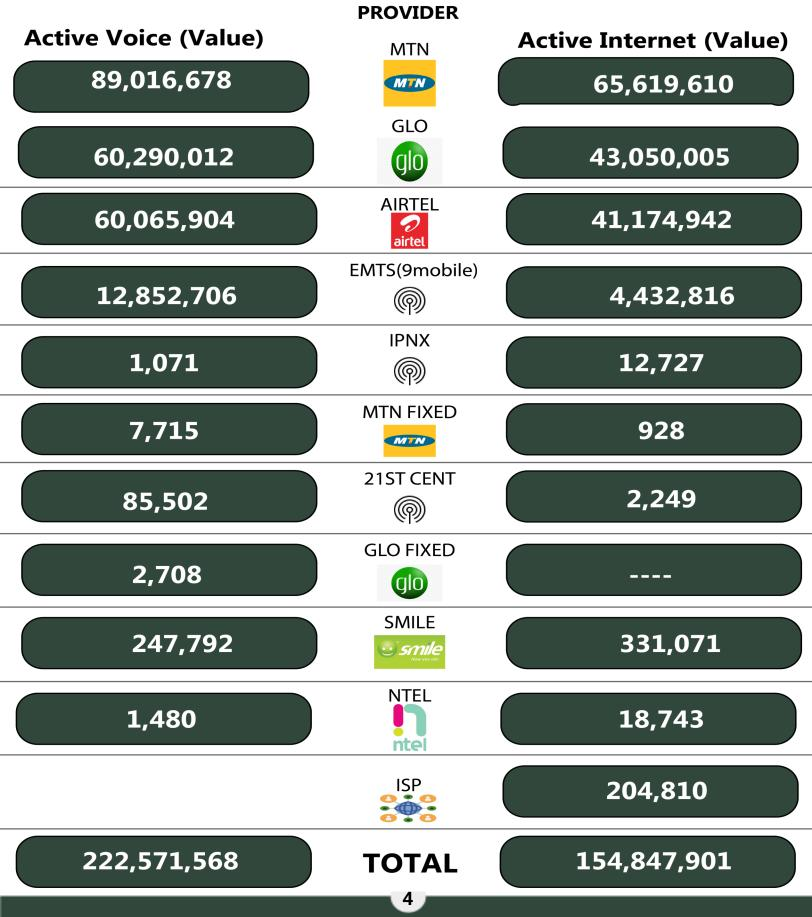
# **EXECUTIVE SUMMARY**

The total number of active voice subscribers in Q4 2022 was 222,571,568 from the 195,463,898 reported in Q4 2021, indicating a growth rate of 13.87%. On a quarter-on-quarter basis, this grew by 4.89%. Also, in Q4 2022, the total number of active internet subscribers stood at 154,847,901 from 141,971,560 reported in Q4 2021, showing an increase of 9.07%. On a quarter-on-quarter basis, this grew by 1.35%.

On state profile analysis, Lagos state had the highest number of active voice subscribers in Q4 2022 with 26,460,867, followed by Ogun with 12,994,352 and Kano with 12,373,201. On the other hand, Bayelsa recorded the least with 1,571,692, followed by Ebonyi and Ekiti with 1,920,996 and 2,001,846 respectively. In addition, Lagos state had the highest number of active internet subscribers in Q4 2022 with 18,702,394, followed by Ogun with 9,206,614 and Kano with 8,470,131. On the other hand, Bayelsa recorded the least with 1,101,002, followed by Ebonyi and Ekiti with 1,264,825 and 1,474,970 respectively. However, MTN had the highest share of subscriptions in Q4 2022.

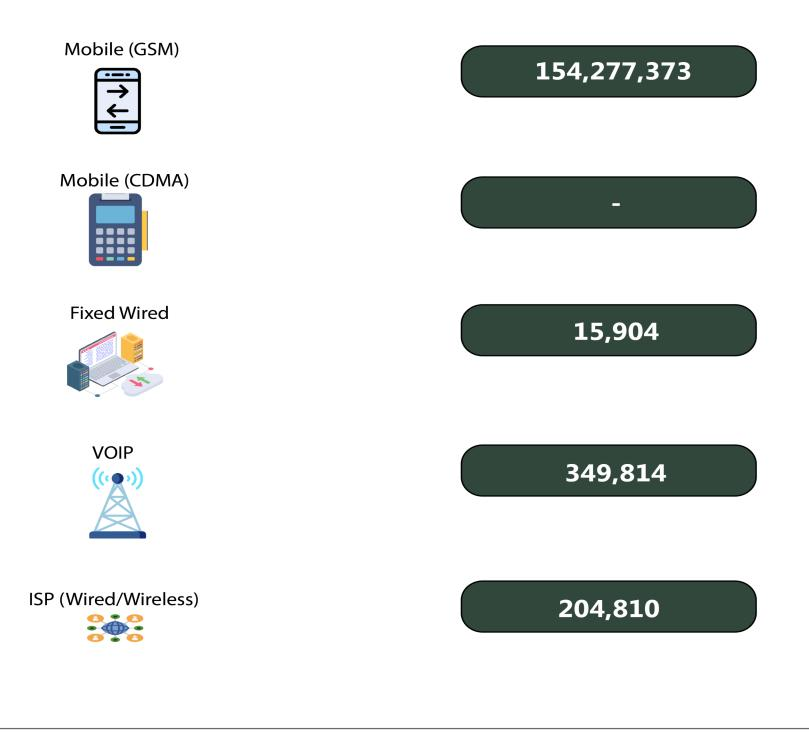
ACTIVE VOICE/INTERNET SUBSCRIPTION BY OPERATOR





ACTIVE SUBSCRIBERS FOR DATA (INTERNET) SERVICES BY OPERATOR






TOTAL

# 154,847,901

PORTING ACTIVITIES

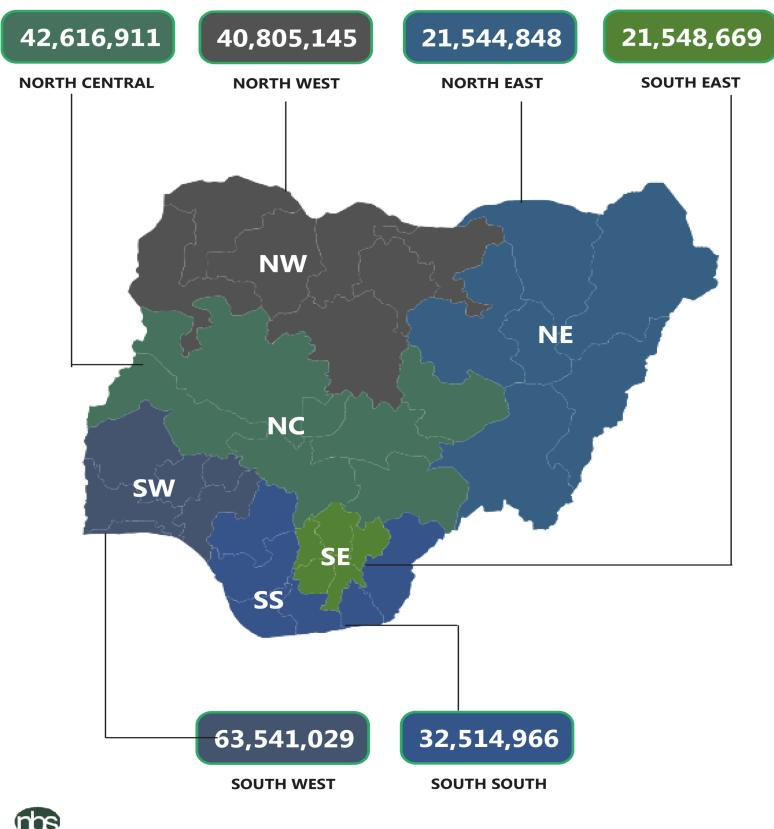


**Porting Activities By Network** 



ACTIVE VOICE SUBSCRIPTION PER ZONE

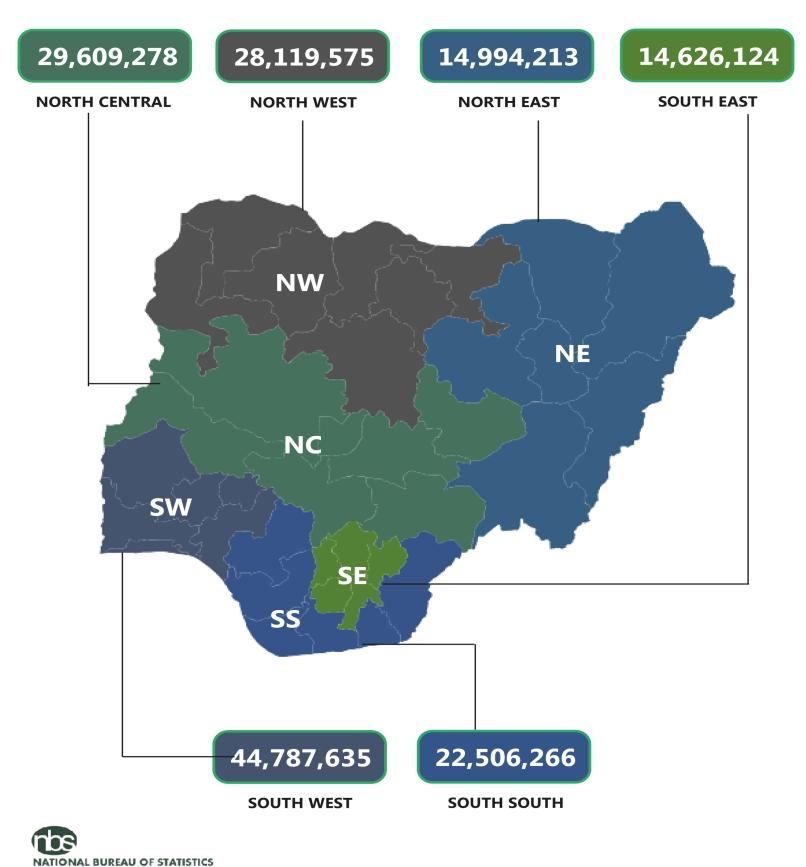




## NATIONAL BUREAU OF STATISTICS

ACTIVE INTERNET SUBSCRIPTION PER ZONE





# METHODOLOGY

Data is provided by the Nigerian Communications Commission (NCC) and verified and validated by the National Bureau of Statistics (NBS)

G. Active Voice /Internet Subscription by Network for Q4 2022				
Operator	Voice	Internet		
MTN	89,016,678	65,619,610		
GLO	60,290,012	43,050,005		
AIRTEL	60,065,904	41,174,942		
EMTS	12,852,706	4,432,816		
MTN FIXED	7,715	928		
21ST CENTURY	85,502	2,249		
IPNX	1,071	12,727		
SMILE	247,792	331,071		
NTEL	1,480	18,743		
GLO FIXED	2,708	-		
ISP	-	204,810		
TOTAL	222,571,568	154,847,901		

#### H. Porting Activities by Network Q4 2022

		•
Operator	Ported -In	Ported -Out
MTN	1,812	144
GLO	749	208
AIRTEL	154	510
EMTS	114	1,967
TOTAL	2,829	2,829

Active subscribers for telephony services by operators		
MONTH	Dec'22	
Airtel	60,065,904	
9mobile	12,852,706	
Globacom	60,290,012	
MTN	89,016,678	
Visafone		
TOTAL	222,225,300	
MONTH	Dec'22	
MTN Fixed	7,715	
Glo Fixed	2,708	
ipNX	1,071	
21st Century	85,502	
TOTAL	96,996	
MONTH	Dec'22	
SMILE	247,792	
NTEL	1,480	
TOTAL	249,272	
GRAND TOTAL	222,571,568.00	
Active subscribers for data (internet) services by operators		
MONTH	Dec'22	
Mobile (GSM)	154,277,373	
Mobile (CDMA)		
Fixed Wired	15,904	
ISP(Wired/Wireless)	204,810	
VoIP	349,814	
TOTAL	154,847,901	





#### National Bureau of Statistics Head Office

Plot 762 Independence Avenue, Central Business District, Garki Abuja. Sunday J. Ichedi Information Desk

Head, Communication & Public Relations Department (C&PRD) Phone: +2348037051701 sjichedi@nigerianstat.gov.ng Moses Mathew Statistical Information Officer

Phone: +2347069071157 matmoses@nigerianstat.gov.ng Nuhu Joseph Waney II Chief of Protocol

Phone: +2348037020063 jwnuhu@nigerianstat.gov.ng



### @nbs\_nigeria



## NBSNigeria



### nbs\_nigeria

