

# **Automotive Gas Oil**

# (Diesel) Price Watch

(FEBRUARY 2024)

**Report Date: March 2023** 

Data Source: National Bureau of Statistics (NBS)

### CONTENT

| Methodology                                 | 3 |
|---|---|
| Executive Summary                           | 4 |
| Average Diesel Prices Across States         | 5 |
| Average Diesel Prices Across Zones ———————— | 6 |
| 12 Months Average Prices                    | 7 |
| Appendix                                    | 8 |
| Contact                                     | 9 |

#### METHODOLOGY

The data collection was conducted in sample outlets spread across 774 local government areas in all the 36 states and the FCT, Abuja. The data was collected from over 10,000 respondents located in the outlets. The estimates were derived from the weights generated from household expenditure on fuel and the actual prices households bought those fuels. This data collection exercise was done by over 700 NBS staff in all the states and the FCT and were closely monitored by quality control officers with sophisticated monitoring guidelines.

The average prices are reported for each state and the FCT, Abuja accordingly.

### **EXECUTIVE SUMMARY**

The average retail price of Automotive Gas Oil (Diesel) paid by consumers increased by 50.20% on a year-on-year basis from a lower cost of N836.91 per litre recorded in the corresponding month of last year (i.e., February 2023) to a higher cost of N1,257.06 per litre in February 2024.

On a month-on-month basis, an increase of 9.02% was recorded from N1,153.01 in the preceding month of January 2024 to an average of N1,257.06 in February 2024. Looking at the variations in the States prices, the top three State with the highest average price of the product in February 2024 include Akwa Ibom State (N1,525.00), Gombe State (N1,500.00) and Kwara (N1,444.00). Furthermore, the top three lowest prices were recorded in the following State namely, Adamawa State (N1,037.50), Kano State (N1,111.43) and Katsina State (N1,125.00).


The Zonal representation of the average price of Automotive Gas Oil (Diesel) shows that South South Zone has the highest price of N1,343.09 while South West Zone has the lowest price N1,164.05 when compared with other Zones.

4

## AUTOMOTIVE GAS OIL (DIESEL) PRICE WATCH - FEBRUARY 2024

Average Diesel Prices Across States

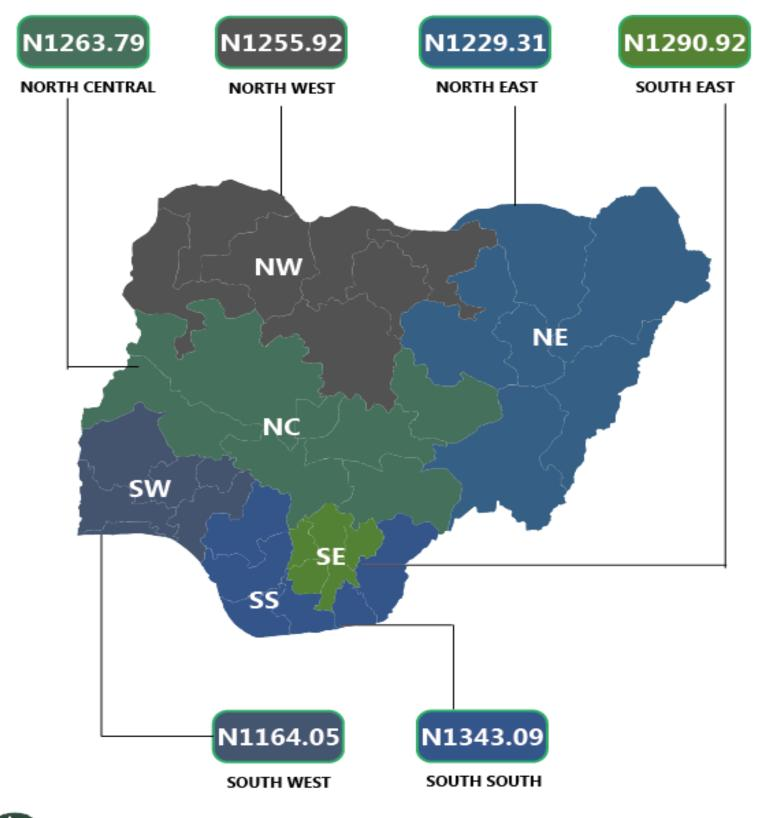




# AUTOMOTIVE GAS OIL (DIESEL) PRICE WATCH - FEBRUARY 2024

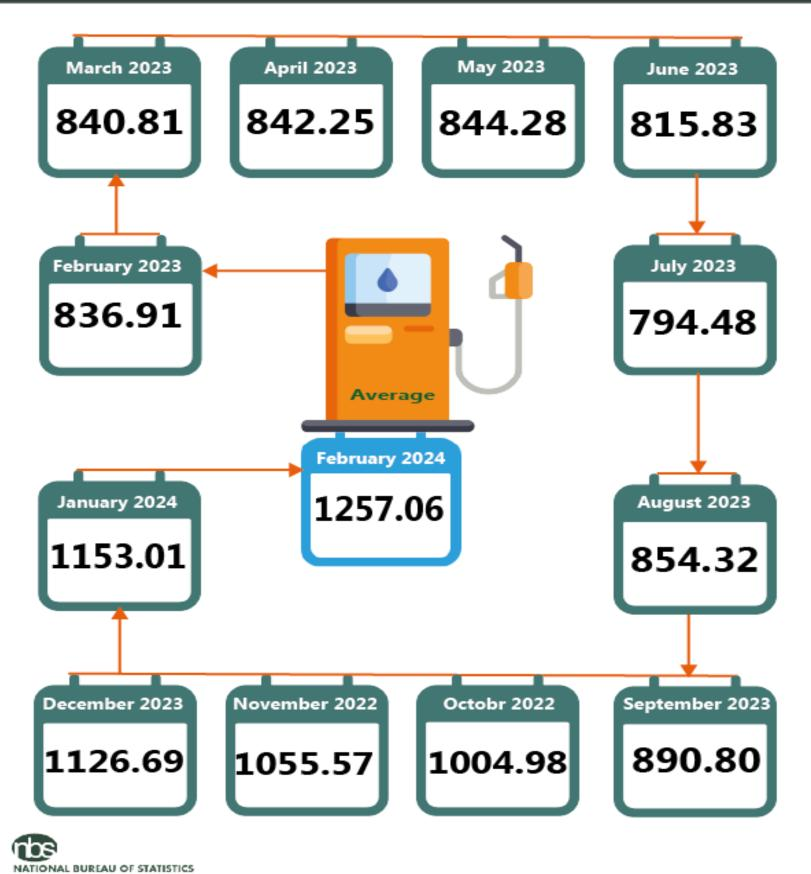
Average Diesel Prices Across Zones





## AUTOMOTIVE GAS OIL (DIESEL) PRICE WATCH - FEBRUARY 2024

12 Months Average Prices



7

### APPENDIX

|               | Average Feb 23 | Average Jan 23 | Average Feb 24 | ΥοΥ   | MoM   |
|---------------|----------------|----------------|----------------|-------|-------|
| NORTH CENTRAL | 850.65         | 1205.11        | 1263.79        | 48.84 | 5.21  |
| Abuja         | 885.00         | 1226.70        | 1275.00        | 44.07 | 3.94  |
| Benue         | 870.00         | 1183.89        | 1230.00        | 41.38 | 3.89  |
| Коді          | 843.33         | 1300.00        | 1280.56        | 51.84 | -1.50 |
| Kwara         | 826.25         | 1134.71        | 1444.00        | 74.77 | 27.26 |
| Nassarawa     | 810.00         | 1146.00        | 1275.00        | 57.41 | 11.26 |
| Niger         | 850.00         | 1217.79        | 1180.00        | 38.82 | -3.10 |
| Plateau       | 870.00         | 1226.69        | 1162.00        | 33.56 | -5.27 |
| NORTH EAST    | 848.53         | 1074.03        | 1229.31        | 44.88 | 14.46 |
| Adamawa       | 873.33         | 1100.00        | 1037.50        | 18.80 | -5.68 |
| Bauchi        | 904.33         | 1050.00        | 1250.00        | 38.22 | 19.05 |
| Borno         | 837.50         | 927.27         | 1200.00        | 43.28 | 29.41 |
| Gombe         | 811.00         | 1200.00        | 1500.00        | 84.96 | 25.00 |
| Taraba        | 810.00         | 988.33         | 1133.33        | 39.92 | 14.67 |
| Yobe          | 855.00         | 1178.57        | 1255.00        | 46.78 | 6.48  |
| NORTH WEST    | 820.62         | 1148.87        | 1255.92        | 53.05 | 9.32  |
| Jigawa        | 847.27         | 1193.64        | 1316.67        | 55.40 | 10.31 |
| Kaduna        | 802.86         | 1100.00        | 1230.00        | 53.20 | 11.82 |
| Kano          | 869.43         | 940.89         | 1111.43        | 27.83 | 18.13 |
| Katsina       | 778.75         | 1066.67        | 1125.00        | 44.46 | 5.47  |
| Kebbi         | 821.43         | 1433.33        | 1400.00        | 70.43 | -2.33 |
| Sokoto        | 818.57         | 1125.00        | 1383.33        | 68.99 | 22.96 |
| Zamfara       | 806.00         | 1182.60        | 1225.00        | 51.99 | 3.59  |
| SOUTH EAST    | 840.48         | 1178.06        | 1290.92        | 53.59 | 9.58  |
| Abia          | 808.77         | 1171.09        | 1320.94        | 63.33 | 12.80 |
| Anambra       | 834.17         | 1186.67        | 1282.98        | 53.80 | 8.12  |
| Ebonyi        | 862.00         | 1158.33        | 1265.70        | 46.83 | 9.27  |
| Enugu         | 862.83         | 1194.44        | 1287.73        | 49.25 | 7.81  |
| Imo           | 834.62         | 1179.76        | 1297.27        | 55.43 | 9.96  |
| SOUTH SOUTH   | 814.63         | 1123.60        | 1343.09        | 64.87 | 19.53 |
| Akwa Ibom     | 862.50         | 1123.00        | 1525.00        | 76.81 | 35.80 |
| Bayelsa       | 767.14         | 1154.00        | 1225.20        | 59.71 | 6.17  |
| Cross River   | 818.89         | 1154.29        | 1433.33        | 75.03 | 24.17 |
| Delta         | 838.57         | 1091.43        | 1241.67        | 48.07 | 13.77 |
| Edo           | 789.43         | 1210.00        | 1383.33        | 75.23 | 14.33 |
| Rivers        | 811.25         | 1008.89        | 1250.00        | 54.08 | 23.90 |
| SOUTH WEST    | 847.60         | 1184.54        | 1164.05        | 37.34 | -1.73 |
| Ekiti         | 846.15         | 1204.08        | 1175.00        | 38.86 | -2.41 |
| Lagos         | 840.67         | 1199.79        | 1161.67        | 38.18 | -3.18 |
| Ogun          | 844.29         | 1182.31        | 1157.14        | 37.06 | -2.13 |
| Ondo          | 868.33         | 1172.51        | 1173.08        | 35.10 | 0.05  |
| Osun          | 848.64         | 1174.94        | 1164.29        | 37.19 | -0.91 |
| Оуо           | 837.50         | 1173.62        | 1153.13        | 37.69 | -1.75 |
| NATIONAL      | 836.91         | 1153.01        | 1257.06        | 50.20 | 9.02  |

### CONTACT



#### National Bureau of Statistics

Head Office

Plot 762 Independence Avenue, Central Business District, Garki Abuja. Mr. Wakili I.N.D. Information Desk

Head, Communication & Public Relations Department (C&PRD) Phone: +2348059170806 idwakili@nigerianstat.gov.ng Moses Mathew Statistical Information Officer

Phone: +2347069071157 matmoses@nigerianstat.gov.ng Dr A. A. Ayo Head Prices Division

Phone: +2348036082904 anthonyayo@nigerianstat.gov.ng



f

NBSNigeria



Nbs\_nigeria

