

Report Date: January 2017

Data Source: National Bureau of Statistics / National Pension Commission



# RE-Contents ENT

### **Executive Summary**

## Retirement Savings Account (RSA) Membership Distribution for Fourth Quarter, 2016

Federal Working Population	2
State Working Population	3
Private Firms' Working Population	4
Total Registered Working Population	5
Federal, State and Private Firms' Working Population Compared	6
Registered and Total Working Population by Gender Compared	7
Registered and Nigeria's Overall Working Population Compared	8
Methodology and Advice to Users of Our Reports	9
Acknowledgment and Contact	10

### **Executive Summary**

The retirement savings account (RSA) membership distribution data for Q4 2016 reflected that 7,348,028 workers are registered under the pension scheme out of a total working population of 69,470,091 as at Q4 2016. This represents 10.8% of the total working population. This is not surprising given the largely informal structure of the Nigerian labor force with about 50% of the current workforce engaged in subsistence agriculture and informal trading. Micro businesses for example account for over 90% of total Micro, Small and Medium Scale Enterprises in Nigeria.

Further disaggregation of RSA membership reveal that of a total male working population of 36,363,042 only 14.37% or 5,226,897 male workers are registered under the scheme. Similarly, only 2,121,131 or 6.41% out of a total female working population of 33,107,859 are registered under the scheme. Accordingly, out of the 7,348,028 RSA members, 71.13% were men and only 28.87% were women. This can be compared with the gender split of the working population which has 52.3% men and 47.7% women.

As should be expected, RSA membership is dominated by the Private sector. The federal level, had 1,866,850 registered RSA members under the national pension scheme as at Q4 2016 of which 1,363,266 (or 73.0%) were male and 503,584 (or 27%) are female. This may indicate that there are a lot more male employees in the Federal public service than female.

At the State (including local government) level, 1,508,471 State public workers are registered under the national pension scheme with 849,493 (or 56.3% male and 658,978 (or 43.7%) female. This may indicate that the Federal Public Service is larger than that of all 36 States combined and similar to the Federal service, mendominate with respect to number of employees.

Private firms had 3,972,707 registered RSA members under the pension scheme as of Q4 2016 of which 3,014,138 o or 75.9% were male and 958,569 or 24.1% female.

Among the three classes of workers registered under the scheme, private firms' working population dominated the membership distribution and closely followed by the federal and state working population.

The highest number of registered working population came from the age bracket of 30-39yrs and closely followed by the working population within the age bracket of 40-49yrs and 50-59yrs. This is expected considering ages 25-44 account for about 55% of the total working population

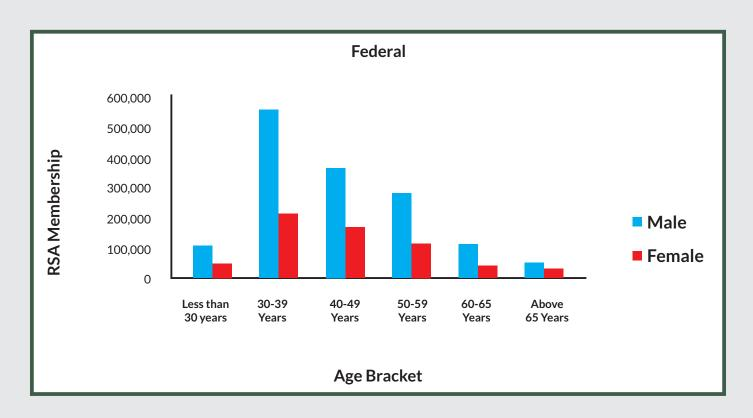
However, the least number of registered working population came from above 65yrs and 60-65yrs age bracket.

### **Federal**



	Federal	
Age Bracket	Male	Female
Less than 30 yrs	84,408	31,789
30 - 39 yrs	536,798	193,246
40 - 49 yrs	344,819	148,997
50 - 59 yrs	267,019	96,993
60 - 65 yrs	93,029	24,245
Above 65 yrs	37,193	8,314
TOTAL	1,363,266	503,584
Grand Total	1,866,850	

1,866,850 federal working population are registered under the national pension scheme as at **Q4 2016**. **1,363,266 or 73% are male while 503,584 are female**.

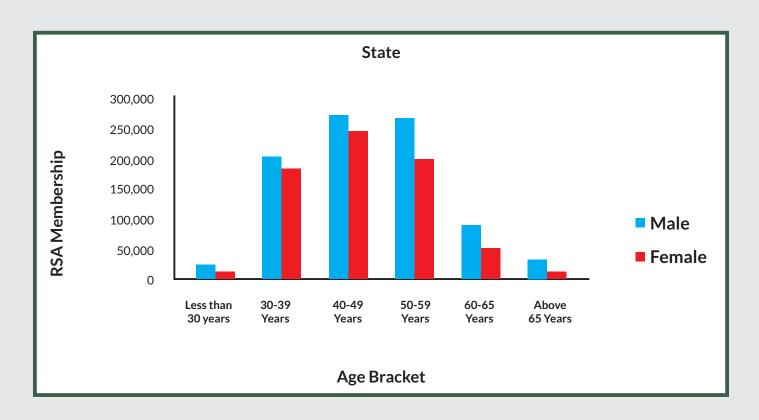


### **State**



	State	
Age Bracket	Male	Female
Less than 30 yrs	21,581	17,206
30 - 39 yrs	202,620	173,362
40 - 49 yrs	267,893	231,839
50 - 59 yrs	256,109	191,045
60 - 65 yrs	74,679	37,931
Above 65 yrs	26,611	7,595
TOTAL	849,493	658,978
Grand Total	1,508,471	

1,508,471 state working population are registered under the national pension scheme as at **Q4 2016**. **849,493** or 56% are male while 658,978 are female.

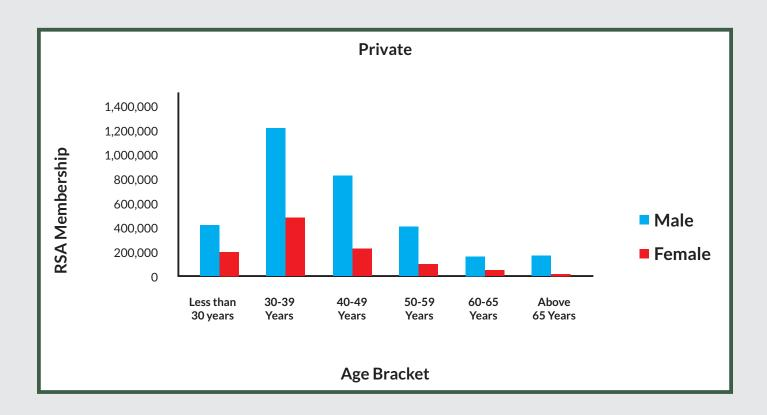


## **Private**



	Private	
Age Bracket	Male	Female
Less than 30 yrs	378,766	179,584
30 - 39 yrs	1,271,471	476,250
40 - 49 yrs	803,341	213,510
50 - 59 yrs	405,809	72,412
60 - 65 yrs	99,876	11,427
Above 65 yrs	54,875	5,386
TOTAL	3,014,138	958,569
Grand Total	3,972,707	

3,972,707 private firms' working population are registered under the national pension scheme as at **Q4 2016**. **3,014,138** or **76%** are male while **958,569** are female.



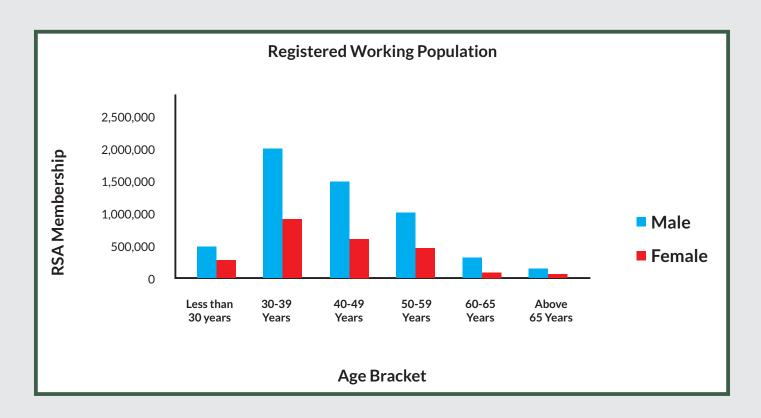
### **Registered Working Population**



### **Registered Working Population**

Age Bracket	Male	Female
Less than 30 yrs	484,755	228,579
30 - 39 yrs	2,010,889	842,858
40 - 49 yrs	1,416,053	594,346
50 - 59 yrs	928,937	360,450
60 - 65 yrs	267,584	73,603
Above 65 yrs	118,679	21,295
TOTAL	5,226,897	2,121,131
Grand Total	7,348,028	

7,348,028 working population are registered under the national pension scheme as at **Q4 2016**. **5,226,897 or 71%** are male while 2,121,131 are female.



# Federal, State and Private Firms Working Population Compared



#### Federal, State and Private Firms Working Population Compared

	Male	Female
Federal	1,363,266	503,584
State	849,493	658,978
Private	3,014,138	958,569

**Private firms' working population dominated the membership distribution** and closely followed by the federal and state working population.



# Registered and Total Working Population by Gender Compared



### Registered and Total Working Population by Gender Compared

	Male	Female
Total Working Population	36,363,042	33,107,859
Registered Working Population	5,226,897	2,121,131

5,226,897 or 14.37% of the total male working population are registered under the pension scheme while 2,121,131 or 6.41% of total female working population are registered under the scheme.

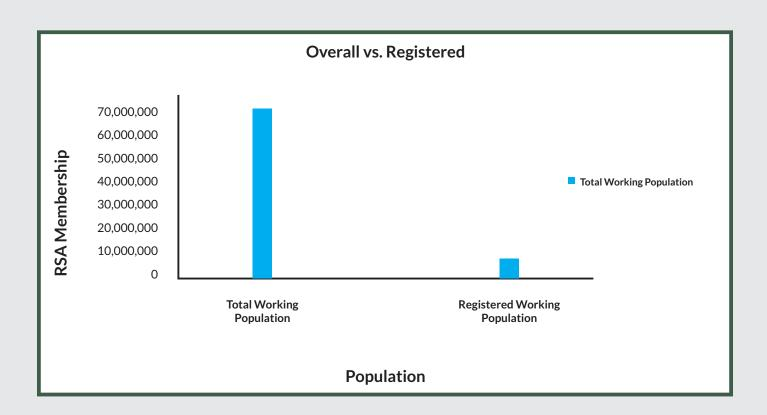


# Registered and Overall Working Population Compared



Registered and Overall Working Population Compared		
	Total Working Population	Registered Working Pop.
Overall vs. Registered	69,470,901	7,348,028

**7,348,028 or 10.58% of the total working population are registered** under the national pension scheme.



## Methodology and Advice to Users of Our Reports

#### Methodology

Data is supplied administratively by National Pension Commission and verified and validated by the National Bureau of Statistics, Nigeria.

#### **ADVICE TO USERS OF THIS REPORT**

You are given the limited right to print this report and to distribute it by any means. You can print out pages and share/use them in your private discussion groups as long as you acknowledge NBS and you do not alter the report in any way. NBS is not responsible for any errors, omissions or representations on any of the pages in this report. Our report, opinions and analysis are based on best practice methodology and sources believed to be reliable and are written in good faith, but no representation or warranty, expressed or implied, is made as to their accuracy or completeness. The information in this report is updated from time to time. We encourage everyone to use the information in the report as a resource only to further their own research on all featured entities. This material is based upon information that we consider reliable, credible and factual but we do not represent that it is accurate or complete, as such. Any information, opinions, advice or offers posted by any person or entity logged in to the NBS's website associated sites is to be construed as public conversation only. In delivering this report, the NBS works with and through organisations with distinct service competencies in data presentation. NBS takes extra steps to ensure that information provided by it are accurate, fact checked and validated for compliance with internationally acceptable standards and practices. While this report is checked for accuracy, we are not liable for any incorrect information included. We are always happy to receive your comments on how we can improve on this report. Should you be interested in contacting us for further discussions on how such reports can be made more meaningful to you or your organization? Kindly contact feedback@nigerianstat.gov.ng

## Acknowledgements/Contacts 1000

### Acknowledgements

We acknowledge the contributions of our strategic partner National Pension Commission and our technical partner, Proshare in the design, concept and production of this publication.





#### **Contact Us**

@nigerianstat

**NBSNigeria** 

www.nigerianstat.gov.ng

- Head Office Address
  - Plot 762,IndependenceAvenue,Central Business District, FCT, Abuja Nigeria.
- +234 803 386 5388
- feedback@nigerianstat.gov.ng